# Multilateral Organisation Performance Assessment Network

Organisational Effectiveness Assessment

UNAIDS

Volume II - Appendices December 2012



# **Appendices**

Appendix I Methodology	1
Appendix II MOPAN Common Approach Survey for UNAIDS 2012	17
Appendix III Respondent Profile	32
Appendix IV Base Size and Rate of "Don't Know" Responses	36
Appendix V KPI and MI Data by Quadrant	46
Appendix VI Document Review Ratings, Criteria and Evidence by KPI and MI	55
Appendix VII UNAIDS – HQ Interviewees (No CO Interviews Carried Out)	142

# Appendix I Methodology

#### 1.1 Introduction

This document describes the MOPAN Common Approach methodology for the 2012 assessment, those who participated in the study, and the data collection and analysis process for this year.

#### **Background**

The Multilateral Organisation Performance Assessment Network (MOPAN) is a network of 16 donor countries<sup>1</sup> with a common interest in assessing the organisational effectiveness of the multilateral organisations they fund.

The MOPAN Common Approach methodology was developed to address the recognised need for a common comprehensive system to assess multilateral organisations. Its aim is to respond to the information needs of donors by producing information that would not be available otherwise about how an organisation is doing in areas that donors consider important.

The Common Approach aims to reduce the need for other assessment approaches by bilateral donors. It was derived from existing bilateral assessment tools and complements and draws on other assessment processes for development organisations – such as the bi-annual Survey on Monitoring the Paris Declaration on Aid Effectiveness and annual reports of the Common Performance Assessment System (COMPAS) published by the multilateral development banks.

#### **Purpose**

MOPAN assessments are intended to:

- Generate relevant, credible and robust information MOPAN members can use to meet their domestic accountability requirements and fulfil their responsibilities and obligations as bilateral donors.
- Provide an evidence base for MOPAN members, multilateral organisations and direct partners to discuss organisational effectiveness and, in doing so, build better understanding and improve organisational effectiveness and learning over time.
- Support dialogue between MOPAN members, multilateral organisations and their partners, with a specific focus on improving organisational effectiveness over time, both at country and headquarters level.

The MOPAN Common Approach does not compare multilateral organisations to one another as their mandates and structures vary too much in nature and scope. MOPAN assessments are repeated at intervals and therefore can help determine whether a multilateral organisation's performance is perceived to have changed over time in the areas examined by the MOPAN Common Approach. It is important to note, however, that as MOPAN continues to improve the methodology for the Common Approach from year to year, comparisons of this year's results with those of previous years should be handled cautiously.

#### **Evolution**

The MOPAN Common Approach methodology evolves in response to what is learned from year to year, and to accommodate multilateral organisations with different mandates.

<sup>&</sup>lt;sup>1</sup> MOPAN members in 2012: Australia, Austria, Belgium, Canada, Denmark, Finland, France, Germany, Ireland, the Netherlands, Norway, Republic of Korea, Spain, Sweden, Switzerland, and the United Kingdom.

The MOPAN methodology was initially designed to assess the organisational effectiveness of multilateral organisations, which MOPAN defines as the extent to which a multilateral organisation is organised to contribute to development results in the countries where it operates. Given this focus, MOPAN assessments emphasised the organisational practices, systems, and behaviours that MOPAN believes are important for multilateral organisations in managing for development results.

In 2011, MOPAN began exploring options for expanding its assessment framework to include a review of the results achieved by multilateral organisations, including collaboration with the OECD DAC Evaluation Network. In 2012, MOPAN tested an approach to assessing the key results of multilateral organisations.

# 2. MOPAN Common Approach Design

#### 2.1 Evolution of MOPAN Assessment Framework

MOPAN continues to refine its assessment framework. In 2009, the MOPAN Common Approach replaced the Annual MOPAN Survey, which had been conducted since 2003.

The MOPAN Common Approach is broader and deeper than the previous surveys and includes the following components:

- Expanded survey The MOPAN survey now brings in the views of direct partners or clients of multilateral organisations and those of donors, that is, MOPAN members at both headquarters and country level.
- Document review Since 2010, survey data are complemented by a review of documents prepared by the multilateral organisations being assessed and other sources.
- Interviews In 2012, MOPAN will complement survey data and document review with consultations and interviews at the headquarters of multilateral organisations assessed.

In 2012 MOPAN tested a new component to assess the results of multilateral organisations.<sup>2</sup>

#### 2.2 Performance Areas and Indicators

The MOPAN Common Approach examines organisational systems, practices, and behaviours that MOPAN believes are important for aid effectiveness and that are likely to contribute to results at the country level. The Common Approach framework groups these organisational capacities in four areas of performance:

- Strategic management: developing and following strategies that reflect good practices in managing for development results;
- Operational management: managing operations in a way that is performance-oriented, thus ensuring organisational accountability for resources and results;
- Relationship management: engaging in relationships with direct partners/clients and other
  donors at the country level in ways that contribute to aid effectiveness and that are
  aligned with the principles of the Paris Declaration; and
- Knowledge management: developing feedback and reporting mechanisms and learning strategies that facilitate the sharing of knowledge and performance information.

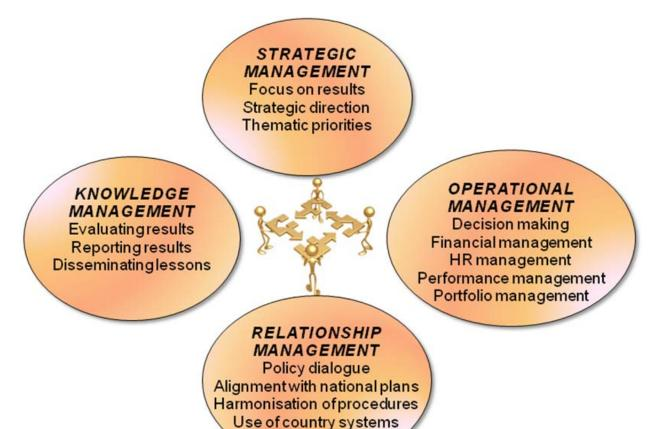
While these definitions and performance areas are broadly applicable to a range of types of multilateral organisations (including those involved in humanitarian and normative work), the dimensions explored in the MOPAN Common Approach are adjusted as necessary to reflect the mandates of each organisation assessed.

2 December 2012

\_

<sup>&</sup>lt;sup>2</sup> This component was tested in 2012 with the African Development Bank, UNICEF, UNDP, and the World Bank.

#### Dimensions of organisational effectiveness in the MOPAN Common Approach



#### **Key Performance Indicators and Micro-Indicators**

Within each performance area, organisational effectiveness is described using several key performance indicators (KPIs) that are then measured in a series of micro-indicators (MIs).

The 2012 assessment draws on indicators that MOPAN has developed since 2007 (see sidebar) and tailors them, as required, for each of the organisations being assessed.

#### **Evolution of MOPAN Indicators**

**2007**: In an initial mapping exercise of existing bilateral donor assessment tools, MOPAN identified 250 indicators, many of which were overlapping.

**2008**: MOPAN reduced these to 35 key performance indicators (KPI) and 120 micro-indicators (MI)

**2009 – 2011**: MOPAN assessments included between 18 and 21 key performance indicators and between 60 and 75 microindicators, depending on the nature of the organisation and its mandate.

# 2.3 Multilateral Organisation Selection

Each year MOPAN selects multilateral organisations for assessment on the basis of the following criteria:

- Perceived importance and interest to all MOPAN members
- Medium-term strategic planning (or equivalent) and replenishment cycles with a view to assessing organisations prior to the planning process or the start of the replenishment negotiation process
- A mix of international financial institutions (IFI); UN funds, programmes, and specialised agencies; and humanitarian organisations.

On the basis of these criteria MOPAN aims to assess multilateral organisations on a 3-5 year cycle.

In 2012, MOPAN assessed six organisations: the African Development Bank (AfDB), the *GAVI* Alliance (formerly the Global Alliance for Vaccines and Immunisation), the Joint United Nations Programme on HIV/AIDS (UNAIDS), the United Nations Development Programme (UNDP), the United Nations Children's Fund (UNICEF), and the World Bank. Four of these organisations were assessed by MOPAN in 2009 (AfDB, UNDP, UNICEF, and the World Bank).

# 2.4 Country Selection

Each year countries are selected for the MOPAN assessment based on the following criteria:

- multilateral organisation presence in-country
- · presence and availability of MOPAN members
- · no recent inclusion in the survey
- · the need for geographical spread
- a mix of low income and middle income countries (middle income countries being subdivided into lower middle and upper middle).

The assessment in 2012 was conducted in Cambodia, Democratic Republic of Congo, Ghana, Honduras, Philippines, Morocco, Niger, Nigeria, and Zimbabwe.

#### 3. Survey

#### 3.1 Overview

The MOPAN Common Approach gathers stakeholder perception data through a survey of MOPAN members (at headquarters and in-country) and other key stakeholders of the multilateral organisations under review, including direct partners or clients, peer organisations, and host or recipient government representatives. The number and type of respondent groups may vary for each organisation and additional respondent types may be included.

The main instrument for conducting the survey is an online survey. Respondents are able to complete the web-based survey in English, French, or Spanish.<sup>3</sup> When it is not possible for respondents to complete the online survey, off-line methods are used. Respondents may fill out a paper-based survey, complete an electronic version of the survey in Microsoft Word that is sent by email, or participate in a structured interview either in person or by telephone.

In order to ensure confidentiality, consultants (independent of MOPAN) manage the survey process and carry out the interviews.

<sup>&</sup>lt;sup>3</sup> A paper version of the questionnaire is translated into local languages, as required.

# **Respondent Types**

To gather diverse perspectives on the multilateral organisations being assessed, MOPAN generally seeks the perceptions of the following primary respondent groups:

- **Donor Headquarters Oversight (HQ):** Professional staff, working for a MOPAN donor government, who share responsibility for overseeing / observing a multilateral organisation at the institutional level. These respondents may be based at the permanent mission of the multilateral organisation or in the donor capital.
- **Donor Country Office Oversight (CO):** Individuals who work for a MOPAN donor government and are in a position that shares responsibility for overseeing/observing a multilateral organisation at the country level.
- **Direct Partner/Client (DP):**4 Typically, individuals who work for a national partner organisation (government or civil society) in a developing country. Respondents are usually professional staff from organisations that receive some sort of direct transfer from the multilateral organisation or that have direct interaction with it at country level (this could take the form of financial assistance, technical assistance, policy advice, equipment, supplies, etc.). The definition of "direct partner" varies according to the context of each organisation assessed. In some cases, direct partners include staff members from international agencies that are implementing projects in conjunction with the multilateral organisation being reviewed.

For some organisations, other respondent categories are also used, such as peer organisations, co-sponsoring agencies, or recipient/host governments.

# 3.2 Sampling and Response Rates

#### Sampling

The Common Approach uses a purposive sampling method called 'expert sampling' in which potential respondents are identified by either MOPAN members or the multilateral organisations as having the basis for an expert opinion on the organisation being assessed.

The identification process, which involves all MOPAN members in collaboration with the multilateral organisations assessed, results in a list of the population (all potential respondents) for each of the multilateral organisations.

Individuals are invited to complete the survey for each organisation for which they have functional responsibility and sufficient knowledge.<sup>5</sup> This is confirmed through a screening question that asks respondents to indicate their level of familiarity with the multilateral organisation being assessed, using a scale from 1 (not at all familiar) to 5 (very familiar). Respondents can continue the survey only if they indicate they are familiar with the multilateral organisation (i.e., a rating of 2, 3, 4, or 5).

The sample size is taken into account when deciding how to present survey data at the country level. If a threshold of respondents is not met, data summaries exclude the respondent group.

#### Response rate

MOPAN aims to achieve a 70 per cent response rate from donors at headquarters and a 50 per cent response rate from all other target groups, which is considered acceptable for a survey of

December 2012 5

\_

<sup>&</sup>lt;sup>4</sup> In the context of IFIs, these are referred to as "clients" and some organisations refer simply to "partners."

<sup>&</sup>lt;sup>5</sup> Each individual respondent is provided with a unique link that reflects the respondent type and the multilateral organisation(s) they have been assigned to. Some individuals, particularly MOPAN members, may complete surveys on more than one organisation.

respondents who need to have detailed knowledge about the organisation in order to participate.

During the survey period, response rates are monitored regularly. Respondents who do not access the survey or who do not complete it receive reminders from a range of sources:

- Email reminders from the survey consultant
- MOPAN country office and headquarter respondents will receive reminders from their MOPAN Focal Point
- Direct partners will receive reminders from the local survey consultant.

Responses provided through all off-line methods (including paper-based surveys, surveys in MS Word provided by email, and surveys completed through structured interviews) are entered into the online instrument using a separate link to the survey instrument. Data for online and off-line responses are merged only after quality control measures such as confirming correct type of stakeholder, country, etc are performed.

# 3.3 Survey Instrument

# **Survey Customisation**

The survey instrument draws on the existing set of indicators and is customised for each multilateral organisation assessed, to reflect both the type of organisation and the types of respondents. This is done in consultation with the multilateral organisations being assessed and other individuals (MOPAN members and external resources) who are familiar with these organisations.

A core set of questions is developed for all respondents and additional questions are designed for specific respondent groups (reflecting their functional responsibility or relationship with the organisations). For example, questions relating to corporate issues, such as reporting to the Executive Board, are asked only of donors at headquarters. Questions on country-specific issues, such as the use of country systems, are asked only of donors in-country and clients/direct partners of multilateral organisations. Some questions are adjusted to reflect the nature of the multilateral organisation (e.g., cross-cutting thematic priorities).

#### **Survey Instrument**

At the beginning of the survey, respondents are invited to assess the organisational effectiveness of the multilateral organisation and are also asked two open-ended questions on their views of the organisation's overall strengths and areas for improvement. In addition, respondents are invited to provide comments on each of the four dimensions of effectiveness.

The main part of the survey consists of a series of closed-ended questions on the micro-indicators for each key performance indicator (KPI). Respondents are presented with a statement describing an organisational practice, system, or behaviour and asked to rate the organisation's performance on a scale of 'very weak' to 'very strong' as shown below. There is also a 'don't know' option.

Score	Rating	Definition
1	Very Weak	The multilateral organisation does not have this system in place and this is a source of concern
2	Weak	The multilateral organisation has this system but there are important deficiencies.
3	Inadequate	The multilateral organisation's system in this area has deficiencies that make it less than acceptable.

Score	Rating	Definition
4	Adequate	The multilateral organisation's system is acceptable in this area.
5	Strong	The multilateral organisation's system is more than acceptable, yet without being "best practice" in this area.
6	Very Strong	The multilateral organisation's system is "best practice" in this area.

# 3.4 Survey Data Analysis

SPSS and Stata statistical software are used to analyse survey responses.

#### First level data analysis

First level survey data analysis includes calculations of mean scores, medians, standard deviations, frequencies (including analysis of 'don't know' and missing responses), as well as content analysis of open-ended questions.

<u>Frequency Calculation</u>: Frequencies are calculated on both a weighted and un-weighted basis (see below for further explanation of our approach to weighting). Frequencies are calculated based on answers to survey questions corresponding to micro-indicators. In both sets of calculations, 'don't know' responses and missing responses are calculated as a part of the overall total frequencies. In addition to raw frequencies, all frequencies are translated into percentages for ease of interpretation.

<u>Mean Score Calculation</u>: Scores are calculated based on answers to survey questions corresponding to micro-indicators. Mean scores are calculated on a weighted basis only, based on the number of valid responses to each question. Valid responses exclude 'don't know' responses and missing data (i.e., where respondents decide not to answer, or do not conform to required criteria such as location of work).

Mean scores are calculated for each survey question (micro-indicator) and then for each key performance indicator (KPI) by aggregating the scores for the micro-indicators (MI) within that KPI. Equal weight is applied to each MI. For example, a KPI consisting of three micro-indicators that individually score 2, 3, and 4 will have a KPI mean of 3. In cases where multiple survey questions are needed to develop a concept, micro-indicators are composed of multiple sub-indicators. In such cases, the mean score of the sub-indicators is used to calculate the score for that particular MI.

A weighting scheme is applied to ensure that no single respondent group or country is underrepresented in the analysis. The weighting is intended to correct for discrepancies/variation in:

- The number of individuals in each respondent group <sup>6</sup>
- The number of countries where the survey took place
- The numbers of donors in-country, direct partners, and other respondent groups within each country where the survey took place.<sup>7</sup>

December 2012 7

<sup>&</sup>lt;sup>6</sup> To account for the different numbers of respondents in each respondent group, individual weights are applied to each group.

<sup>&</sup>lt;sup>7</sup> Weights for these groups are determined by the total number of respondents from each group who answer in their country, relative to the total number answering in other countries. Thus, a respondent in a country with a lower number of respondents carries a higher individual weight than the equivalent respondent from a country with a higher number of respondents.

A weight is calculated for each multilateral organisation using the following equation:

$$W = \frac{P}{RCG}$$

Where:

W = weight factor for a given respondent group set for the multilateral organisation

P = total number of respondents for the multilateral organisation

R = number of respondent groups in the survey sample for the multilateral organisation

C = number of countries in the survey sample (per respondent group)

G = number of respondents in a particular country/respondent group set for the multilateral organisation

Weighted figures are carefully reviewed and analysed before inclusion in the multilateral organisation reports.

#### **Converting Individual Scores to Group Ratings**

A mean score is calculated for each respondent group (e.g., donors at HQ). Since mean scores are not necessarily whole numbers (from 1 to 6) MOPAN assigns numerical ranges and descriptive ratings for each range (from very weak to very strong) as shown below.

Range of the mean scores	Rating	
1 to 1.49	Very Weak	
1.50 to 2.49	Weak	
2.50 to 3.49	Inadequate	
3.50 to 4.49	Adequate	
4.50 to 5.49	Strong	
5.50 to 6.00	Very Strong	

The ranges are presented to two decimal places, which is simply the result of a mathematical transformation and should not be interpreted as representing a high degree of precision. The ratings applied to the various KPIs should be viewed as indicative judgments rather than precise measurements.

#### Second level analysis

Second level analysis examines differences in the responses among categories of respondents and other variables, as relevant for each organisation. Appropriate methods of statistical analysis are applied, including analysis of variance (ANOVA) for differences among multiple groups, t-tests for comparisons of differences between pairs of groups, and non-parametric methods where numbers of respondents required such an approach (e.g. to address assumptions of non-normality where they exist). The normal convention for statistical significance is adopted (p≤.05) and these are reported where significant differences are found.

Given the small size of the samples, particularly for some respondent groups, the comparisons across respondent groups are provided as indicative information that can be used as a basis for discussion.

#### 4. Document Review

#### 4.1 Overview

Through an examination of publicly available documents,<sup>8</sup> the MOPAN document review explores evidence that multilateral organisations have the systems that MOPAN considers to be important factors in an organisation's effectiveness.

The document review considers three types of documents:

- Multilateral organisation documents relevant to the assessment of the MOPAN microindicators. The organisations help to identify these documents.
- Organisational reviews or assessments (external or internal) about the organisation's
  performance on the dimensions of the MOPAN framework (strategic management,
  operational management, relationship management, and knowledge management).
  These studies are either found on the organisation's web site or are provided by the
  organisation.
- External assessments such as the Survey on Monitoring the Paris Declaration (2011), the Common Performance Assessment (COMPAS) report (2010), and previous MOPAN surveys.<sup>9</sup>

# 4.2 Document Sampling

The multilateral organisations selected for review represent a wide variety of organisational structures, processes, and practices – which makes it challenging to create a generic sampling strategy. However, the collection of documents follows a number of overall principles to ensure consistency and focus the sampling process.

All documents, regardless of type or level within the organisation, should be approved by the relevant authority (e.g., organisation-wide documents are usually approved by the multilateral organisation's Executive Management or Board). 10

All documents (including policies, guidelines, strategies, thematic documents and web site information) are selected at least in part based on the requirements noted below.

- Policies or guidelines, at any level within the multilateral organisation, are selected only if they are in force as of the year of assessment.
- Strategies, regardless of level within the multilateral organisation, are selected only if they
  are being implemented within the year of assessment.
- Thematic documents, including strategies, plans and reports, regardless of the level within the multilateral organisation, are selected based on a principle of reviewing a mix of thematic areas.
- Any information presented on the multilateral organisation's web site (i.e., the text from a
  page on this site, not a downloadable document available on the site) is retrieved within
  the year of assessment, and is assumed to be current unless the web page itself states
  otherwise.

December 2012 9

\_

<sup>&</sup>lt;sup>8</sup> Documents are considered to be "publicly available" if they are on the organisation's web site or if the organisation is able to provide them upon request for the purpose of assessing the micro-indicators.

<sup>&</sup>lt;sup>9</sup> If data from these sources are not available for the multilateral organisations participating in this year's survey, either an alternate approach is developed or the micro-indicators are not assessed.

<sup>&</sup>lt;sup>10</sup> This is intended to ensure that documents reviewed are final documents (rather than drafts) and that they are providing guidance for organisational behaviour.

- All documents (except for policies, guidelines and strategies) should be published within the following timelines:
  - Project/programme level documents: the current or previous year
  - Country, regional, or organisation-wide documents: the past three years inclusive of the year of assessment
- When specific MIs require a sample of sector strategies, country strategies, or project level documentation, a specific sampling approach is developed and tailored for each multilateral organisation.

#### **4.3 Document Collection**

The collection of documents follows the general steps outlined below, although it is not a linear process:

- Initial document research on the web site of the multilateral organisation
- Collection of COMPAS and Paris Declaration Survey Data
- Consultation with the multilateral organisation, who review and refine the initial data set (through the MOPAN Institutional Lead)
- · Finalisation of document list.

Once the document list is finalised and the document review has commenced, further documentation needed to fill any gaps in information for certain indicators is requested from the multilateral organisation. If the documents obtained from the third request do not contain the information needed, the consultant team makes the assessment based on the information available.

#### Other external assessments

As noted above, the document review includes a review of other external assessments.

#### Common Performance Assessment System (COMPAS) report, 2009 and 2010

COMPAS provides a framework through which the multilateral development banks (MDBs) can track their capacities to manage for development results (MfDR). The annual COMPAS report provides data in four categories (Country Strategies, Managing for Development Results through the Project Cycle, Corporate Results Reporting, Private Sector Development and Operations) that are relevant to the MDBs' implementation of the MfDR agenda. The data are gathered by internal management units in the MDBs, generally those that are supporting the implementation of MfDR. For the IFIs, MOPAN focuses primarily on the following indicators from the COMPAS report: B. Managing for Development Results through the Project Cycle

- · Implementation performance
  - B. 8. Number and percentage of projects that were unsatisfactory in FY08 and that became satisfactory in FY09.
- Project completion reporting and evaluation
  - B. 11. Number of projects independently reviewed ex post during FY09, as a percentage of the average number of projects completed annually during the last 5 years.

#### Survey on Monitoring the Paris Declaration, 2008 and 2011

The two most recent monitoring surveys (2008 and 2011), managed by the OECD, highlight areas in which countries and organisations may be falling short in reaching the targets established by the Paris Declaration. Since a number of the MOPAN indicators are based on the Paris Declaration indicators, the assessment looks at the data provided in Appendix C of

the monitoring survey report, entitled "Donor Data" for the following indicators, when applicable:

- Indicator 3: Aid flows aligned on national procedures
- Indicator 4: Strengthen capacity by co-ordinated support
- Indicator 5 a and b. Use of country public financial systems and use of country procurement systems
- Indicator 6: Strengthen capacity by avoiding parallel implementation structures
- Indicator 7: Aid is more predictable
- Indicator 9: Use of common arrangements or procedures
- Indicator 10a: Joint missions

The OECD survey reports data for the United Nations as a whole, thus MOPAN relies on UN organisations to provide their data as input for these indicators. Other data sources will also be consulted to complement the OECD survey reports.

# 4.4 Document Analysis

The multilateral organisations are assessed on relevant micro-indicators in the Common Approach document review framework. The document review ratings build on the definitions and scale used in the survey, as described in section 3.3 above. The document review ratings range from 1 (Very Weak) to 6 (Very Strong).

For most micro-indicators, five criteria are established which, taken together, are considered to represent the best practice in that topic area. Each criterion is designed as a yes/no alternative and each "yes" answer counts as one point in the rating. Ratings are arrived at by totalling the number of criteria met, taking into account all the evidence in the assessment, and the Assessment Team's judgment.

#### Document review criteria and rating

Number of criteria met	Descriptors	Definitions
No criteria met (or required document(s) do not exist)	Very Weak	The multilateral organisation does not have this system in place and this is a source of concern/ or the multilateral organisation has no document that provides evidence of such a system being in place.
One criterion met	Weak	The multilateral organisation has this system but there are important deficiencies.
Two criteria met	Inadequate	The multilateral organisation's system in this area has deficiencies that make it less than acceptable.
Three criteria met	Adequate	The multilateral organisation's system is acceptable in this area.

<sup>&</sup>lt;sup>11</sup> In general, the assessment draws on the data from the "Average Country Ratio – All Countries", unless it is not available.

December 2012 11

\_

<sup>&</sup>lt;sup>12</sup> Not all MOPAN micro-indicators are identified for document review.

<sup>&</sup>lt;sup>13</sup> For document review, however, the definition of "Very Weak" is expanded to mean that "the multilateral organisation does not have this system in place and this is a source of concern / or the organisation has no document that can provide evidence of such a system being in place."

Number of criteria met	Descriptors	Definitions
Four criteria met	Strong	The multilateral organisation's system is more than acceptable yet without being "best practice" in this area.
All five criteria met	Very Strong	The multilateral organisation's system is "best practice" in this area.

Some micro-indicators, such as those using Paris Declaration Survey data as the primary data source, <sup>14</sup> follow a different rating method. In these cases, ratings are established on a case-by-case basis according to three descriptive criteria – 'inadequate', 'adequate' and 'strong'.

Ratings for key performance indicators (KPIs) are based solely on the ratings for the component micro-indicators in each KPI. Each KPI rating is calculated by taking the arithmetic mean of all micro-indicator ratings in that KPI rounded to the nearest whole number. This number is given the appropriate descriptor. In cases where the micro-indicator ratings for one key performance indicator are highly divergent (i.e., if there are two micro-indicators, and one is rated as "very weak" while the other is rated as "very strong"), this is noted in the narrative of the report.

# **Content Analysis**

Documents are reviewed by content analysis based on the themes of the micro-indicators. Specific criteria for assessing the content of documents have been developed, based on existing standards and guidelines for each of the indicator areas (for example, any UNEG or OECD-DAC guidelines), on MOPAN identification of key aspects to consider, and on the input of subject-matter specialists.

The analysis includes an examination of four broad areas:

- Quality: Documents are assessed in terms of their content, and in particular for the
  presence or absence of particular items or characteristics noted in standards as best
  practice.
- Use: While difficult to assess by document review, some proxy indicators for the use or
  implementation of a document are examined, such as evidence from budget documents
  that a certain policy or priority area is being financed, or evidence from evaluations that
  show implementation of a policy or priority area.
- **Consistency:** Where possible, several documents of the same type are examined (such as country strategies in different countries) to assess the extent to which criteria are met consistently across the organisation.
- **Improvement over time:** In some cases, documents are examined over several years to assess the extent to which progress can be seen over time.

Documents are also used to aid in the understanding of the context in which the multilateral organisations work.

12 December 2012

\_

<sup>&</sup>lt;sup>14</sup> Paris Declaration Survey data will be the primary, but not the only, source for those MIs that are based on Paris Declaration indicators.

#### 5. Interviews

As of 2012, interviews are conducted at the headquarters of multilateral organisations with individuals who are knowledgeable in areas that relate to the MOPAN assessment.

Interviewees are asked to provide knowledge, insight, and contextual information that could assist the MOPAN Assessment Team in analysing document review data, and to identify other relevant documents for the Assessment Team to consider. This helps ensure that the Assessment Team has all the appropriate and necessary documents, enhances the Team's ability to triangulate data from various sources, and assists the Assessment Team in the analysis of the key performance indicators by providing contextual information.

Interviews are conducted with a small number of staff who work in the primary units that relate to areas of the MOPAN assessment (e.g., strategy and planning, human resources, RBM, and evaluation). Interviewees are identified by the multilateral organisation in conjunction with the Assessment Team and MOPAN.

Interviews are semi-structured but flexible, allowing new questions to be brought up during the interview as a result of what the interviewee says. This type of interview does not follow a tightly prescribed questionnaire, but does require prior preparation of the key interview themes. The interview themes and questions are shaped by the MOPAN assessment framework and are tailored for each of the respondents according to his/her functional responsibility. An interview guide is prepared and interviewees are advised of the content areas beforehand.

Interviews are intended to provide several benefits to the MOPAN assessment. First, they provide the multilateral organisation with a better understanding of the types of documented data that are required for the MOPAN assessment so that they can fill in any gaps in the documentation required for the document review. Second, they provide the MOPAN Assessment Team an opportunity to better understand the multilateral organisation's practices and systems.

Data gathered during interviews is used as background information on the various areas being assessed – specifically, to understand the context in which the agency is working, as well as how decisions are made. In the event that survey data presents a picture that is very different from the assessment made in the document review, information from the interviews can help clarify how the multilateral organisation approached a certain issue.

The interviews are conducted after the Assessment Team has conducted a preliminary review of documents and are scheduled primarily during the months of April and May. If the multilateral organisation and MOPAN agree, the interviews are conducted in person during visits to the headquarters of the multilateral organisations. Alternatively, interviews are carried out by telephone or via video-conference.

#### 6. Basis for Judgment

From 2003 to 2009, the basis for judgment in MOPAN assessments was the perceptions of survey respondents. With the introduction of the document review in 2010 and interviews in 2012, judgments now draw on a variety of sources that can be compared and triangulated.

- **Survey**: Survey respondent perceptions are still an important component of the judgments on multilateral organisation performance and now include a broader range of stakeholders.
- **Document Review**: The document review process is guided by specific criteria for assessing the content of documents in relation to the micro-indicators. These criteria draw on existing standards where available (e.g., OECD-DAC, UNEG or other standards) and are adapted to the needs of the MOPAN Common Approach.

• Interviews: The interviews are used to triangulate data with the other two data sources. The MOPAN Assessment Team explores the convergence (or non-convergence) of the data, and when there is no convergence the team relies on expert judgment.

To the extent possible, the assessment standards and criteria are tailored to reflect the nature and operating environment of the multilateral organisations under review.

# **Triangulation**

Triangulation is the process of using multiple data sources, data collection methods, and/or theories to validate research findings. Triangulation helps eliminate bias, and detect errors or anomalies. <sup>15</sup> In the Common Approach, triangulation is done in a number of ways:

- Document review ratings are presented separately from survey results in order to illustrate convergence with or divergence from them.
- Additional assessments of the organisations are reviewed to help to validate or question the findings.
- Interviews are conducted to provide additional data and contextual information.
- The findings are widely vetted within the MOPAN network and revised based on feedback from members.
- The reports are shared with the multilateral organisations and their review constitutes the final stage of the data collection process.

The MOPAN reports gain trustworthiness through the multiple reviews and validation processes that are carried out by members of the network and by the multilateral organisations themselves.

# 7. Reporting

# 7.1 Institutional Reports

Individual institutional reports are produced for the multilateral organisations assessed. Survey results are reported using means and frequencies. At the organisation-wide level, mean scores are predominantly used to report results from micro-indicators.

The results of the document review are presented alongside the survey results and discussed in light of the perception-based scores and interviews, in order to further substantiate and contextualise the overall findings.

#### 7.2 Country Data Summaries

A short summary of the results of the survey is produced for each of the MOs in each of the countries surveyed where sufficient survey data exists. Country data summaries (CDS) include a short analysis of micro-indicators rated by MOPAN members, direct partners and other survey respondents at the country level.

Country Data Summaries are prepared in order to provide feedback to those who participated in the MOPAN assessment and to provide input for a dialogue process. These summaries highlight main strengths and areas for improvement as perceived by survey respondents in each country. The data summaries are based on the perceptions of a range of stakeholders depending on the multilateral organisation assessed (MOPAN donors, clients/direct partners, peer organisations, etc.). They also describe differences in ratings between the different countries in which an organisation was assessed.

14 December 2012

\_

<sup>&</sup>lt;sup>15</sup> Wholey, J.S., Hatry, H.P., Newcomer, K.E. Eds (2010) Handbook of Practical Program Evaluation (Third Edition), San Francisco, California: Jossey-Bass, p. 446-447.

There are, however, some limitations to the MOPAN assessment at the country level. One relates to achieving an adequate response rate from each of the respondent groups and another is the sometimes high level of "don't know" responses on the survey questions, particularly from MOPAN donors. The Assessment Team together with MOPAN takes these limitations into account when deciding what Country Data Summaries to prepare, and which respondent groups to include in the analysis.

Country Data Summaries are not published and are shared only with individuals who attend the country workshop on the MOPAN assessment findings, which takes place in the first quarter of the year following the assessment.

# 8. Strengths and Limitations of the Common Approach

MOPAN continues to improve methodology based on the experience of each year of implementation. The following strengths and limitations should be considered when reading MOPAN reports.

# **Strengths**

- The MOPAN Common Approach is based on the core elements of existing bilateral assessment tools. In the long term, the intent is to replace or reduce the need for other assessment approaches by bilateral donors.
- It seeks perceptual information from different perspectives: MOPAN donors (at headquarters and in-country), direct partners/clients of multilateral organisations, peer organisations, and other relevant stakeholders. This is in line with the commitments made by donors to the Paris Declaration on Aid Effectiveness, the Accra Agenda for Action, and the Busan High Level Forum regarding harmonisation, partner voice, and mutual accountability.
- It complements perceptual data with document review and interviews, thus using multiple sources of data. This should enhance the analysis, provide a basis for discussion of agency effectiveness, and increase the validity of the assessment through triangulation of data.
- The reports undergo a validation process, including multiple reviews by MOPAN members, and review by the multilateral organisation being assessed.
- MOPAN strives for consistency across its survey questions and document review for each of the multilateral organisations, while allowing for customisation to account for differences between types of multilateral organisations.

#### Limitations

#### **MOPAN Framework**

- The countries are selected based on established MOPAN criteria and comprise only a small proportion of each institution's operations, thus limiting broader generalisations.
- The Common Approach indicators were designed for multilateral organisations that have
  operations in the field. For organisations that have limited field presence or that have
  regional structures in addition to headquarters and country operations, there have been
  some modifications made in the data collection method and there will be a need for
  greater nuance in the analysis of the data.

#### **Data sources**

The MOPAN Common Approach asks MOPAN members and the organisations assessed
to select the most appropriate individuals to complete the survey. While MOPAN
sometimes discusses the selection with the organisation being assessed, it has no means
of determining whether the most knowledgeable and qualified individuals are those that
complete the survey.

The document review component works within the confines of an organisation's
disclosure policy. In some cases, low document review ratings may be due to
unavailability of organisational documents that meet the MOPAN criteria (some of which
require a sample of a type of document, such as country plans, or require certain aspects
to be documented explicitly). When information is insufficient to make a rating, this is
noted in the charts.

#### **Data Collection Instruments**

- Three issues potentially affect survey responses. First, the survey instrument is long and a fatigue factor may affect responses and rates of response. Second, respondents may not have the knowledge to respond to all the questions (e.g., survey questions referring to internal operations of the organisation, such as financial accountability and delegation of decision-making, seem difficult for many respondents, who frequently answer 'don't know.') Third, a large number of 'don't know' responses may imply that respondents did not understand certain questions.
- The rating choices provided in the MOPAN survey may not be used consistently by all
  respondents, especially across the many cultures involved in the MOPAN assessment.
  One potential limitation is 'central tendency bias' (i.e., a tendency in respondents to avoid
  extremes on a scale). Cultural differences may also contribute to this bias as respondents
  in some cultures may be unwilling to criticise or too eager to praise.
- Because one of MOPAN's intentions is to merge previously existing assessment tools into one, and to forestall the development of others, the survey instrument remains quite long.

#### **Data Analysis**

- While the document review can serve to evaluate the contents of a document, it cannot
  assess the extent to which the spirit of that document has been implemented within the
  organisation (unless implementation is documented elsewhere).
- Mean scores are used in the MOPAN reports to provide central tendency values of the survey results. The mean has the advantage of being the most commonly understood measure of central tendency, however, there is a disadvantage in using the mean because of its sensitivity to extreme scores (outliers), particularly when population samples are small. The assessment team reviewed the median and standard deviations in analysing the survey results. Volume II, Appendix V provides the standard deviations for each survey question.

# **Basis for Judgment**

- Although MOPAN uses recognised standards and criteria for what constitutes good practice
  for a multilateral organisation, such criteria do not exist for all MOPAN indicators. As a
  result, many of the criteria used in reviewing document content were developed by MOPAN
  in the course of the assessment process. The criteria are a work in progress and should not
  be considered definitive standards.
- The Common Approach assessment produces numerical scores or ratings that appear to have a high degree of precision, yet can only provide general indications of how an organisation is doing and a basis for discussion among MOPAN members, the multilateral organisation, and other stakeholders, including direct partners.

Despite some limitations, the Assessment Team believes that the MOPAN reports generally provide a reasonable picture of systems associated with the organisational effectiveness of multilateral organisations.

# Appendix II MOPAN Common Approach Survey for UNAIDS 2012

Note: This is the survey used to assess UNAIDS in 2012. It contains all of the possible questions, but not all questions were asked of all respondent groups.

# [Introduction]

Welcome to the Survey for the MOPAN Common Approach in 2012 and thank you for agreeing to participate.

In responding to the survey, feel free to base your answers on your perceptions and knowledge of the Joint United Nations Programme on HIV/AIDS (UNAIDS). Your perceptions may be shaped by your experience with and exposure to UNAIDS.

Please be assured that your answers will remain confidential. Any comments you make will not be attributable to you, or be used in a way which might identify you or your organisation as the author of these comments. Findings will be reported in aggregate form only.

The survey should take approximately 45 minutes to complete. Note, however, that it may take longer depending on the answers you give.

Please note: It would be ideal if you would complete the survey in one session; however, if you would like to continue the survey later, you can do this at any point by closing the internet browser that displays the survey (i.e. this window). When you would like to continue, you can return to the point that you left off by clicking on the original link to the survey included in the email you received from us.

If at any point you have questions about this survey, please contact mopan2012@epinion.dk. You can move back and forth in the questionnaire at any point if you would like to change a response or a comment.

Your time spent contributing to the Common Approach is very much appreciated.

Please click the 'Start' button below to begin.

[1 - Samplegroup - single]
Samplegroup - Auto answered
□ 1. HQ □ 2. CO □ 3. DP □ 4. CS
[2 - single]
You have been identified to assess the organisational practices, systems and behaviours of the Joint United Nations Programme on HIV/AIDS (UNAIDS). However, before answering the questionnaire we would like to know how familiar you are with UNAIDS and the way it works. Please use the scale below to indicate your degree of familiarity, where 5 is "Very familiar" and 1 is "Not at all familiar".
<ul><li>□ 1. Not at all familiar</li><li>□ 2.</li><li>□ 3.</li><li>□ 4.</li><li>□ 5. Very familiar</li></ul>
[Condition 2= 1]
You have indicated that you are not at all familiar with this organisation. This means that you will be screened out of the survey. Please hit 'Back' to modify your answer, or hit 'Next' to exit the survey.
[3 - single]
Fake
☐ 1. Fake [Filtered]
[4 - single]
Which of the following best describes how often you, in your professional role, have

December 2012 17

contact with UNAIDS?

■ 4. A few times per year or less

■ 1. Daily

☐ 2. Weekly ☐ 3. Monthly

☐ 5. Never

#### [Condition 4= 5]

You indicated that you never have contact with this organisation. This means that you will be screened out of the survey. Please hit 'Back' to modify your answer, or hit 'Next' to exit the survey.

[5 - single]

Fake

□ 1. Fake [Filtered]

Thank you very much for taking the time to fill out this survey. On the basis of the answers you have provided, we understand that you are not sufficiently familiar with the organisation to respond to further questions. We will therefore not ask you to complete the rest of the survey. The types of questions asked require a certain level of familiarity with UNAIDS. Please contact mopan2012@epinion.dk if you think you have been screened out of the survey by mistake.

# [Overall Performance]

#### Overall Performance

We would like to ask you a few questions about the effectiveness of UNAIDS, its strengths and its areas for improvement. Unless otherwise specified, UNAIDS refers to the Joint United Nations Programme on HIV/AIDS and thus refers to all the Cosponsors and the Secretariat. Only certain questions refer specifically to UNAIDS' Secretariat.

[6 - single]

Thinking about UNAIDS, and the way it operates, what do you consider to be its greatest strength?

Please type your answer into the box below:

■ 1. Note:

[7 - single]

And still thinking about UNAIDS and the way it operates, what do you consider to be the area where it most needs improvement?

Please type your answer into the box below:

■ 1. Note:

[Q7]

[8 - single]

How would you rate the overall organisational effectiveness of UNAIDS?

Please use the scale below, where 6 means "Very effective" and 1 means "Not effective at all".

□ 1. Not effective at all

□ 2.

**3**.

□ 4.□ 5.

☐ 6. Very effective

□ 7. Don't Know

#### **DEFINITION:**

Organisational effectiveness = Being organised to support direct partners to produce and deliver expected development results.

We would like to ask you some questions about specific aspects of UNAIDS' performance. In thinking about these questions, please consider everything that you know about UNAIDS.

# [Performance Areas]

Performance areas

You will see a series of statements that describe the practices, systems or behaviours in any multilateral organisation. Please rate how you think UNAIDS performs in those areas. Unless otherwise specified, UNAIDS refers to the Joint United Nations Programme on HIV/AIDS and thus refers to all the Co-sponsors and the Secretariat. Only certain questions refer specifically to UNAIDS' Secretariat. You will see a six-point scale as described below. The scale will stay the same for all statements.

DEFINITION OF THE SCALE USED IN THE QUESTIONNAIRE:

- 1 Very weak = UNAIDS does not have this practice, behaviour or system in place and this is a source of concern.
- 2 Weak = UNAIDS has this practice, behaviour or system, but there are important deficiencies.

- 3 Inadequate = UNAIDS' practice, behaviour or system in this area has deficiencies that make it less than acceptable.
- 4 Adequate = UNAIDS' practice, behaviour or system is acceptable in this area.
- 5 Strong = UNAIDS' practice, behaviour or system is more than acceptable yet without being "best practice" in this area.
- 6 Very strong = UNAIDS' practice, behaviour or system is "best practice" in this area.

At the end of each section, you will have the opportunity to make comments on any of the statements.

The statements are divided into four areas: Strategic Management, Operational Management, Relationship Management, Knowledge Management.

# [Strategic Management]

Strategic Management

First of all, we would like to ask you about Strategic Management.

[Condition 1= 1 OR 1= 2 OR 1= 3]

[Corporate Governance]

**Providing Direction for Results** 

To start with, we would like to ask you some questions related to UNAIDS' Secretariat's ability to provide direction for results. According to what you know, how do you think UNAIDS' Secretariat performs in relation to the practices, systems or behaviours described in the following statements?

[9 - single]

UNAIDS' Secretariat's institutional culture reinforces a focus on results.

	. V	'ery	weal	k
--	-----	------	------	---

☐ 2. Weak

□ 3. Inadequate

□ 4. Adequate

□ 5. Strong

□ 6. Very strong

☐ 7. Don't Know

[10 - single]

UNAIDS' Secretariat's institutional culture is partner-focused.

□ 1. Very weak

□ 2. Weak

□ 3. Inadequate

☐ 4. Adequate

■ 5. Strong

☐ 6. Very strong

7. Don't Know

[Condition 1= 1]

[11 - single]

UNAIDS' Secretariat's senior management shows leadership on results management.

□ 1. Very weak

☐ 2. Weak

□ 3. Inadequate

□ 4. Adequate

☐ 5. Strong

☐ 6. Very strong

☐ 7. Don't Know

[12 - single]

UNAIDS' Secretariat makes key documents readily accessible to the public.

☐ 1. Very weak

☐ 2. Weak

□ 3. Inadequate

☐ 4. Adequate

☐ 5. Strong

□ 6. Very strong

7. Don't Know

**DEFINITIONS:** 

#### [DEFINITION 1]

Partner-focused = Emphasis on the organisations that receive a direct transfer of finances or technical assistance from a multilateral organisation - such as national government departments, civil society organisations and private entities.

[Condition 1= 1]

#### [DEFINITION 2]

Results management = Management for results, or results-based management (RBM). That is, managing and implementing aid in a way that focuses on the desired results and uses information on performance to improve decision-making.

[DEFINITION 3]

Key documents = Documents that describe strategies, policies, key financial information, and other types of reports at organisation-wide, country, and/or project/programme level.	☐ 5. Strong ☐ 6. Very strong ☐ 7. Don't Know [17 - single]
[Condition 1= 1 OR 1= 2 OR 1= 3]	UNAIDS' structure is suited to the achievement of results.
[13 - single]	☐ 1. Very weak
Do you have any additional comments on UNAIDS' Secretariat's institutional culture and values in providing direction for results?	☐ 2. Weak ☐ 3. Inadequate ☐ 4. Adequate
☐ 1. Yes, please note: ☐ 2. No	<ul><li>☐ 5. Strong</li><li>☐ 6. Very strong</li><li>☐ 7. Don't Know</li></ul>
[Condition 1= 1]	[18 - single]
[Corporate Strategy1]	UNAIDS has tools in place to ensure the application of results management.
Corporate Strategy	
Still thinking about Strategic Management, but now about corporate strategies, how do you think UNAIDS performs in relation to the practices, systems or behaviours described in each of the following statements?	<ul> <li>□ 1. Very weak</li> <li>□ 2. Weak</li> <li>□ 3. Inadequate</li> <li>□ 4. Adequate</li> <li>□ 5. Strong</li> <li>□ 6. Very strong</li> <li>□ 7. Don't Know</li> </ul>
[14 - single]	[19 - single]
UNAIDS has a clear mandate.	UNAIDS' strategy contains explicit
<ul> <li>□ 1. Very weak</li> <li>□ 2. Weak</li> <li>□ 3. Inadequate</li> <li>□ 4. Adequate</li> <li>□ 5. Strong</li> <li>□ 6. Very strong</li> <li>□ 7. Don't Know</li> </ul>	management results.  1. Very weak 2. Weak 3. Inadequate 4. Adequate 5. Strong 6. Very strong
[15 - single]	☐ 7. Don't Know
UNAIDS' strategic plan is aligned with its mandate.	[20 - single]
□ 1. Very weak □ 2. Weak	UNAIDS's strategy contains explicit development results.
□ 3. Inadequate □ 4. Adequate □ 5. Strong □ 6. Very strong □ 7. Don't Know	<ul> <li>□ 1. Very weak</li> <li>□ 2. Weak</li> <li>□ 3. Inadequate</li> <li>□ 4. Adequate</li> <li>□ 5. Strong</li> <li>□ 6. Very strong</li> </ul>
[16 - single]	☐ 7. Don't Know
UNAIDS' structure is suited to its mandate.	[21 - single]
<ul><li>□ 1. Very weak</li><li>□ 2. Weak</li><li>□ 3. Inadequate</li><li>□ 4. Adequate</li></ul>	UNAIDS' results framework (UBRAF) includes causal links from outputs through to outcomes and impact.

<ul> <li>□ 1. Very weak</li> <li>□ 2. Weak</li> <li>□ 3. Inadequate</li> <li>□ 4. Adequate</li> <li>□ 5. Strong</li> <li>□ 6. Very strong</li> <li>□ 7. Don't Know</li> </ul>	priorities. According to what you know about UNAIDS, how do you think it performs in relation to the practices, systems or behaviours described in each of the following statements?  [23 - single]		
[22 - single]	UNAIDS sufficiently promotes gender equality in its work.		
UNAIDS' results framework includes measurable indicators at output and outcome levels.	☐ 1. Very weak ☐ 2. Weak ☐ 3. Inadequate		
<ul><li>□ 1. Very weak</li><li>□ 2. Weak</li><li>□ 3. Inadequate</li><li>□ 4. Adequate</li></ul>	☐ 4. Adequate ☐ 5. Strong ☐ 6. Very strong ☐ 7. Don't Know		
☐ 5. Strong ☐ 6. Very strong	[24 - single]		
☐ 7. Don't Know	UNAIDS sufficiently promotes the principles of good governance in its work.		
DEFINITIONS: Strategic plan(s) = High level document(s)	☐ 1. Very weak		
that guide and direct the operations of the multilateral organisation.	<ul><li>□ 2. Weak</li><li>□ 3. Inadequate</li><li>□ 4. Adequate</li></ul>		
Results management = A description (in tabular, chart or narrative form) of management (in-house/business focused)	☐ 5. Strong ☐ 6. Very strong ☐ 7. Don't Know		
results, including indicators, that are expected to be achieved from the	[25 - single]		
multilateral organisation's activities.	UNAIDS sufficiently applies human rights-		
Development results = A description (in tabular, chart or narrative form) of	based approaches (HRBA) to development in its programmatic work.		
development, beneficiary/stakeholder focused results, including indicators, that are expected to be achieved from the multilateral organisation's activities.	<ul><li>□ 1. Very weak</li><li>□ 2. Weak</li><li>□ 3. Inadequate</li><li>□ 4. Adequate</li></ul>		
Causal links = A fundamental principle of results based management (RBM) /	<ul><li>□ 5. Strong</li><li>□ 6. Very strong</li><li>□ 7. Don't Know</li></ul>		
managing for development results (MfDR) is that results statements must be	[Condition 1= 1]		
articulated in a framework or results chain, with clear causal linkages between each	[26 - single]		
level of results. This linkage is a performance relationship between the	Do you have any additional comments on UNAIDS' corporate strategy?		
results statements.	☐ 1. Yes, please note: ☐ 2. No		
[Condition 1= 1 OR 1= 2 OR 1= 3]	[Condition 1= 2 OR 1= 3 OR 1= 4]		
[O O O ]	and the second s		

# [Corporate Strategy2] **Cross-cutting Priorities**

[Strategies-Country, Regional]

Strategies - Country, Regional, Thematic We would like you to think about how UNAIDS approaches 'cross-cutting'

We would like to ask you about strategies at the country, sector and thematic levels. Thinking now about UNAIDS' strategies, how do you think UNAIDS performs in relation to the practices, systems or behaviours described in each of the following statements?	<ul><li>☐ 6. Very strong</li><li>☐ 7. Don't Know</li></ul>
	[31 - single]
	UNAIDS includes results related to cross- cutting priorities, such as gender and human rights.
[27 - single]	☐ 1. Very weak
UNAIDS links results from project, sector and country levels.	☐ 2. Weak ☐ 3. Inadequate ☐ 4. Adequate
(SEE DEFINITION BELOW)	☐ 5. Strong
☐ 1. Very weak ☐ 2. Weak	<ul><li>☐ 6. Very strong</li><li>☐ 7. Don't Know</li></ul>
☐ 3. Inadequate	DEFINITIONS:
<ul><li>□ 4. Adequate</li><li>□ 5. Strong</li><li>□ 6. Very strong</li></ul>	Country level = This question may refer to an organisation's country strategy.
☐ 7. Don't Know	National HIV strategies = National plans or
[28 - single]	strategies that set out the country's development priorities related to HIV and
UNAIDS includes indicators at all levels	AIDS.
(country, sector, and project/programme).	Co-sponsors = One of the ten UN
☐ 1. Very weak ☐ 2. Weak	organisations who, together with the Secretariat, form UNAIDS.
☐ 3. Inadequate ☐ 4. Adequate ☐ 5. Strong ☐ 6. Very strong ☐ 7. Don't Know	Partners = Organisations that receive a direct transfer from UNAIDS or have direct interaction with them at the country level. Transfers include financial assistance, capacity building, policy advice, etc. Direct
[29 - single]	partners can be governmental (ministries,
UNAIDS contains statements of expected results consistent with national HIV strategies.	departments, agencies, etc.), non- governmental (associations, non-profits, co- operatives, institutes, etc.) or private sector corporations.
☐ 1. Very weak ☐ 2. Weak	[Condition 1= 2 OR 1= 3 OR 1= 4]
☐ 3. Inadequate	[32 - single]
<ul><li>□ 4. Adequate</li><li>□ 5. Strong</li><li>□ 6. Very strong</li></ul>	Do you have any additional comments on UNAIDS' country strategies?
☐ 7. Don't Know	☐ 1. Yes, please note:
[30 - single]	□ 2. No
UNAIDS' Secretariat consults with co-	[Condition 1= 1 OR 1= 2 OR 1= 3 OR 1= 4]
sponsors and partners to develop its expected results.	[33 - single]
☐ 1. Very weak ☐ 2. Weak ☐ 3. Inadequate ☐ 4. Adequate ☐ 5. Strong	Is there anything further you would like to say about UNAIDS' Strategic Management? This could be anything related to the statements you have rated, or anything else you would like us to know.
— -· - ·· <del>-</del> · · · · <del>-</del> · · · · · · · · · · · · · · · · · · ·	

<ul><li>□ 1. Yes, please type your answer into the box below:</li><li>□ 2. No</li><li>[Operational Management]</li></ul>	UNAIDS releases Unified Budget and Workplan (UBW)/Unified Budget Accountability and Results Framework (UBRAF) resources according to agreed schedules.
	☐ 1. Very weak
Operational Management We would like to know what you think about Operational Management within UNAIDS.	☐ 2. Weak ☐ 3. Inadequate
[Financial Resources1]	☐ 4. Adequate ☐ 5. Strong
Financial Resources and Risk Management	☐ 6. Very strong ☐ 7. Don't Know
We would first like to ask you some questions about UNAIDS' financial resources and risk management. According	[Condition 1= 1] [37 - single]
to what you know about UNAIDS, how do you think UNAIDS performs in relation to the practices, systems or behaviours	UNAIDS links budget allocations to expected results.
described in each of the following statements?	☐ 1. Very weak ☐ 2. Weak
[Condition 1= 1 OR 1= 2 OR 1= 3]	☐ 3. Inadequate ☐ 4. Adequate
[34 - single]	☐ 5. Strong
UNAIDS' Secretariat makes readily available its criteria for allocating Unified	☐ 6. Very strong ☐ 7. Don't Know
Budget and Workplan (UBW)/Unified	[Condition 1= 1]
Budget Accountability and Results Framework (UBRAF) resources.	[38 - single]
☐ 1. Very weak	UNAIDS' reports on results include the amount disbursed to achieve those results.
☐ 2. Weak ☐ 3. Inadequate	☐ 1. Very weak
☐ 4. Adequate ☐ 5. Strong	☐ 2. Weak ☐ 3. Inadequate
☐ 6. Very strong	☐ 4. Adequate
☐ 7. Don't Know	<ul><li>□ 5. Strong</li><li>□ 6. Very strong</li></ul>
[Condition 1= 1 OR 1= 2 OR 1= 3]	☐ 7. Don't Know
[35 - single]	[Financial Poscuroes2]
UNAIDS' Secretariat allocates Unified	[Financial Resources2]
Budget and Workplan (UBW)/Unified Budget Accountability and Results	Financial Resources and Risk Management
Framework (UBRAF) resources according to the criteria mentioned above.	Still thinking about financial resources and risk management,
☐ 1. Very weak ☐ 2. Weak ☐ 3. Inadequate ☐ 4. Adequate	According to what you know about UNAIDS, how do you think UNAID'S Secretariat performs in relation to the practices, systems or behaviours described in each of the following statements?
☐ 5. Strong ☐ 6. Very strong	[Condition 1= 1]
☐ 7. Don't Know	[39 - single]
[36 - single]	UNAIDS' Secretariat's external financial audits are meeting the needs of donors

☐ 1. Very weak	(SEE DEFINITION BELOW)
<ul> <li>2. Weak</li> <li>3. Inadequate</li> <li>4. Adequate</li> <li>5. Strong</li> <li>6. Very strong</li> <li>7. Don't Know</li> </ul>	<ul> <li>□ 1. Very weak</li> <li>□ 2. Weak</li> <li>□ 3. Inadequate</li> <li>□ 4. Adequate</li> <li>□ 5. Strong</li> <li>□ 6. Very strong</li> </ul>
[Condition 1= 2 OR 1= 3 OR 1= 4]	☐ 7. Don't Know
[40 - single]	[Condition 1= 1]
UNAIDS' Secretariat regional or country- level operations are appropriately audited by an external body.	[44 - single] UNAIDS' Secretariat has appropriate strategies and plans for risk management.
☐ 1. Very weak	(SEE DEFINITION BELOW)
<ul> <li>□ 2. Weak</li> <li>□ 3. Inadequate</li> <li>□ 4. Adequate</li> <li>□ 5. Strong</li> <li>□ 6. Very strong</li> <li>□ 7. Don't Know</li> </ul>	<ul> <li>□ 1. Very weak</li> <li>□ 2. Weak</li> <li>□ 3. Inadequate</li> <li>□ 4. Adequate</li> <li>□ 5. Strong</li> <li>□ 6. Very strong</li> </ul>
[Condition 1= 1 OR 1= 2 OR 1= 3]	☐ 7. Don't Know
[41 - single]	[Condition 1= 1 OR 1= 2 OR 1= 3]
UNAIDS' Secretariat appropriately follows	DEFINITIONS:
up on financial irregularities, including fraud and corruption.	[Condition 1= 1 OR 1= 2 OR 1= 3]
☐ 1. Very weak	[DEFINITION 1]
<ul> <li>□ 2. Weak</li> <li>□ 3. Inadequate</li> <li>□ 4. Adequate</li> <li>□ 5. Strong</li> <li>□ 6. Very strong</li> <li>□ 7. Don't Know</li> </ul>	Effective procurement / contract management processes = Procurement or contract management processes are carried out in an efficient manner and the objectives are met.
	[Condition 1= 1]
[Condition 1= 1]	[DEFINITION 2]
[42 - single] UNAIDS' Secretariat conducts internal financial audits to provide credible information to its Governing Bodies.	Risk management = Risk management involves the identification, analysis, monitoring, mitigation, and reporting of those risks that impact on achievement of results, and actions to address them.
☐ 1. Very weak ☐ 2. Weak	[45 - single]
☐ 3. Inadequate ☐ 4. Adequate ☐ 5. Strong ☐ 6. Very strong	Do you have any additional comments on UNAIDS' financial resources and risk management?
☐ 7. Don't Know	☐ 1. Yes, please note: ☐ 2. No
[Condition 1= 1 OR 1= 2 OR 1= 3]	□ 2. NU
[43 - single]	[Performance Management]
UNAIDS' Secretariat's procurement and	Performance Management

24 December 2012

contract management processes for the provision of services or goods are effective.

We would like you to think about performance management - the way	recommendations reported to its Governing Bodies.
UNAIDS manages the performance of its operations. According to what you know about UNAIDS, how do you think UNAIDS performs in relation to the practices, systems or behaviours described in each of the following statements?	<ul> <li>□ 1. Very weak</li> <li>□ 2. Weak</li> <li>□ 3. Inadequate</li> <li>□ 4. Adequate</li> <li>□ 5. Strong</li> <li>□ 6. Very strong</li> </ul>
[Condition 1= 1]	☐ 7. Don't Know
[46 - single]	[50 - single]
UNAIDS uses project/programme, sector and country information on performance to revise corporate policies.	Do you have any additional comments on UNAIDS' performance management?
☐ 1. Very weak	☐ 1. Yes, please note: ☐ 2. No
☐ 2. Weak ☐ 3. Inadequate	[Condition 1= 1 OR 1= 2 OR 1= 3]
☐ 4. Adequate ☐ 5. Strong	[Human Resources Management]
☐ 6. Very strong	Human Resources Management
☐ 7. Don't Know [Condition 1= 2 OR 1= 3 OR 1= 4]	We would like you to think about the way UNAIDS' Secretariat handles human
[47 - single]	resources. According to what you know
UNAIDS uses evidence from projects, programmes and/or initiatives to plan new areas of cooperation at country level.	about UNAIDS, how do you think UNAIDS' Secretariat performs in relation to the practices, systems or behaviours described in the following statement(s)?
☐ 1. Very weak	[Condition 1= 1]
☐ 2. Weak ☐ 3. Inadequate	[51 - single]
☐ 4. Adequate ☐ 5. Strong	UNAIDS' Secretariat uses results-focused performance assessments for senior staff.
☐ 6. Very strong ☐ 7. Don't Know	☐ 1. Very weak ☐ 2. Weak
[Condition 1= 2 OR 1= 3]	☐ 3. Inadequate
[48 - single]	☐ 4. Adequate ☐ 5. Strong
Poorly performing projects or initiatives of the Joint Programme are addressed.	☐ 6. Very strong ☐ 7. Don't Know
1. Very weak	[Condition 1= 1]
☐ 2. Weak ☐ 3. Inadequate	[52 - single]
☐ 4. Adequate	UNAIDS' Secretariat uses a transparent
☐ 5. Strong ☐ 6. Very strong	system to manage staff performance.
☐ 7. Don't Know	☐ 1. Very weak ☐ 2. Weak
[Condition 1= 1]	☐ 3. Inadequate
[49 - single]	☐ 4. Adequate ☐ 5. Strong
UNAIDS appropriately tracks implementation of evaluation	☐ 6. Very strong ☐ 7. Don't Know

[Condition 1= 2 OR 1= 3] [53 - single] UNAIDS' Secretariat keeps deployed international staff in country for a sufficient time to maintain effective partnerships at country level.	☐ 3. Inadequate ☐ 4. Adequate ☐ 5. Strong ☐ 6. Very strong ☐ 7. Don't Know  [Condition 1= 3 OR 1= 4]
<ul><li>□ 1. Very weak</li><li>□ 2. Weak</li><li>□ 3. Inadequate</li><li>□ 4. Adequate</li><li>□ 5. Strong</li></ul>	[57 - single]  The Division of Labour is respected at the country level.  ☐ 1. Very weak
☐ 6. Very strong ☐ 7. Don't Know	☐ 2. Weak ☐ 3. Inadequate ☐ 4. Adequate
[Condition 1= 1 OR 1= 2 OR 1= 3] [54 - single]	☐ 5. Strong ☐ 6. Very strong ☐ 7. Don't Know
Do you have any additional comments on how UNAIDS' Secretariat handles human resources?	[Condition 1= 2 OR 1= 3 OR 1= 4] [58 - single]
☐ 1. Yes, please note: ☐ 2. No	The Joint Programme is managed at the country level.
[Portfolio Management]	☐ 1. Very weak ☐ 2. Weak
Portfolio Management  We would like you to think about portfolio management. According to what you know about UNAIDS, how do you think UNAIDS performs in relation to the practices,	☐ 3. Inadequate ☐ 4. Adequate ☐ 5. Strong ☐ 6. Very strong ☐ 7. Don't Know
systems or behaviours described in each of the following statement(s)?	[59 - single]  Do you have any additional comments on
[Condition 1= 1 OR 1= 4]	UNAIDS' portfolio management?
[55 - single]	☐ 1. Yes, please note: ☐ 2. No
UNAIDS subjects new programming initiatives to evidence-based analysis.	[60 - single]
<ul> <li>□ 1. Very weak</li> <li>□ 2. Weak</li> <li>□ 3. Inadequate</li> <li>□ 4. Adequate</li> <li>□ 5. Strong</li> <li>□ 6. Very strong</li> </ul>	Before moving on to the next section, is there anything further you would like to say about UNAIDS' Operational Management? This could be anything related to the statements you have rated, or anything else you would like us to know.
☐ 7. Don't Know	☐ 1. Yes, please type your answer into the
[Condition 1= 2 OR 1= 3 OR 1= 4]	box below: ☐ 2. No
[56 - single]  Targets are set to enable monitoring of	[Relationship Management]
progress in Joint Programme	Relationship Management
implementation at country level.	We would like to ask you about some
☐ 1. Very weak ☐ 2. Weak	aspects of Relationship Management,

particularly UNAIDS' relationship with its direct partners and other stakeholders.

[Condition 1= 2 OR 1= 3 OR 1= 4]

# [Ownership]

#### Ownership

To start with, some questions related to the principle of country ownership. According to what you know about UNAIDS, how do you think UNAIDS performs in relation to the practices, systems or behaviours described in each of the following statements?

[61 - single]

UNAIDS Secretariat supports funding proposals designed and developed by the national government, co-sponsors or other partners.

1.	Very weak
2.	Weak
3.	Inadequate
4.	Adequate
5.	Strong

☐ 6. Very strong

☐ 7. Don't Know

[62 - single]

UNAIDS uses procedures that can be easily understood and followed by partners.

<ul> <li>□ 1. Very weak</li> <li>□ 2. Weak</li> <li>□ 3. Inadequate</li> <li>□ 4. Adequate</li> <li>□ 5. Strong</li> <li>□ 6. Very strong</li> <li>□ 7. Don't Know</li> </ul>
[63 - single]

The length of time it takes to complete UNAIDS' procedures does not affect

implementation.

☐ 1. Very weak
☐ 2. Weak
☐ 3. Inadequate
☐ 4. Adequate

☐ 6. Very strong ☐ 7. Don't Know

[64 - single]

☐ 5. Strong

UNAIDS adjusts its overall portfolio in country quickly, to respond to changing circumstances.

☐ 1. Very weak
☐ 2. Weak
☐ 3. Inadequate
☐ 4. Adequate
☐ 5. Strong
☐ 6. Very strong
☐ 7. Don't Know

[65 - single]

UNAIDS flexibly adjusts its implementation of individual projects/programmes as learning occurs.

☐ 1. Very weak
☐ 2. Weak
☐ 3. Inadequate
☐ 4. Adequate
☐ 5. Strong
☐ 6. Very strong
☐ 7. Don't Know

[Condition 1= 2 OR 1= 3 OR 1= 4]

[66 - single]

Do you have any additional comments on UNAIDS' efforts to support country ownership?

☐ 1. Yes, please note: ☐ 2. No

# [Alignment]

#### Alignment

Now some questions about the principle of alignment. According to what you know about UNAIDS, how do you think UNAIDS performs in relation to the practices, systems or behaviours described in each of the following statements?

[Condition 1= 4]

[67 - single]

UNAIDS relies on existing systems and partners.

□ 1. Very weak□ 2. Weak□ 3. Inadequate

☐ 4. Adequate

☐ 5. Strong

☐ 6. Very strong ☐ 7. Don't Know

[Condition 1= 2 OR 1= 3 OR 1= 4]	[Condition 1= 2 OR 1= 4]
[68 - single]	[72 - single]
UNAIDS encourages mutual accountability assessments of the Paris Declaration and Accra Agenda for Action commitments.	UNAIDS coordinates and participates in joint missions, as appropriate. (SEE DEFINITION BELOW)
<ul> <li>□ 1. Very weak</li> <li>□ 2. Weak</li> <li>□ 3. Inadequate</li> <li>□ 4. Adequate</li> <li>□ 5. Strong</li> <li>□ 6. Very strong</li> <li>□ 7. Don't Know</li> </ul>	<ul> <li>□ 1. Very weak</li> <li>□ 2. Weak</li> <li>□ 3. Inadequate</li> <li>□ 4. Adequate</li> <li>□ 5. Strong</li> <li>□ 6. Very strong</li> <li>□ 7. Don't Know</li> </ul>
[69 - single]	[73 - single]
UNAIDS provides valuable inputs to policy dialogue.	UNAIDS' technical assistance is provided through coordinated programmes in support of capacity development.
☐ 1. Very weak ☐ 2. Weak ☐ 3. Inadequate ☐ 4. Adequate ☐ 5. Strong ☐ 6. Very strong ☐ 7. Don't Know [70 - single]	☐ 1. Very weak ☐ 2. Weak ☐ 3. Inadequate ☐ 4. Adequate ☐ 5. Strong ☐ 6. Very strong ☐ 7. Don't Know
UNAIDS respects the views of partners	[74 - single]
when it undertakes policy dialogue.  ☐ 1. Very weak ☐ 2. Weak	UNAIDS participates in programme-based approaches (other than through budget support).
□ 3. Inadequate □ 4. Adequate □ 5. Strong □ 6. Very strong □ 7. Don't Know	<ul> <li>□ 1. Very weak</li> <li>□ 2. Weak</li> <li>□ 3. Inadequate</li> <li>□ 4. Adequate</li> <li>□ 5. Strong</li> </ul>
[71 - single]	☐ 6. Very strong ☐ 7. Don't Know
Do you have any additional comments on UNAIDS' performance with regard to alignment?	[75 - single]
☐ 1. Yes, please note: ☐ 2. No	UNAIDS builds on or reinforces synergies and strengths of the co-sponsors.  ☐ 1. Very weak
[Condition 1= 2 OR 1= 3 OR 1= 4]	☐ 2. Weak ☐ 3. Inadequate
[Harmonisation]	☐ 4. Adequate ☐ 5. Strong
Harmonisation	☐ 6. Very strong
Thinking now about issues related to harmonisation, according to what you know	☐ 7. Don't Know DEFINITIONS:
about UNAIDS, how do you think it performs in relation to the practices,	[Condition 1= 2 OR 1= 4]
systems or behaviours described in each of the following statements?	[DEFINITION 1]

Joint missions = Missions/visits to or in country/ies that are carried out jointly by UNAIDS' Secretariat, the co-sponsors and partners.

[Condition 1= 2 OR 1= 3 OR 1= 4]

[DEFINITION 2]

Programme-based approaches (PBAs) = A way of engaging in development cooperation based on the principles of coordinated support for a locally owned programme of development, such as a national development strategy, a sector programme, a thematic programme or a programme of a specific organisation.

[Condition 1= 2 OR 1= 3 OR 1= 4]

[76 - single]

Do you have any additional comments on UNAIDS' performance with regard to harmonisation?

□ 1. Yes, please note:

□ 2. No

[77 - single]

Before moving on to the next section, is there anything further you would like to say about UNAIDS' Relationship Management? This could be anything related to the statements you have rated, or anything else you would like us to know.

☐ 1. Yes, please type your answer into the box below:

□ 2. No

# [Knowledge Management]

**Knowledge Management** 

In this last section, we would like to ask you about Knowledge Management within UNAIDS.

#### [Performance Evaluation]

Performance Evaluation

We would like to ask you about performance evaluation. According to what you know about UNAIDS, how do you think UNAIDS performs in relation to the practices, systems or behaviours described in the following statement?<br/>

[Condition 1= 1]

[78 - single]

UNAIDS uses evaluation findings in its decisions on programming, policy and strategy.

☐ 1. Very weak

☐ 2. Weak

□ 3. Inadequate

□ 4. Adequate

☐ 5. Strong

□ 6. Very strong

□ 7. Don't Know

[Condition 1= 2 OR 1= 3 OR 1= 4]

[79 - single]

UNAIDS involves partners and beneficiaries in evaluations of its projects or programmes.

☐ 1. Very weak

□ 2. Weak

□ 3. Inadequate

☐ 4. Adequate

☐ 5. Strong

☐ 6. Very strong

☐ 7. Don't Know

[80 - single]

Do you have any additional comments on UNAIDS' performance evaluation?

■ 1. Yes, please note:

□ 2. No

[Condition 1= 1]

## [Performance Reporting]

Performance Reporting

Please think now about performance reporting.

According to what you know about UNAIDS, how do you think UNAIDS performs in relation to the practices, systems or behaviours described in each of the following statements?<br/>

[81 - single]

UNAIDS' reports to governing bodies provide clear measures of achievement of outcomes.

■ 1. Verv weak

☐ 2. Weak

□ 3. Inadequate

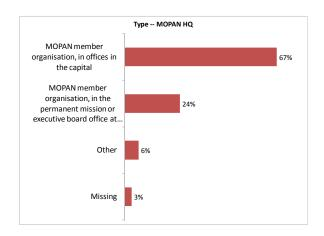
☐ 4. Adequate

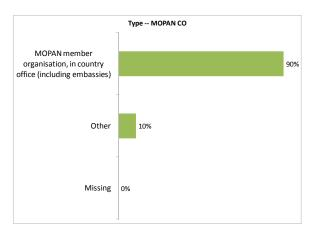
☐ 5. Strong ☐ 6. Very strong ☐ 7. Don't Know  [82 - single]  UNAIDS reports adequately against its corporate/organisation-wide strategy.	<ul> <li>3. Inadequate</li> <li>4. Adequate</li> <li>5. Strong</li> <li>6. Very strong</li> <li>7. Don't Know</li> <li>[86 - single]</li> <li>UNAIDS provides opportunities throughout</li> </ul>
<ul> <li>□ 1. Very weak</li> <li>□ 2. Weak</li> <li>□ 3. Inadequate</li> <li>□ 4. Adequate</li> <li>□ 5. Strong</li> <li>□ 6. Very strong</li> <li>□ 7. Don't Know</li> </ul>	the organisation to share lessons from practical experience.  1. Very weak 2. Weak 3. Inadequate 4. Adequate
[83 - single] UNAIDS reports to its governing body on	<ul><li>□ 5. Strong</li><li>□ 6. Very strong</li><li>□ 7. Don't Know</li></ul>
the mutual accountability of the Joint Programme.	[Condition 1= 1 OR 1= 4]
☐ 1. Very weak	[87 - single]
☐ 2. Weak ☐ 3. Inadequate ☐ 4. Adequate	Do you have any additional comments on how UNAIDS disseminates lessons learned?
<ul><li>□ 5. Strong</li><li>□ 6. Very strong</li><li>□ 7. Don't Know</li></ul>	☐ 1. Yes, please note: ☐ 2. No
[Condition 1= 1]	[88 - single]
[84 - single]  Do you have any additional comments on UNAIDS' performance reporting?	Is there anything further you would like to say about UNAIDS' Knowledge Management? This could be anything related to the statement(s) you have rated, or anything else you would like us to know.
☐ 1. Yes, please note: ☐ 2. No [Condition 1= 1 OR 1= 4]	☐ 1. Yes, please type your answer into the box below: ☐ 2. No
[Dissemination]	[Background Questions]
Dissemination	[Condition 1= 1 OR 1= 2]
We would like you to think about how UNAIDS disseminates lessons learned.	[89 - single]
According to what you know about UNAIDS, how do you think UNAIDS performs in relation to the practices, systems or behaviours described in each of the following statements?	Background Questions  What MOPAN member country do you w with?  1. Australia 2. Austria
[85 - single]	☐ 3. Belgium
UNAIDS identifies and disseminates lessons learned from performance information.	<ul> <li>4. Canada</li> <li>5. Denmark</li> <li>6. Finland</li> <li>7. France</li> <li>8. Germany</li> <li>9. Ireland</li> </ul>
☐ 1. Very weak ☐ 2. Weak	

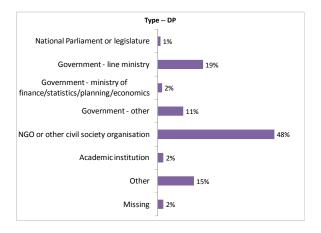
<ul> <li>□ 10. Republic of Korea</li> <li>□ 11. The Netherlands</li> <li>□ 12. Norway</li> <li>□ 13. Spain</li> <li>□ 14. Sweden</li> </ul>	<ul><li>5. NGO or other civil society organisation</li><li>6. Academic institution</li><li>7. Other:</li></ul>	
	[Condition 1= 4]	
☐ 15. Switzerland	[93 - single]	
☐ 16. United Kingdom [Condition 1= 1]	What type of organisation do you work for? Choose the one that best describes your organisation:  ☐ 1. UNHCR ☐ 2. UNICEF ☐ 3. WFP ☐ 4. UNDP	
[90 - single]		
What type of organisation do you work for? Choose the one that best describes your organisation:		
<ul> <li>□ 1. MOPAN member organisation, in offices in the capital</li> <li>□ 2. MOPAN member organisation, in the permanent mission or executive board office at the multilateral organisation</li> <li>□ 3. Other:</li> </ul>	☐ 5. UNFPA ☐ 6. UNODC ☐ 7. ILO ☐ 8. UNESCO ☐ 9. WHO ☐ 10. World Bank	
[Condition 1= 2]	[94 - single]	
[91 - single] What type of organisation do you work for?	How would you define your level of seniority within the organisation? Choose the one that best describes your position:	
Choose the one that best describes your organisation:	☐ 1. Senior-level professional	
MOPAN member organisation, in untry office (including embassies)	<ul><li>2. Mid-level professional</li><li>3. Junior professional</li></ul>	
☐ 2. Other:	[ALMOST DONE]	
[Condition 1= 3]	You have now answered the last question.	
[92 - single]	Once you click 'Next' you cannot go back and edit your answers.	
Background Questions	[End of Interview]	
What type of organisation do you work for? Choose the one that best describes your organisation:	Thank you very much for sharing your insights and taking time to answer this survey, which is aimed at improving the	
<ul> <li>□ 1. National parliament or legislature</li> <li>□ 2. Government - line ministry</li> <li>□ 3. Government - ministry of finance/statistics/planning/economics</li> <li>□ 4. Government - other</li> </ul>	dialogue on organisational learning and effectiveness of multilateral organisation	

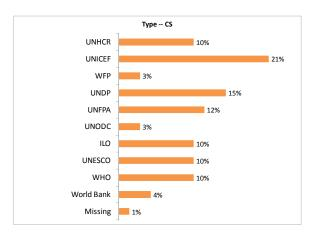
# Appendix III Respondent Profile

# **Type of Respondents**

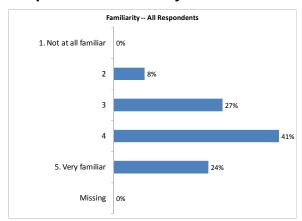


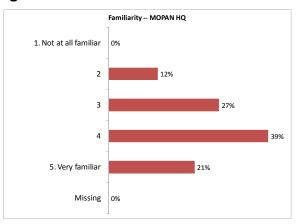


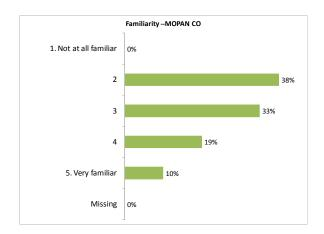


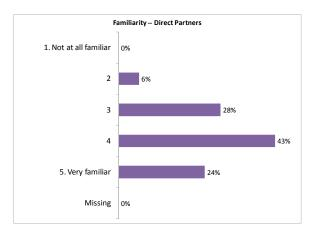


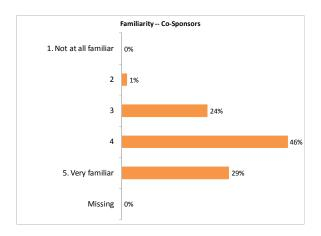
### **Respondent Familiarity with Multilateral Organisation**



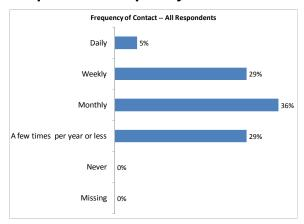


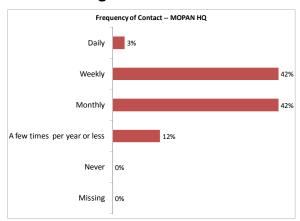


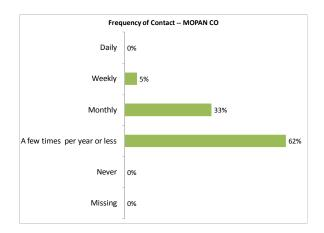


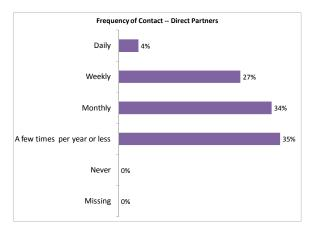


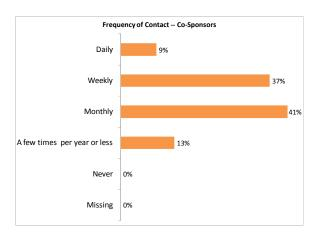
#### **Respondent Frequency of Contact with Multilateral Organisation**



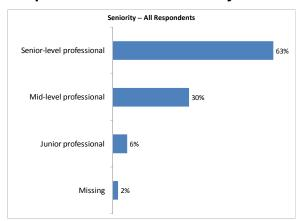


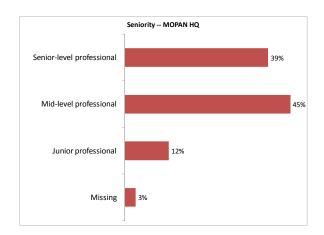


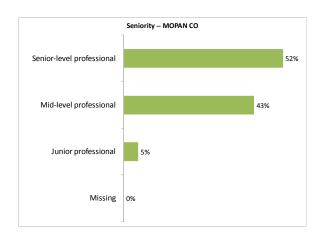


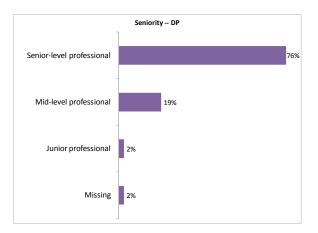


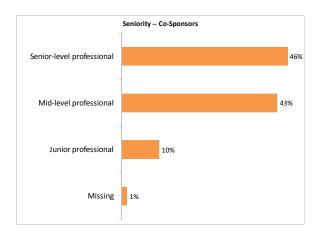
#### **Respondent Level of Seniority**











# Appendix IV Base Size and Rate of "Don't Know" Responses

N (#) = number of respondents who were asked the question (un-weighted data).

% DK = percentage of respondents who indicated "Don't Know" to the question (weighted data).

#### **I- Strategic Management**

		To	otal	F	IQ	C	0	Direct I	Partners	Co-Sp	onsors
		N#	%DK	N#	%DK	N#	%DK	N#	%DK	N#	%DK
KPI 1	The Multilateral Organisation's (MO) Executive Management provides direction for the achievement of external / beneficiary focused results	154	4%	33	2%	21	12%	161	3%		
MI 1.1	The MO has a value system that supports a results- orientation and a partner focus	215	8%	33	5%	21	16%	161	4%		
Sub-MI	i) UNAIDS Secretariat's institutional culture reinforces a focus on results [9]	215	9%	33	3%	21	20%	161	5%		
Sub-MI	ii) UNAIDS Secretariat's institutional culture is partner-focused [10]	215	7%	33	6%	21	13%	161	2%		
MI 1.2	The MO's Executive Management shows leadership on results management	33	0%	33	0%						
MI 1.3	Key MO documents are available to the public	215	3%	33	0%	21	8%	161	2%		
KPI 2	The MO's corporate strategies and plans are focused on the achievement of results	33	8%	33	8%						
MI 2.1	The MO's strategy is based on a clear definition of mandate	33	0%	33	0%						
Sub-MI	(i) UNAIDS has a clear mandate [14]	33	0%	33	0%						
Sub-MI	(ii) UNAIDS' strategic plan is aligned with its mandate [15]	33	0%	33	0%						
MI 2.3	The MO's institutional architecture is suited to its mandate and the achievement of results	33	15%	33	15%						

<sup>&</sup>quot;--" indicates that the question was not asked among a particular respondent group

		To	otal	ŀ	łQ	C	:0	Direct I	Partners	Co-Sp	onsors
		N#	%DK	N#	%DK	N#	%DK	N#	%DK	N#	%DK
Sub-MI	(i) UNAIDS structure is suited to its mandate [16]	33	15%	33	15%						
Sub-MI	(ii) UNAIDS structure is suited to the achievement of results [17]	33	15%	33	15%						
MI 2.4	The MO promotes results management	33	3%	33	3%						
MI 2.5	Organisation wide plans and strategies contain frameworks of expected management and development results	33	0%	33	0%						
Sub-MI	i) UNAIDS' strategy contains explicit management results [19]	33	0%	33	0%						
Sub-MI	ii) UNAIDS' strategy contains explicit development results [20]	33	0%	33	0%						
MI 2.6	Results frameworks have causal links from outputs through to impacts / final outcomes	33	15%	33	15%						
MI 2.7	Standard performance indicators included in organisation-wide plans and strategies at a delivery (output) and development results level	33	12%	33	12%						
KPI 3	The MO maintains focus on the cross-cutting thematic priorities identified in its strategic framework, and/or based on its mandate and international commitments	215	3%	33	2%	21	6%	161	3%		
MI 3.1	Gender equality	215	4%	33	0%	21	8%	161	3%		
MI 3.2	Environmental policy and environmental assessment practices										
MI 3.3	Good Governance	215	4%	33	6%	21	4%	161	3%		
MI 3.4	Human Rights based approaches	215	2%	33	0%	21	4%	161	2%		
KPI 4	The MO's country strategy is results-focused	250	8%			21	17%	161	4%	68	4%
MI 4.1	Results frameworks link results at project, programme, sector, and country levels	250	7%			21	16%	161	2%	68	3%
MI 4.2	Frameworks include indicators at project, programme, sector, and country levels	250	11%			21	24%	161	4%	68	4%

#### MOPAN 2012 Assessment of UNAIDS - Appendices

		Total		Н	Q	С	CO Direct		Partners	Co-Spe	onsors
		N#	%DK	N#	%DK	N#	%DK	N#	%DK	N#	%DK
MI 4.3	Statements of expected results are consistent with those in national development strategies and UNDAF as appropriate	250	4%			21	8%	161	1%	68	3%
MI 4.4	Statements of expected results are developed through consultation with partners and beneficiaries	250	11%			21	17%	161	10%	68	6%
MI 4.5	Results for cross-cutting thematic priorities are included in country level results frameworks - gender equality, environment (as appropriate)	250	9%			21	21%	161	3%	68	3%

## **II- Operational Management**

	_										
		To	otal	H	IQ.	c	o	Direct	Partners	Co-Sp	onsors
		N#	%DK	N#	%DK	N#	%DK	N#	%DK	N#	%DK
KPI 5	The MO makes transparent and predictable aid allocation decisions	238	33%	33	39%	21	34%	161	33%	68	13%
MI 5.1	The MO's criteria for allocating funding are publicly available	215	28%	33	27%	21	27%	161	31%		
MI 5.2	The MO's allocations follow the criteria	215	37%	33	39%	21	35%	161	36%		
MI 5.3	Planned resources (financial / technical co- operation, etc) are released according to agreed schedules (in-year)	283	34%	33	52%	21	40%	161	32%	68	13%
KPI 6	The MO's aid financial management is linked to aid performance management	33	26%	33	26%						
MI 6.1	Budget allocations are linked to expected development results	33	21%	33	21%						
MI 6.2	Financial disbursements are linked to reported results	33	30%	33	30%						
KPI 7	The MO has policies and processes for financial accountability (financial accountability, risk management, anti-corruption)	130	42%	33	41%	21	46%	161	49%	68	58%
MI 7.1	External financial audits meeting recognised international standards are performed across the organisation (External or UN Board of Auditors)	33	18%	33	18%						
MI 7.2	External financial audits meeting recognised international standards are performed at the regional or country level	250	56%			21	51%	161	60%	68	58%
MI 7.3	The MO has a policy on anti-corruption										
MI 7.4	Systems are in place for immediate measures against irregularities identified in financial audits at the country (or other) level	215	46%	33	39%	21	47%	161	53%		
MI 7.5	Internal financial audit processes are used to provide management / governing bodies with credible information	33	30%	33	30%						

		To	otal	H	łQ	C	o	Direct I	Partners	Co-Sp	onsors
		N#	%DK	N#	%DK	N#	%DK	N#	%DK	N#	%DK
MI 7.6	The MO's procurement and contract management processes for the provision of services or goods are effective	215	47%	33	67%	21	40%	161	33%		
MI 7.7	The MO has strategies in place for risk identification, mitigation, monitoring and reporting	33	52%	33	52%						
KPI 8	Performance information on results is used by the MO for:	125	24%	33	29%	21	27%	161	14%	68	1%
MI 8.1	Revising and adjusting policies	33	30%	33	30%						
MI 8.2	Planning new interventions	250	9%			21	17%	161	9%	68	1%
MI 8.3	Proactive management of poorly performing programmes, projects, and/or initiatives of the Joint Programme	182	28%			21	38%	161	19%		
MI 8.4	Evaluation recommendations reported to Executive Committee/Board are acted upon by the responsible units	33	27%	339	27%						
KPI 9	The MO manages human resources using methods to improve organisational performance	83	43%	33	56%	21	20%	161	15%		
MI 9.1	Results-focused performance systems are in place for senior staff (including Country Directors)	33	58%	33	58%						
MI 9.2	There is a transparent system in place to manage staff performance	33	55%	33	55%						
MI 9.3	The `time in post` / speed of staff rotation in post is adequate for the development of effective country level partnerships	182	17%			21	20%	161	15%		
KPI 10	Country programming processes are performance oriented	176	10%	33	15%	21	20%	161	8%	68	2%
MI 10.1	Prior to approval, new initiatives are subject to evidence-based analysis	101	10%	33	15%					68	5%
MI 10.2	Milestones / targets are set to rate the progress of (project) implementation	250	9%			21	20%	161	8%	68	0%

		Total		Н	Q	С	0	Direct Partners		Co-Sponsors	
		N#	%DK	N#	%DK	N#	%DK	N#	%DK	N#	%DK
KPI 11	The MO delegates decision-making authority (to the country or other levels)	240	9%			21	20%	161	11%	68	3%
MI 11.1	Roles and responsibilities at the country level are clearly defined according to the Division of Labour	229	9%					161	14%	68	3%
MI 11.2	Operational decisions can be made locally	250	10%			21	20%	161	8%	68	2%

## **III- Relationship Management**

	To	ıtal	н	IO.	C	:O	Direct F	Partners	Co-Sn	onsors
	N#	%DK	N#	%DK	N#	%DK	N#	%DK	N#	%DK
The MO coordinates and directs its aid programming (including capacity building) at the country level in support of agreed national plans or partner plans	250	10%			21	16%	161	7%	68	6%
Extent to which MO supported funding proposals have been fully designed and developed with the national government or direct partners, rather than conceptualised or initiated by MO itself	250	10%			21	16%	161	7%	68	6%
The MO's procedures take into account local conditions and capacities	250	15%			21	23%	161	11%	68	10%
The procedures of the MO can be easily understood and completed by partners	250	10%			21	17%	161	6%	68	9%
The length of time for completing MO procedures does not have a negative effect on implementation	250	20%			21	36%	161	10%	68	13%
The MO has the operational agility to respond quickly to changing circumstances on the ground	250	16%			21	24%	161	16%	68	9%
The MO has operational flexibility in the way it implements programmes / project and deals with budget issues (during implementation)	250	13%			21	17%	161	13%	68	10%
The MO uses country systems for disbursement and operations	159	14%			21	27%	161	30%	68	8%
The MO avoids parallel implementation structures	68	5%							68	5%
The extent to which the MO has promoted a mutual assessment of progress in implementing agreed partnership commitments (mutual accountability)	250	23%			21	27%	161	30%	68	12%
The MO adds value to policy dialogue with its direct partners	283	6%	33	8%	21	8%	161	4%	68	5%
The MO has reputation among its stakeholders for high quality, valued policy dialogue inputs.	283	6%	33	6%	21	8%	161	4%	68	4%
	programming (including capacity building) at the country level in support of agreed national plans or partner plans  Extent to which MO supported funding proposals have been fully designed and developed with the national government or direct partners, rather than conceptualised or initiated by MO itself  The MO's procedures take into account local conditions and capacities  The procedures of the MO can be easily understood and completed by partners  The length of time for completing MO procedures does not have a negative effect on implementation  The MO has the operational agility to respond quickly to changing circumstances on the ground  The MO has operational flexibility in the way it implements programmes / project and deals with budget issues (during implementation)  The MO uses country systems for disbursement and operations  The extent to which the MO has promoted a mutual assessment of progress in implementing agreed partnership commitments (mutual accountability)  The MO adds value to policy dialogue with its direct partners  The MO has reputation among its stakeholders for	The MO coordinates and directs its aid programming (including capacity building) at the country level in support of agreed national plans or partner plans  Extent to which MO supported funding proposals have been fully designed and developed with the national government or direct partners, rather than conceptualised or initiated by MO itself  The MO's procedures take into account local conditions and capacities  The procedures of the MO can be easily understood and completed by partners  The length of time for completing MO procedures does not have a negative effect on implementation  The MO has the operational agility to respond quickly to changing circumstances on the ground  The MO has operational flexibility in the way it implements programmes / project and deals with budget issues (during implementation)  The MO uses country systems for disbursement and operations  The MO avoids parallel implementation structures  The extent to which the MO has promoted a mutual assessment of progress in implementing agreed partnership commitments (mutual accountability)  The MO adds value to policy dialogue with its direct partners  The MO has reputation among its stakeholders for	The MO coordinates and directs its aid programming (including capacity building) at the country level in support of agreed national plans or partner plans  Extent to which MO supported funding proposals have been fully designed and developed with the national government or direct partners, rather than conceptualised or initiated by MO itself  The MO's procedures take into account local conditions and capacities  The procedures of the MO can be easily understood and completed by partners  The length of time for completing MO procedures does not have a negative effect on implementation  The MO has the operational agility to respond quickly to changing circumstances on the ground  The MO has operational flexibility in the way it implements programmes / project and deals with budget issues (during implementation)  The MO uses country systems for disbursement and operations  The MO avoids parallel implementation structures  The extent to which the MO has promoted a mutual assessment of progress in implementing agreed partnership commitments (mutual accountability)  The MO adds value to policy dialogue with its direct partners  The MO has reputation among its stakeholders for	The MO coordinates and directs its aid programming (including capacity building) at the country level in support of agreed national plans or partner plans  Extent to which MO supported funding proposals have been fully designed and developed with the national government or direct partners, rather than conceptualised or initiated by MO itself  The MO's procedures take into account local conditions and capacities  The procedures of the MO can be easily understood and completed by partners  The length of time for completing MO procedures does not have a negative effect on implementation  The MO has the operational agility to respond quickly to changing circumstances on the ground  The MO has operational flexibility in the way it implements programmes / project and deals with budget issues (during implementation)  The MO uses country systems for disbursement and operations  The MO avoids parallel implementation structures  The extent to which the MO has promoted a mutual assessment of progress in implementing agreed partnership commitments (mutual accountability)  The MO adds value to policy dialogue with its direct partners  The MO has reputation among its stakeholders for	The MO coordinates and directs its aid programming (including capacity building) at the country level in support of agreed national plans or partner plans  Extent to which MO supported funding proposals have been fully designed and developed with the national government or direct partners, rather than conceptualised or initiated by MO itself  The MO's procedures take into account local conditions and capacities  The procedures of the MO can be easily understood and completed by partners  The length of time for completing MO procedures does not have a negative effect on implementation  The MO has the operational agility to respond quickly to changing circumstances on the ground  The MO has operational flexibility in the way it implements programmes / project and deals with budget issues (during implementation)  The MO avoids parallel implementation structures  The MO avoids parallel implementation structures  68 5%  The extent to which the MO has promoted a mutual assessment of progress in implementing agreed partnership commitments (mutual accountability)  The MO adds value to policy dialogue with its direct partners  The MO has reputation among its stakeholders for	The MO coordinates and directs its aid programming (including capacity building) at the country level in support of agreed national plans or partner plans  Extent to which MO supported funding proposals have been fully designed and developed with the national government or direct partners, rather than conceptualised or initiated by MO itself  The MO's procedures take into account local conditions and capacities  The procedures of the MO can be easily understood and completed by partners  The length of time for completing MO procedures does not have a negative effect on implementation  The MO has the operational agility to respond quickly to changing circumstances on the ground  The MO has operational flexibility in the way it implements programmes / project and deals with budget issues (during implementation)  The MO uses country systems for disbursement and operations  The extent to which the MO has promoted a mutual assessment of progress in implementing agreed partnership commitments (mutual accountability)  The MO adds value to policy dialogue with its direct partners  The MO has reputation among its stakeholders for	The MO coordinates and directs its aid programming (including capacity building) at the country level in support of agreed national plans or partner plans  Extent to which MO supported funding proposals have been fully designed and developed with the attional government or direct partners, rather than conceptualised or initiated by MO itself  The MO's procedures take into account local conditions and capacities  The procedures of the MO can be easily understood and completed by partners  The length of time for completing MO procedures does not have a negative effect on implementation  The MO has the operational agility to respond quickly to changing circumstances on the ground  The MO has operational flexibility in the way it implements programmes / project and deals with budget issues (during implementation)  The MO usods parallel implementation structures  The extent to which the MO has promoted a mutual assessment of progress in implementing agreed partnership commitments (mutual accountability)  The MO adds value to policy dialogue with its direct partners  The MO has reputation among its stakeholders for	The MO coordinates and directs its aid programming (including capacity building) at the country level in support of agreed national plans or partner plans  Extent to which MO supported funding proposals have been fully designed and developed with the national government or direct partners; rather than conceptualised or initiated by MO itself  The MO's procedures take into account local conditions and capacities  The procedures of the MO can be easily understood and completed by partners  The length of time for completing MO procedures does not have a negative effect on implementation account local quickly to changing circumstances on the ground  The MO has the operational agility to respond quickly to changing circumstances on the ground  The MO has operational flexibility in the way it implements programmes / project and deals with budget issues (during implementation)  The MO uses country systems for disbursement and operations  The MO avoids parallel implementation structures  The extent to which the MO has promoted a mutual assessment of progress in implementing agreed partnership commitments (mutual accountability)  The MO adds value to policy dialogue with its direct partners  The MO has reputation among its stakeholders for	The MO coordinates and directs its aid programming (including capacity building) at the country level in support of agreed national plans or partner plans  Extent to which MO supported funding proposals have been fully designed and developed with the national government or direct partners, rather than conceptualised or initiated by MO itself  The MO's procedures take into account local conditions and capacities  The Procedures of the MO can be easily understood and completed by partners  The length of time for completing MO procedures does not have a negative effect on implementation  The MO has the operational agility to respond quickly to changing circumstances on the ground  The MO has operational flexibility in the way it implements programmes / project and deals with budget issues (during implementation)  The MO avoids parallel implementation structures  The MO avoids parallel implementation structures  The MO avoids parallel implementation structures  Executed by the modern of the MO can be easily understood and completed by partners  The MO avoids parallel implementation structures  The MO avoids parallel implementation structures  Executed by the modern of the MO can be easily understood and untual assessment of progress in implementing agreed partnership commitments (mutual accountability)  The MO adds value to policy dialogue with its direct partners  The MO has reputation among its stakeholders for  The MO has reputation among its stakeholders for	The MO coordinates and directs its aid programming (including capacity building) at the country level in support of agreed national plans or partner plans  Extent to which MO supported funding proposals have been fully designed and developed with the national government or direct partners, rather than conceptualised or initiated by MO itself  The MO's procedures take into account local conditions and capacities  The procedures of the MO can be easily understood and completed by partners  The length of time for completing MO procedures does not have a negative effect on implementation  The MO's as poerational flexibility to respond quickly to changing circumstances on the ground  The MO has the operational agility to respond quickly to changing inclumstances on the ground  The MO has coprational flexibility in the way it implements programmes / project and deals with budget issues (during implementation)  The MO avoids parallel implementation structures  The MO avoids parallel implementation structures  The MO avoids parallel implementation structures  Avoid a server of the MO as poperational flexibility in the way it implements programmes / project and deals with budget issues (during implementation)  The MO avoids parallel implementation structures  Avoid by a server of disbursement and operations  The MO avoids parallel implementation structures  Avoid by a server of the MO has promoted a mutual assessment of progress in implementing agreed partnership commitments (mutual accountability)  The MO adds value to policy dialogue with its direct partners  The MO has reputation among its stakeholders for the Mo has population amon

		Total		Н	Q	С	0	Direct F	Partners	Co-Sp	onsors
		N#	%DK	N#	%DK	N#	%DK	N#	%DK	N#	%DK
MI 15.2	The MO's policy dialogue is undertaken in a manner which respects partner views and perspectives	283	7%	33	9%	21	8%	161	4%	68	6%
KPI 16	The MO harmonises arrangements and procedures with other programming partners (donors, UN agencies, etc) as appropriate	210	10%			21	19%	161	4%	68	5%
MI 16.1	The extent to which the MO participates in joint missions (coordination, analysis, design, evaluation)	89	13%			21	19%			68	7%
MI 16.2	The extent to which MO technical cooperation is disbursed through coordinated programmes	250	6%			21	17%	161	1%	68	2%
MI 16.3	% of the MO's overall ODA disbursements / support that is for government-led PBAs (SWAps, basket funding, etc)	250	13%			21	24%	161	6%	68	10%
MI 16.4	The extent to which the Joint Programme builds on and/or reinforces synergies, complimentarities and strengths of the co-sponsors.	250	8%			21	17%	161	6%	68	2%

## IV- Knowledge Management

		To	otal	L	IQ		:0	Direct	Partners	Co-Sn	onsors
		N#	%DK	N#	%DK	N#	%DK	N#	%DK	N#	%DK
KPI 17	The MO consistently evaluates its delivery and external results	142	14%	33	15%	21	20%	19	12%	68	9%
MI 17.1	The MO has a structurally independent evaluation unit within its organisational structure that reports to its Executive Management or Board										
MI 17.2	The evaluation function provides sufficient coverage of the MO's programming activity (projects, programmes, etc)										-
MI 17.3	The MO ensures quality of its evaluations										
MI 17.4	Evaluation findings are used to inform decisions on programming, policy, and strategy	33	15%	33	15%						
MI 17.5	Direct beneficiaries and stakeholder groups are involved in evaluation processes	250	14%			21	20%	161	12%	68	9%
KPI 18	The MO presents performance information on its effectiveness	33	12%	33	12%						
MI 18.1	Reports on the achievement of outcomes, not just inputs, activities and outputs	33	9%	33	9%						
MI 18.2	Reports performance using data obtained from measuring indicators										
MI 18.3	Reports against its strategy, including expected management and development results	33	9%	33	9%						
MI 18.4	Reports against its Paris Declaration commitments using indicators and country targets	33	18%	33	18%						
MI 18.5	Reports on adjustments made or recommended to the organisation wide policies and strategies based on performance information										
MI 18.6	Reports on country (or other) level programming adjustments made or recommended based on performance information								-		

		Total		н	IQ.	С	0	Direct F	Partners	Co-Spe	onsors
		N#	%DK	N#	%DK	N#	%DK	N#	%DK	N#	%DK
KPI 19	The MO encourages identification, documentation and dissemination of lessons learned and/or best practices	101	13%	33	18%					68	8%
MI 19.1	Reports on lessons learned based on performance information	101	8%	33	9%					68	7%
MI 19.2	Learning opportunities are organised to share lessons at all levels of the organisation	101	19%	33	27%					68	10%

## Appendix V KPI and MI Data by Quadrant

Mean Score: calculation of mean scores includes the application of weighting factors to the respondent sample as follows:

- a) equal weight is given to the views of each of the five respondent groups;
- b) equal weight is given to each of the countries where the survey took place;
- c) equal weight is given to respondent groups within each country where the survey took place

However, the base is un-weighted. 16 Total – includes all respondents. "--" indicates that the question was not asked among a particular respondent group

Strong (4.5-5.49)
Adequate (3.5-4.49)

### **I- Strategic Management**

			N	lean Scor	е			Stan	dard Devi	ation	
		Total	HQ	СО	DP	cs	Total	HQ	со	DP	CS
	Base (un-weighted)	283	33	21	161	68	283	33	21	161	68
KPI1	The Multilateral Organisation's (MO) Executive Management provides direction for the achievement of external / beneficiary focused results	4.63	4.72	4.27	4.77		0.92	0.77	1.07	1.06	
MI	The MO has a value system that supports a results-orientation and a partner focus	4.46	4.49	4.11	4.72		0.89	0.60	0.93	1.00	
Sub-MI	i) UNAIDS Secretariat's institutional culture reinforces a focus on results [9]	4.33	4.34	3.88	4.69		0.91	0.60	0.96	0.98	
Sub-MI	ii) UNAIDS Secretariat's institutional culture is partner-focused [10]	4.59	4.65	4.35	4.76		0.87	0.60	0.90	1.02	
MI	The MO's Executive Management shows leadership on results management	4.67	4.67				0.77	0.77			
MI	Key MO documents are available to the public	4.76	5.00	4.43	4.81		1.10	0.93	1.20	1.11	
KPI 2	The MO's corporate strategies and plans are focused on the achievement of results	4.52	4.52				0.70	0.70			
MI	The MO's strategy is based on a clear definition of mandate	5.06	5.06				0.68	0.68			

<sup>&</sup>lt;sup>16</sup> For a description of weighting, please see the Methodology in Appendix I.

			1	Mean Scor	·e			Star	ndard Devi	ation	
		Total	HQ	СО	DP	CS	Total	HQ	СО	DP	CS
Sub-MI	(i) UNAIDS has a clear mandate [14]	5.03	5.03				0.68	0.68			
Sub-MI	(ii) UNAIDS' strategic plan is aligned with its mandate [15]	5.09	5.09				0.67	0.67			
MI	The MO's institutional architecture is suited to its mandate and the achievement of results	4.23	4.23				0.47	0.47			
Sub-MI	(i) UNAIDS structure is suited to its mandate [16]	4.21	4.21				0.49	0.49			
Sub-MI	(ii) UNAIDS structure is suited to the achievement of results [17]	4.25	4.25				0.44	0.44			
MI	The MO promotes results management	4.41	4.41				0.71	0.71			
MI	Organisation wide plans and strategies contain frameworks of expected management and development results	4.55	4.55				0.76	0.76			
Sub-MI	i) UNAIDS' strategy contains explicit management results [19]	4.48	4.48				0.83	0.83			
Sub-MI	ii) UNAIDS' strategy contains explicit development results [20]	4.61	4.61				0.70	0.70			
MI	Results frameworks have causal links from outputs through to impacts / final outcomes	4.32	4.32				0.81	0.81			
MI	Standard performance indicators included in organisation-wide plans and strategies at a delivery (output) and development results level	4.55	4.55				0.78	0.78			
KPI 3	The MO maintains focus on the cross-cutting thematic priorities identified in its strategic framework, and/or based on its mandate and international commitments	4.66	4.93	4.12	4.92		0.97	0.77	0.80	1.05	
MI	Gender equality	4.68	4.94	4.20	4.86		1.01	0.96	0.85	1.06	
MI	Environmental policy and environmental assessment practices										
MI	Good Governance	4.38	4.48	3.78	4.87		1.03	0.72	0.97	1.06	
MI	Human Rights based approaches	4.93	5.36	4.38	5.04		0.87	0.65	0.57	1.03	
KPI 4	The MO's country strategy is results-focused	4.78		4.31	4.92	5.06	0.93		0.86	0.95	0.79
MI	Results frameworks link results at project, programme, sector, and country levels	4.63		4.09	4.74	4.99	0.97		0.99	0.93	0.78
MI	Frameworks include indicators at project, programme, sector, and country levels	4.74		4.37	4.86	4.91	0.87		0.76	0.97	0.77

			1	Mean Scor	е		Standard Deviation				
		Total	HQ	СО	DP	cs	Total	HQ	со	DP	cs
MI	Statements of expected results are consistent with those in national development strategies and UNDAF as appropriate	4.94		4.51	5.04	5.24	0.90		0.85	0.96	0.74
MI	Statements of expected results are developed through consultation with partners and beneficiaries	4.81		4.21	4.99	5.19	1.03		1.04	0.95	0.84
MI	Results for cross-cutting thematic priorities are included in country level results frameworks - gender equality, environment (as appropriate)	4.78		4.36	4.95	4.95	0.85		0.67	0.91	0.80

## **II- Operational Management**

	_		N	Mean Scor	е			Star	ndard Devi	ation	
		Total	HQ	СО	DP	cs	Total	HQ	СО	DP	cs
	Base (un-weighted)	283	33	21	161	68	283	33	21	161	68
KPI 5	The MO makes transparent and predictable aid allocation decisions	4.21	4.36	4.03	4.23	4.36	0.83	0.50	0.47	1.20	0.95
MI	The MO's criteria for allocating funding are publicly available	4.18	4.38	3.99	4.18		0.83	0.49	0.58	1.21	
MI	The MO's allocations follow the criteria	4.16	4.20	3.98	4.30		0.78	0.52	0.50	1.13	
MI	Planned resources (financial / technical co-operation, etc) are released according to agreed schedules (in-year)	4.29	4.50	4.12	4.21	4.36	0.89	0.51	0.33	1.26	0.95
KPI 6	The MO's aid financial management is linked to aid performance management	3.98	3.98				0.76	0.76			
MI	Budget allocations are linked to expected development results	4.27	4.27				0.66	0.66			
MI	Financial disbursements are linked to reported results	3.70	3.70				0.87	0.87			
KPI 7	The MO has policies and processes for financial accountability (financial accountability, risk management, anti-corruption)	4.22	4.02	4.13	4.65	5.02	0.80	0.55	1.10	1.14	0.77
MI	External financial audits meeting recognised international standards are performed across the organisation (External or UN Board of Auditors)	4.07	4.07				0.47	0.47			
MI	External financial audits meeting recognised international standards are performed at the regional or country level	4.52		3.98	4.65	5.02	1.15		1.17	1.21	0.77
MI	The MO has a policy on anti-corruption										
MI	Systems are in place for immediate measures against irregularities identified in financial audits at the country (or other) level	4.11	3.85	4.00	4.59		1.05	0.66	1.14	1.21	
MI	Internal financial audit processes are used to provide management / governing bodies with credible information	4.26	4.26				0.53	0.53			
MI	The MO's procurement and contract management processes for the provision of services or goods are effective	4.44	4.00	4.40	4.71		0.94	0.44	0.98	1.01	

		Mean Score						Star	ndard Devi	ation	
		Total	HQ	СО	DP	cs	Total	HQ	СО	DP	CS
MI	The MO has strategies in place for risk identification, mitigation, monitoring and reporting	3.94	3.94				0.67	0.67			
KPI 8	Performance information on results is used by the MO for:	4.41	4.40	3.95	4.76	4.75	0.90	0.70	1.00	1.10	0.92
MI	Revising and adjusting policies	4.39	4.39				0.58	0.58			
MI	Planning new interventions	4.69		4.29	4.99	4.75	0.97		0.78	1.06	0.92
MI	Proactive management of poorly performing programmes, projects, and/or initiatives of the Joint Programme	4.12		3.62	4.52		1.25		1.21	1.14	
MI	Evaluation recommendations reported to Executive Committee/Board are acted upon by the responsible units	4.42	4.42				0.82	0.82			
KPI 9	The MO manages human resources using methods to improve organisational performance	4.07	3.93	4.16	4.55		0.60	0.36	0.86	1.20	
MI	Results-focused performance systems are in place for senior staff (including Country Directors)	4.00	4.00				0.38	0.38			
MI	There is a transparent system in place to manage staff performance	3.87	3.87				0.35	0.35			
MI	The `time in post` / speed of staff rotation in post is adequate for the development of effective country level partnerships	4.36		4.16	4.55		1.06		0.86	1.20	
KPI 10	Country programming processes are performance oriented	4.80	4.71	4.29	4.85	4.99	0.98	0.89	1.16	1.05	0.88
MI	Prior to approval, new initiatives are subject to evidence-based analysis	4.84	4.71			4.95	0.91	0.89			0.92
MI	Milestones / targets are set to rate the progress of (project) implementation	4.75		4.29	4.85	5.03	1.06		1.16	1.05	0.84
KPI 11	The MO delegates decision-making authority (to the country or other levels)	4.77		4.29	4.73	4.99	1.00		0.96	0.99	0.96
MI	Roles and responsibilities at the country level are clearly defined according to the Division of Labour	4.80			4.66	4.92	1.01			0.99	1.02
MI	Operational decisions can be made locally	4.75		4.29	4.80	5.07	0.99		0.96	0.99	0.89

## **III- Relationship Management**

			ľ	Mean Scor	е			Star	ndard Devi	ation	
		Total	HQ	СО	DP	cs	Total	HQ	СО	DP	CS
	Base (un-weighted)	283	33	21	161	68	283	33	21	161	68
KPI 12	The MO coordinates and directs its aid programming (including capacity building) at the country level in support of agreed national plans or partner plans	4.66		4.21	4.81	4.92	1.04		0.77	1.19	0.96
MI	Extent to which MO supported funding proposals have been fully designed and developed with the national government or direct partners, rather than conceptualised or initiated by MO itself	4.66		4.21	4.81	4.92	1.04		0.77	1.19	0.96
KPI 13	The MO's procedures take into account local conditions and capacities	4.30		3.91	4.38	4.57	1.05		0.87	1.07	1.04
MI	The procedures of the MO can be easily understood and completed by partners	4.43		3.77	4.65	4.80	1.04		0.92	0.98	0.93
MI	The length of time for completing MO procedures does not have a negative effect on implementation	4.23		3.93	4.25	4.44	1.09		0.84	1.13	1.17
MI	The MO has the operational agility to respond quickly to changing circumstances on the ground	4.25		3.96	4.14	4.60	1.08		0.91	1.11	1.11
MI	The MO has operational flexibility in the way it implements programmes / project and deals with budget issues (during implementation)	4.31		3.99	4.47	4.44	0.98		0.84	1.07	0.97
KPI 14	The MO uses country systems for disbursement and operations	4.74		3.80	4.54	4.95	1.08		1.51	0.97	0.97
MI	The MO avoids parallel implementation structures	5.07				5.07	0.90				0.90
MI	The extent to which the MO has promoted a mutual assessment of progress in implementing agreed partnership commitments (mutual accountability)	4.41		3.80	4.54	4.83	1.26		1.51	0.97	1.04
KPI 15	The MO adds value to policy dialogue with its direct partners	4.83	4.96	4.19	4.94	5.20	0.97	0.72	0.89	1.02	0.93
MI	The MO has reputation among its stakeholders for high quality, valued policy dialogue inputs.	4.88	5.16	4.20	4.91	5.22	1.01	0.73	0.95	1.05	0.95
MI	The MO's policy dialogue is undertaken in a manner which respects partner views and perspectives	4.77	4.77	4.17	4.96	5.18	0.94	0.72	0.82	0.98	0.91

		Mean Score Standard Devia									ation		
		Total	HQ	СО	DP	CS	Total	HQ	со	DP	CS		
KPI 16	The MO harmonises arrangements and procedures with other programming partners (donors, UN agencies, etc) as appropriate	4.50		3.81	4.83	4.89	1.20		1.16	1.09	1.00		
MI	The extent to which the MO participates in joint missions (coordination, analysis, design, evaluation)	4.32		3.79		4.78	1.29		1.23		1.16		
MI	The extent to which MO technical cooperation is disbursed through coordinated programmes	4.55		4.00	4.78	4.78	1.11		1.06	1.11	0.99		
MI	% of the MO's overall ODA disbursements / support that is for government-led PBAs (SWAps, basket funding, etc)	4.62		3.94	4.88	4.92	1.15		1.22	1.09	0.90		
MI	The extent to which the Joint Programme builds on and/or reinforces synergies, complimentarities and strengths of the cosponsors.	4.52		3.51	4.83	5.08	1.23		1.12	1.05	0.94		

## IV- Knowledge Management

			ľ	Mean Scor	е		Standard Deviation					
		Total	HQ	СО	DP	cs	Total	HQ	СО	DP	CS	
	Base (un-weighted)	283	33	21	161	68	283	33	21	161	68	
KPI 17	The MO consistently evaluates its delivery and external results	4.45	4.56	3.78	4.48	4.72	0.97	0.69	1.26	1.27	1.04	
MI	The MO has a structurally independent evaluation unit within its organisational structure that reports to its Executive Management or Board											
MI	The evaluation function provides sufficient coverage of the MO's programming activity (projects, programmes, etc)											
MI	The MO ensures quality of its evaluations											
MI	Evaluation findings are used to inform decisions on programming, policy, and strategy	4.56	4.56				0.69	0.69				
MI	Direct beneficiaries and stakeholder groups are involved in evaluation processes	4.34		3.78	4.48	4.72	1.25		1.26	1.27	1.04	
KPI 18	The MO presents performance information on its effectiveness	4.19	4.19				0.74	0.74				
MI	Reports on the achievement of outcomes, not just inputs, activities and outputs	4.24	4.24				0.68	0.68				
MI	Reports performance using data obtained from measuring indicators											
MI	Reports against its strategy, including expected management and development results	4.28	4.28				0.59	0.59				
MI	Reports against its Paris Declaration commitments using indicators and country targets	4.04	4.04				0.95	0.95				
MI	Reports on adjustments made or recommended to the organisation wide policies and strategies based on performance information											
MI	Reports on country (or other) level programming adjustments made or recommended based on performance information											

			N	lean Scor	e			Stan	dard Devi	ation		
		Total	HQ	со	DP	CS	Total	HQ	СО	DP	CS	
KPI 19	The MO encourages identification, documentation and dissemination of lessons learned and/or best practices	4.61	4.44			4.75	0.99	0.85			1.08	
MI	Reports on lessons learned based on performance information	4.59	4.45			4.73	0.95	0.86			1.02	
MI	Learning opportunities are organised to share lessons at all levels of the organisation	4.63	4.43			4.78	1.02	0.83			1.13	

# Appendix VI Document Review Ratings, Criteria and Evidence by KPI and MI

#### **QUADRANT I – STRATEGIC MANAGEMENT**

KPI 1. The MO's Executive Management provides direction for the achievement of external / beneficiary focused results

Micro-Indicator	Criteria	Status	Document consulted (Title and Hyperlink if available)
1.3. Key MO documents are available to the public.	More than half of the documents in the sample (excluding the disclosure policy) are available on the public website.	MET	Programme Coordinating Board (PCB) Meeting Archive: http://www.unaids.org/en/aboutunaids/unaidsprogrammecoordinatingboard/pcbmeetingarchive/ UNAIDS Annual Report 2009 http://www.unaids.org/en/media/unaids/contentassets/dataimport/pub/report/2010/2009_annual_report_en.pdf UNAIDS Mission Statement http://www.unaids.org/en/aboutunaids/ 2011-2015 Strategy 'Getting to Zero': http://www.unaids.org/en/media/unaids/contentassets/documents/unaidspublication/2010/20101221_JC2034E_UN_AIDS_Strategy_en.pdf UNAIDS 2012-2015 Unified Budget, Results and Accountability Framework-Part One, Overview http://www.unaids.org/en/media/unaids/contentassets/documents/pcb/2011/20110526_UBRAF%20Part%201_final.pdf 26th Meeting of the UNAIDS Programme Coordinating Board-Financial Report and Audited Financial Statements for the Financial Period 1 January 2008 to 31 December 2009: http://www.unaids.org/en/media/unaids/contentassets/dataimport/pub/report/2010/20100527_20082009_financial_report_en.pdf UNAIDS Report on the Global AIDS Epidemic 2010 http://www.unaids.org/globalreport/Global_report.htm Global HIV/AIDS Response-Progress Report 2011 http://www.unaids.org/en/resources/publications/unaidspublications/2011/ Privacy and Use of Data Statement http://www.unaids.org/en/resources/publications/unaids/contentassets/dataimport/governance/pcb03/pcb 13 02 02 en.pdf

Micro-Indicator	Criteria	Status	Document consulted (Title and Hyperlink if available)
	(If first criterion met) all of the documents in the sample (excluding the disclosure policy) are available on the public website.	MET	See above
	(If first criterion met) More than 50% of the documents in the sample are available on the public website in multiple languages in keeping with the organisation's policies.	MET	Programme Coordinating Board (PCB) Meeting Archive: http://www.unaids.org/en/aboutunaids/unaidsprogrammecoordinatingboard/pcbmeetingarchive/ Archives CCP: http://www.unaids.org/fr/aboutunaids/unaidsprogrammecoordinatingboard/pcbmeetingarchive/ UNAIDS Annual Report 2009 http://www.unaids.org/en/media/unaids/contentassets/dataimport/pub/report/2010/2009_annual_report_en.pdf UNAIDS Rapport Annuel 2009: http://data.unaids.org/pub/Report/2010/2009_annual_report_en.pdf Informe Annual de ONUSIDA 2009: http://www.unaids.org/en/media/unaids/contentassets/dataimport/pub/report/2010/2009_annual_report_es.pdf UNAIDS Mission Statement: http://www.unaids.org/en/aboutunaids/ La Mission de l'ONUSIDA: http://www.unaids.org/er/aboutunaids/ Mision de ONUSIDA: http://www.unaids.org/es/aboutunaids/ 2011-2015 Strategy 'Getting to Zero': http://www.unaids.org/en/media/unaids/contentassets/documents/unaidspublication/2010/20101221_JC2034E_UN_AIDS-Strategy_en.pdf Strategie de l'ONUSIDA 2011-2015: http://www.unaids.org/en/media/unaids/contentassets/documents/aboutunaids/programmecoordinatingboard/subcommittee/pcb27_unaids_strategy_fr.pdf Strategia de ONUSIDA para 2011-2015: http://www.unaids.org/en/media/unaids/contentassets/documents/unaidspublication/2010/JC2034_UNAIDS_Strategy_es.pdf UNAIDS_Annual Report 2009: http://www.unaids.org/en/media/unaids/contentassets/dataimport/pub/report/2010/2009_annual_report_en.pdf lnforme_Anual_des_ONUSIDA_2009: http://www.unaids.org/en/media/unaids/contentassets/dataimport/pub/report/2010/2009_annual_report_es.pdf 26th Meeting of the UNAIDS Programme Coordinating Board-Financial Report_and Audited Financial Statements for the Financial Period 1 January 2008 to 31 December 2009: http://www.unaids.org/en/media/unaids/contentassets/dataimport/pub/report/2010/2010/2010/2010/2010/2010/2010/201

Micro-Indicator	Criteria	Status	Document consulted (Title and Hyperlink if available)
			26ème réunion du Conseil de Coordination du Programme de l'ONUSIDA
			Rapport financier et comptes audités de l'exercice biennal compris entre le 1er janvier 2008 et le 31 décembre 2009
			http://www.unaids.org/en/media/unaids/contentassets/dataimport/pub/report/2010/20082009financialreport_fr.pdf
			Privacy and Use of Data Statement: <a href="http://www.unaids.org/en/media/unaids/contentassets/documents/aboutunaids/workingwithunaids/UNAIDSPrivacy_useDataStatement_en.pdf">http://www.unaids.org/en/media/unaids/contentassets/documents/aboutunaids/workingwithunaids/UNAIDSPrivacy_useDataStatement_en.pdf</a>
			Déclaration de confidentialité et conditions d'utilisation des données: <a href="http://www.unaids.org/en/media/unaids/contentassets/documents/aboutunaids/workingwithunaids/UNAIDSPrivacyUseDataStatement_fr.pdf">http://www.unaids.org/en/media/unaids/contentassets/documents/aboutunaids/workingwithunaids/UNAIDSPrivacy UseDataStatement_fr.pdf</a>
			Declaración de privacidad y de uso de datos: <a href="http://www.unaids.org/en/media/unaids/contentassets/documents/aboutunaids/workingwithunaids/UNAIDSPrivacy_useDataStatement_es.pdf">http://www.unaids.org/en/media/unaids/contentassets/documents/aboutunaids/workingwithunaids/UNAIDSPrivacy_useDataStatement_es.pdf</a>
	A disclosure / access to information policy exists and is available	NOT MET	Privacy and Use of Data Statement: <a href="http://www.unaids.org/en/media/unaids/contentassets/documents/aboutunaids/workingwithunaids/UNAIDSPrivacyUseDataStatement_en.pdf">http://www.unaids.org/en/media/unaids/contentassets/documents/aboutunaids/workingwithunaids/UNAIDSPrivacy UseDataStatement_en.pdf</a>
	on the MO website		Déclaration de confidentialité et conditions d'utilisation des données: <a href="http://www.unaids.org/en/media/unaids/contentassets/documents/aboutunaids/workingwithunaids/UNAIDSPrivacy_useDataStatement_fr.pdf">http://www.unaids.org/en/media/unaids/contentassets/documents/aboutunaids/workingwithunaids/UNAIDSPrivacy_useDataStatement_fr.pdf</a>
			Declaración de privacidad y de uso de datos: <a href="http://www.unaids.org/en/media/unaids/contentassets/documents/aboutunaids/workingwithunaids/UNAIDSPrivacy_useDataStatement_es.pdf">http://www.unaids.org/en/media/unaids/contentassets/documents/aboutunaids/workingwithunaids/UNAIDSPrivacy_useDataStatement_es.pdf</a>
	Clear procedures exist	MET	Contact UNAIDS http://www.unaids.org/en/aboutunaids/contactunaids/
	to contact the MO and		Contacter l'ONUSIDA http://www.unaids.org/fr/aboutunaids/contactunaids/
	receive a timely reply.		Pongase en contacto con el UNOSIDA <a href="http://www.unaids.org/es/aboutunaids/contactunaids/">http://www.unaids.org/es/aboutunaids/contactunaids/</a>
	Overall Score MI 1.3	Strong	

KPI 2. The MO's corporate strategies and plans are focused on the achievement of results

Micro-Indicator	Criteria	Status	Document consulted (Title and Hyperlink if available)
2.1. The MOs organisation wide strategy is based on a clear definition of mandate.	The necessary periodic revisions of the MO mandate are made so it has continuing relevance.	MET	UNAIDS 2012-2015 Unified Budget, Results and Accountability Framework Part I: Overview <a href="http://www.unaids.org/en/media/unaids/contentassets/documents/pcb/2011/20110526_UBRAF%20Part%201_final_pdf">http://www.unaids.org/en/media/unaids/contentassets/documents/pcb/2011/20110526_UBRAF%20Part%201_final_pdf</a> 25th Meeting of the UNAIDS Programme Coordinating Board UNAIDS Second Independent Evaluation 2002-2008 Final Report <a href="http://data.unaids.org/pub/basedocument/2009/20091002_sie_final_report_en.pdf">http://data.unaids.org/pub/basedocument/2009/20091002_sie_final_report_en.pdf</a> Second Independent Evaluation of UNAIDS Implementation plan <a href="http://www.unaids.org/en/media/unaids/contentassets/dataimport/pub/basedocument/2010/20100317_sie_implementation_plan_en.pdf">http://www.unaids.org/en/media/unaids/contentassets/dataimport/pub/basedocument/2010/20100317_sie_implementation_plan_en.pdf</a> Second Independent Evaluation of UNAIDS: Progress Report on Implementation <a href="http://data.unaids.org/pub/BaseDocument/2010/pcbsieprogressreport_final_en.pdf">http://data.unaids.org/pub/BaseDocument/2010/pcbsieprogressreport_final_en.pdf</a> Second Independent Evaluation of UNAIDS Annex 2 Methodology <a href="http://data.unaids.org/pub/BaseDocument/2009/sie_final_report_annex_2_en.pdf">http://data.unaids.org/pub/BaseDocument/2009/sie_final_report_annex_2_en.pdf</a> The Governance Handbook (2010) <a href="http://www.unaids.org/en/media/unaids/contentassets/dataimport/pub/manual/2009/jc1682_governancehandbook_l_r_en.pdf">http://www.unaids.org/en/media/unaids/contentassets/dataimport/pub/manual/2009/jc1682_governancehandbook_l_r_en.pdf</a> ECOSOC Resolution 1994/24 Establishing UNAIDS: <a href="http://www.unaids.org/en/media/unaids/contentassets/dataimport/pub/externaldocument/1994/ecosoc_resolutionsestablishing_unaids_en.pdf">http://www.unaids.org/en/media/unaids/contentassets/dataimport/pub/externaldocument/1994/ecosoc_resolutionsestablishing_unaids_en.pdf</a>
	The organisational strategic plan articulates goals & focus priorities.	MET	2011-2015 Strategy 'Getting to Zero': http://www.unaids.org/en/media/unaids/contentassets/documents/unaidspublication/2010/20101221_JC2034E_UN AIDS-Strategy_en.pdf 23rd Meeting of the Programme Coordinating Board-2007-2011 Strategic Framework for UNAIDS support to countries' efforts to move towards universal access to prevention, treatment, care and support: http://data.unaids.org/pub/InformationNote/2008/20081031_strategicframework_final_en.pdf
	The organisational strategic plan gives a clear indication of how the MO will implement the mandate in a	MET	See above

Micro-Indicator	Criteria	Status	Document consulted (Title and Hyperlink if available)
	certain period.		
	(If criteria two and three are met) there is an implicit link between these goals and focus priorities to the organisation's mandate/articles of agreement.	MET	ECOSOC Resolution 1994/24 Establishing UNAIDS: http://www.unaids.org/en/media/unaids/contentassets/dataimport/pub/externaldocument/1994/ecosoc_resolutions_establishing_unaids_en.pdf 2011-2015 Strategy 'Getting to Zero': http://www.unaids.org/en/media/unaids/contentassets/documents/unaidspublication/2010/20101221_JC2034E_UN_AIDS-Strategy_en.pdf
	(If criteria two and three are met) there is an explicit link between these goals and focus priorities to the organisation's mandate/articles of agreement.	MET	ECOSOC Resolution 1994/24 Establishing UNAIDS: http://www.unaids.org/en/media/unaids/contentassets/dataimport/pub/externaldocument/1994/ecosoc_resolutions_establishing_unaids_en.pdf  2011-2015 Strategy 'Getting to Zero': http://www.unaids.org/en/media/unaids/contentassets/documents/unaidspublication/2010/20101221_JC2034E_UN_AIDS-Strategy_en.pdf
Overall Score MI 2	.1	Strong	

Micro-Indicator	Criteria	Status	Document consulted (Title and Hyperlink if available)
2.2. The MO's institutional architecture is suited to its mandate and the achievement of results	A clear definition of the organisational structure and division of labour exists	MET	Consolidated Guidance Note 2010 http://www.unaids.org/en/media/unaids/contentassets/documents/unaidspublication/2011/JC2063 DivisionOfLabou r_en.pdf Second Guidance Paper Joint UN programmes and teams on AIDS http://data.unaids.org/pub/Manual/2008/jc1512_second_guidance_paper_en.pdf Summary Division of Labour Guidance Note http://www.unaids.org/en/media/unaids/contentassets/documents/document/2011/20110304_DoL_GuidanceNote Summary_en.pdf United Nations Resolution 1994/24 Economic and Social Council

Micro-Indicator	Criteria	Status	Document consulted (Title and Hyperlink if available)
			http://www.unaids.org/en/media/unaids/contentassets/dataimport/pub/externaldocument/1994/ecosoc_resolutions_establishing_unaids_en.pdf
	A clear definition of results to be achieved by all members exists	MET	28th Meeting of the UNAIDS Programme Coordinating Board UNAIDS 2012-2015 Unified Budget, Results and Accountability Framework Part II: Results, accountability and budget matrix  http://www.unaids.org/en/media/unaids/contentassets/documents/pcb/2011/20110511 UBRAF%20Part%202_final_en.pdf Consolidated Guidance Note 2010  http://www.unaids.org/en/media/unaids/contentassets/documents/unaidspublication/2011/JC2063_DivisionOfLabour_en.pdf 24th Meeting of the UNAIDS Programme Coordinating Board 2010-2011 Performance Monitoring Framework  http://www.unaids.org/en/media/unaids/contentassets/dataimport/pub/informationnote/2009/20090515_201011ubw_pmf_final_en.pdf
	A system exists for vertical and horizontal interaction of members at various levels (e.g. global, regional, national).	MET	Consolidated Guidance Note 2010 <a href="http://www.unaids.org/en/media/unaids/contentassets/documents/unaidspublication/2011/JC2063">http://www.unaids.org/en/media/unaids/contentassets/documents/unaidspublication/2011/JC2063</a> DivisionOfLabou  r en.pdf
	Sufficient resources exist for the achievement of results.	MET	30th Meeting of the UNAIDS Programme Coordinating Board Financial report and audited financial statements for the financial period 1 January 2010 to 31 December 2011 Internal document 30th Meeting of the UNAIDS Programme Coordinating Board Interim financial management update for the 2012–2013 biennium for the period 1 January 2012 to 31 March 2012 http://www.unaids.org/en/media/unaids/contentassets/documents/pcb/2012/20120510 Interim Fin MGT update en.pdf 25th Meeting of the UNAIDS Programme Coordinating Board UNAIDS Second Independent Evaluation 2002-2008 Final Report http://data.unaids.org/pub/basedocument/2009/20091002_sie_final_report_en.pdf
	A functioning accountability	MET	30th Meeting of the UNAIDS Programme Coordinating Board Report by the Committee of Cosponsoring Organisations

Micro-Indicator	Criteria	Status	Document consulted (Title and Hyperlink if available)
	mechanism to ensure the achievement of results exists.		http://www.unaids.org/en/media/unaids/contentassets/documents/pcb/2012/20120523 ReportCCO REV en.pdf Consolidated Guidance Note 2010 http://www.unaids.org/en/media/unaids/contentassets/documents/unaidspublication/2011/JC2063 DivisionOfLabou r en.pdf UNAIDS 2012-2015 Unified Budget, Results and Accountability Framework Part I: Overview http://www.unaids.org/en/media/unaids/contentassets/documents/pcb/2011/20110526 UBRAF%20Part%201 final.pdf 28th Meeting of the UNAIDS Programme Coordinating Board UNAIDS 2012-2015 Unified Budget, Results and Accountability Framework Part II: Results, accountability and budget matrix
			http://www.unaids.org/en/media/unaids/contentassets/documents/pcb/2011/20110511 UBRAF%20Part%202 final en.pdf
Overall Score MI 2.	.2	Strong	

Micro-Indicator	Criteria	Status	Document consulted (Title and Hyperlink if available)
2.3 The MO promotes an organisation-wide policy on results management	An organisation-wide policy, strategy, framework, or plan that describes the nature and role of results based management (RBM) and/or management for development results (MfDR) in the organisation is corporately approved (alternatively, the approach to RBM/MfDR may be described in the context of a strategic plan and further operationalised	MET	UNAIDS 2012-2015 Unified Budget, Results and Accountability Framework Part I: Overview <a href="http://www.unaids.org/en/media/unaids/contentassets/documents/pcb/2011/20110526">http://www.unaids.org/en/media/unaids/contentassets/documents/pcb/2011/20110526</a> UBRAF%20Part%201 final. pdf 28th Meeting of the UNAIDS Programme Coordinating Board UNAIDS 2012-2015 Unified Budget, Results and Accountability Framework Part II: Results, accountability and budget matrix <a href="http://www.unaids.org/en/media/unaids/contentassets/documents/pcb/2011/20110511">http://www.unaids.org/en/media/unaids/contentassets/documents/pcb/2011/20110511</a> UBRAF%20Part%202 finalen.pdf Planning for Results UNAIDS Secretariat Workplanning, Monitoring and Reporting Guidelines Internal document 2007-2011 Strategic Framework for UNAIDS support to countries' efforts to move towards Universal Access to HIV prevention, treatment, care and support <a href="http://www.unaids.org/en/media/unaids/contentassets/dataimport/pub/informationnote/2008/20081031_strategicframework_final_en.pdf">http://www.unaids.org/en/media/unaids/contentassets/dataimport/pub/informationnote/2008/20081031_strategicframework_final_en.pdf</a> 26th Meeting of the UNAIDS Programme Coordinating Board 2008-2009 Unified Budget and Workplan Report Technical Supplement

Micro-Indicator	Criteria	Status	Document consulted (Title and Hyperlink if available)
	through other documents).		http://www.unaids.org/en/media/unaids/contentassets/documents/programmes/20100608 20082009ubwreport crp_final_en.pdf 26thMeeting of the UNAIDS Programme Coordinating Board The Unified Budget and Workplan Synthesis Report for 2008-2009 http://www.unaids.org/en/media/unaids/contentassets/dataimport/pub/basedocument/2010/20100524_ubw_200820 09_synthesisreport_en.pdf Update on indicators, monitoring and evaluation of the 2012-2015 Unified Budget, Results and Accountability Framework (UBRAF) http://www.unaids.org/en/media/unaids/contentassets/documents/pcb/2012/20120514 IndicatorsMEUpdates_en.pdf 24th Meeting of the UNAIDS Programme Coordinating Board UNAIDS Performance Monitoring Report for 2008 http://www.unaids.org/en/media/unaids/contentassets/dataimport/pub/informationnote/2009/20090515_2008_performance_report_final_en.pdf 2008-2009 Unified Budget and Workplan Performance Monitoring and Evaluation Framework http://www.unaids.org/en/media/unaids/contentassets/dataimport/pub/report/2007/20071112_item3_performance_monitoring_final_en.pdf 24th Meeting of the UNAIDS Programme Coordinating Board 2010-2011 Performance Monitoring Framework http://www.unaids.org/en/media/unaids/contentassets/documents/aboutunaids/programmecoordinatingboard/subcommittee/20090515_201011ubw_pmf_final_en.pdf Results-Based Management Handbook: Strengthening RBM harmonization for improved development results (http://www.un.cv/files/UNDG%20RBM%20Handbook.pdf)
	The MO has guidelines on RBM/MfDR, either in hard copies or online.	MET	UNAIDS 2012-2015 Unified Budget, Results and Accountability Framework Part I: Overview <a href="http://www.unaids.org/en/media/unaids/contentassets/documents/pcb/2011/20110526">http://www.unaids.org/en/media/unaids/contentassets/documents/pcb/2011/20110526</a> UBRAF%20Part%201 final. <a href="mailto:pdf">pdf</a> 28th Meeting of the UNAIDS Programme Coordinating Board  UNAIDS 2012-2015 Unified Budget, Results and Accountability Framework Part II: Results, accountability and budget matrix <a href="http://www.unaids.org/en/media/unaids/contentassets/documents/pcb/2011/20110511">http://www.unaids.org/en/media/unaids/contentassets/documents/pcb/2011/20110511</a> UBRAF%20Part%202 finalen.pdf  Planning for Results UNAIDS Secretariat Workplanning, Monitoring and Reporting Guidelines  Internal document

Micro-Indicator	Criteria	Status	Document consulted (Title and Hyperlink if available)
			Development of the new 2012-2015 Unified Budget and Accountability Framework Country and Regional inputs - Guidance note Internal document
	The MO provides opportunities for capacity building of staff on RBM/MfDR	MET - improvement	People Development and Performance Policy and Guidelines for the UNAIDS Secretariat Internal document
	There is evidence (e.g. in the policy itself, in the MO's general reform agenda, etc.) that the MO reviews its policy on RBM/MfDR to ensure its adequate implementation.	MET	25th Meeting of the UNAIDS Programme Coordinating Board UNAIDS Response to the Report of the Second Independent Evaluation of UNAIDS <a href="http://data.unaids.org/pub/informationnote/2009/20091030">http://data.unaids.org/pub/informationnote/2009/20091030</a> unaids sie response final en.pdf 27th Meeting of the UNAIDS Programme Coordinating Board Follow up to the Second Independent Evaluation of UNAIDS: Progress Report on Implementation <a href="http://www.unaids.org/en/media/unaids/contentassets/documents/pcb/2010/pcb27">http://www.unaids.org/en/media/unaids/contentassets/documents/pcb/2010/pcb27</a> sie progress report en.pdf Planning for Results UNAIDS Secretariat Workplanning, Monitoring and Reporting Guidelines Internal document Guidelines for UNAIDS Secretariat Country Programme Assessments An introduction, methodology and tool-set for assessing the relevance, effectiveness and efficiency of UNAIDS Secretariat Country Programmes Internal document
	There is evidence that the MO holds its partners accountable for results-based management (e.g. proposal and report formats require results-based formulations)	NOT MET	UNAIDS Division of Labour-Consolidated Guidance Note 2010: <a href="http://www.unaids.org/en/media/unaids/contentassets/documents/unaidspublication/2011/JC2063">http://www.unaids.org/en/media/unaids/contentassets/documents/unaidspublication/2011/JC2063</a> DivisionOfLabou r_en.pdf  30th Meeting of the UNAIDS Programme Coordinating Board  Report by the Committee of Cosponsoring Organisations <a href="http://www.unaids.org/en/media/unaids/contentassets/documents/pcb/2012/20120523">http://www.unaids.org/en/media/unaids/contentassets/documents/pcb/2012/20120523</a> ReportCCO REV en.pdf  28th Meeting of the UNAIDS Programme Coordinating Board  Report of the Committee of Cosponsoring Organisations  « 84 - CCO report final - 23.05.2011»  UNAIDS 2012-2015 Unified Budget, Results and Accountability Framework Part I: Overview <a href="http://www.unaids.org/en/media/unaids/contentassets/documents/pcb/2011/20110526">http://www.unaids.org/en/media/unaids/contentassets/documents/pcb/2011/20110526</a> UBRAF%20Part%201 final.

Micro-Indicator	Criteria	Status	Document consulted (Title and Hyperlink if available)
			28th Meeting of the UNAIDS Programme Coordinating Board UNAIDS 2012-2015 Unified Budget, Results and Accountability Framework Part II: Results, accountability and
			budget matrix
			http://www.unaids.org/en/media/unaids/contentassets/documents/pcb/2011/20110511 UBRAF%20Part%202 final en.pdf
			28th Meeting of the UNAIDS Programme Coordinating Board
			UNAIDS performance monitoring report 2010
			« 50 - Performance Monitoring Report final - 07.06.2011»
			Second Guidance Paper
			Joint UN programmes and teams on AIDS
			http://data.unaids.org/pub/Manual/2008/jc1512 second guidance paper en.pdf
			UNAIDS 2012-2015 Unified Budget, Results & Accountability Framework:
			http://www.unaids.org/en/media/unaids/contentassets/documents/pcb/2011/12/20111215_29th%20PCB%20UBRA F%20matrix.pdf
Overall Score MI 2.	3	Strong	

Micro-Indicator	Criteria	Status	Document consulted (Title and Hyperlink if available)
2.4 Organisation wide plans and strategies contain frameworks of expected management and development results	A corporate management results framework (MRF) exists, either contained within the strategic plan or as a separate document which is referred to by the strategic plan.	MET	UNAIDS 2012-2015 Unified Budget, Results and Accountability Framework Part I: Overview <a href="http://www.unaids.org/en/media/unaids/contentassets/documents/pcb/2011/20110526">http://www.unaids.org/en/media/unaids/contentassets/documents/pcb/2011/20110526</a> UBRAF%20Part%201 final. <a href="mailto:pdf">pdf</a> 28th Meeting of the UNAIDS Programme Coordinating Board  UNAIDS 2012-2015 Unified Budget, Results and Accountability Framework Part II: Results, accountability and budget matrix <a href="http://www.unaids.org/en/media/unaids/contentassets/documents/pcb/2011/20110511_UBRAF%20Part%202_final_en.pdf">http://www.unaids.org/en/media/unaids/contentassets/documents/pcb/2011/20110511_UBRAF%20Part%202_final_en.pdf</a>
	A development results framework (DRF) exists, either contained within the strategic plan or as a separate document which is referred to by the	MET	See above

Micro-Indicator	Criteria	Status	Document consulted (Title and Hyperlink if available)
	strategic plan.		
	(If either first or second criterion met) at least one results framework (MRF or DRF) contains both statements of outputs and expected outcomes.	MET	See above
	(If third criterion met) in the same results framework as #3, all statements of results are appropriate to their results level (i.e., what are called outputs are actually outputs; what are called outcomes are actually outcomes).	Not MET	See above
	(If most above criteria met) all above criteria are met for both MRF and DRF.	Not met	
Overall Score MI 2.	Overall Score MI 2.4		

Micro-Indicator	Criteria	Status	Document consulted (Title and Hyperlink if available)
2.5. Results frameworks have causal links from outputs through to impacts / final outcomes	At least one results framework exists at the organisation-wide level (i.e., MRF and/or DRF).	MET	UNAIDS 2012-2015 Unified Budget, Results and Accountability Framework Part I: Overview <a href="http://www.unaids.org/en/media/unaids/contentassets/documents/pcb/2011/20110526">http://www.unaids.org/en/media/unaids/contentassets/documents/pcb/2011/20110526</a> UBRAF%20Part%201 final. <a href="pdf">pdf</a> 28th Meeting of the UNAIDS Programme Coordinating Board  UNAIDS 2012-2015 Unified Budget, Results and Accountability Framework Part II: Results, accountability and budget matrix <a href="http://www.unaids.org/en/media/unaids/contentassets/documents/pcb/2011/20110511_UBRAF%20Part%202_final">http://www.unaids.org/en/media/unaids/contentassets/documents/pcb/2011/20110511_UBRAF%20Part%202_final</a>

Micro-Indicator	Criteria	Status	Document consulted (Title and Hyperlink if available)
			<u>en.pdf</u>
	(If first criterion is met) there is either an implicit or explicit	MET	28th Meeting of the UNAIDS Programme Coordinating Board UNAIDS 2012-2015 Unified Budget, Results and Accountability Framework Part II: Results, accountability and budget matrix
	description in the DRF (or in the strategic plan) of the results		http://www.unaids.org/en/media/unaids/contentassets/documents/pcb/2011/20110511_UBRAF%20Part%202_final_en.pdf
	chain – that is, how the		24th Meeting of the UNAIDS Programme Coordinating Board
	outputs in the results framework(s) are		UNAIDS 2010-2011 Unified Budget and Workplan
	linked to the expected		http://data.unaids.org/pub/InformationNote/2009/20090515_20102011_ubw_final_en.pdf
	outcomes.		2011-2015 Strategy 'Getting to Zero': <a href="http://www.unaids.org/en/media/unaids/contentassets/documents/unaidspublication/2010/20101221_JC2034E_UN_AIDS-Strategy_en.pdf">http://www.unaids.org/en/media/unaids/contentassets/documents/unaidspublication/2010/20101221_JC2034E_UN_AIDS-Strategy_en.pdf</a>
	In the DRF, there is a	and logical ession from mes to impact.  It three criteria et) there is either plicit or explicit iption in the MRF results chain at vel of outputs	UNAIDS 2012-2015 Unified Budget, Results and Accountability Framework Part I: Overview
	clear and logical progression from outcomes to impact.		http://www.unaids.org/en/media/unaids/contentassets/documents/pcb/2011/20110526_UBRAF%20Part%201_final.pdf  28th Meeting of the UNAIDS Programme Coordinating Board
			UNAIDS 2012-2015 Unified Budget, Results and Accountability Framework Part II: Results, accountability and budget matrix
			http://www.unaids.org/en/media/unaids/contentassets/documents/pcb/2011/20110511_UBRAF%20Part%202_final_en.pdf
			24th Meeting of the UNAIDS Programme Coordinating Board
			UNAIDS 2010-2011 Unified Budget and Workplan
			http://data.unaids.org/pub/InformationNote/2009/20090515 20102011 ubw final en.pdf
	(If first three criteria are met) there is either an implicit or explicit description in the MRF of the results chain at the level of outputs and outcome.		2011-2015 Strategy 'Getting to Zero': http://www.unaids.org/en/media/unaids/contentassets/documents/unaidspublication/2010/20101221_JC2034E_UN_AIDS-Strategy_en.pdf
			UNAIDS 2012-2015 Unified Budget, Results and Accountability Framework Part I: Overview
			http://www.unaids.org/en/media/unaids/contentassets/documents/pcb/2011/20110526_UBRAF%20Part%201_final.pdf
			28th Meeting of the UNAIDS Programme Coordinating Board
			UNAIDS 2012-2015 Unified Budget, Results and Accountability Framework Part II: Results, accountability and budget matrix
			http://www.unaids.org/en/media/unaids/contentassets/documents/pcb/2011/20110511 UBRAF%20Part%202 final

Micro-Indicator	Criteria	Status	Document consulted (Title and Hyperlink if available)
			<u>en.pdf</u>
	(If first four criteria are met) there is a clear and logical progression from outcomes to impact in the MRF.	MET	
	Overall Score MI 2.5	Strong	

Micro-Indicator	Criteria	Status	Document consulted (Title and Hyperlink if available)
2.6. Standard performance indicators included in organisation-wide plans and strategies at a delivery (output) and development results level	A development results framework exists at the organisation-wide level and contains adequate performance indicators at both the output and outcome levels.	NOT MET	UNAIDS 2012-2015 Unified Budget, Results and Accountability Framework Part I: Overview <a href="http://www.unaids.org/en/media/unaids/contentassets/documents/pcb/2011/20110526">http://www.unaids.org/en/media/unaids/contentassets/documents/pcb/2011/20110526</a> UBRAF%20Part%201 final. pdf 28th Meeting of the UNAIDS Programme Coordinating Board UNAIDS 2012-2015 Unified Budget, Results and Accountability Framework Part II: Results, accountability and budget matrix <a href="http://www.unaids.org/en/media/unaids/contentassets/documents/pcb/2011/20110511">http://www.unaids.org/en/media/unaids/contentassets/documents/pcb/2011/20110511</a> UBRAF%20Part%202 final en.pdf 2012-2015 UBRAF — Appendix 3 Results and Accountability Matrix <a href="http://www.unaids.org/en/media/unaids/contentassets/documents/document/2011/ubraf/Appendix3 ResultsAccountabilityMatrix 12042011.pdf">http://www.unaids.org/en/media/unaids/contentassets/documents/document/2011/ubraf/Appendix3 ResultsAccountabilityMatrix 12042011.pdf</a> 30th Meeting of the UNAIDS Programme Coordinating Board Update on indicators, monitoring and evaluation of the 2012-2015 Unified Budget, Results and Accountability Framework (UBRAF) <a href="http://www.unaids.org/en/media/unaids/contentassets/documents/pcb/2012/20120514">http://www.unaids.org/en/media/unaids/contentassets/documents/pcb/2012/20120514</a> IndicatorsMEUpdates en.p <a href="http://www.unaids.org/en/media/unaids/contentassets/documents/aboutunaids/programmecoordinatingboard/subcommittee/20090515 201011ubw pmf final en.pdf">http://www.unaids.org/en/media/unaids/contentassets/documents/aboutunaids/programmecoordinatingboard/subcommittee/20090515 201011ubw pmf final en.pdf</a> 30th Meeting of the UNAIDS Programme Coordinating Board Technical Supplement UNAIDS performance monitoring report 2010-2011

Micro-Indicator	Criteria	Status	Document consulted (Title and Hyperlink if available)
			http://www.unaids.org/en/media/unaids/contentassets/documents/pcb/2012/20120515 CRP1 UBW%202010-11_PMR_Supplement_en.pdf
	In the DRF, more than half of the performance indicators are relevant to the results they are associated with in the framework(s).	MET	UNAIDS 2012-2015 Unified Budget, Results and Accountability Framework Part I: Overview <a href="http://www.unaids.org/en/media/unaids/contentassets/documents/pcb/2011/20110526">http://www.unaids.org/en/media/unaids/contentassets/documents/pcb/2011/20110526</a> UBRAF%20Part%201 final. pdf  28th Meeting of the UNAIDS Programme Coordinating Board  UNAIDS 2012-2015 Unified Budget, Results and Accountability Framework Part II: Results, accountability and budget matrix <a href="http://www.unaids.org/en/media/unaids/contentassets/documents/pcb/2011/20110511_UBRAF%20Part%202_final_en.pdf">http://www.unaids.org/en/media/unaids/contentassets/documents/pcb/2011/20110511_UBRAF%20Part%202_final_en.pdf</a>
	In the DRF, more than half of the performance indicators are clear (i.e. it is clear what is to be measured).	NOT MET	See above
	In the DRF, more than half of all indicators (most likely at the outcome level) include targets with clear dates for achievement.	NOT MET	See above
	(All above criteria met) in both an MRF and DRF.	NOT MET	See above
	Overall Score MI 2.6 WEAK		

KPI 3. The MO maintains focus on the cross-cutting priorities identified in its strategic framework, and/or based on its mandate and international commitments

Micro-Indicator	Criteria	Status	Document consulted (Title and Hyperlink if available)
3.1. Gender equality	The organisation has developed a policy or strategic framework on the mainstreaming of gender.	MET	Agenda for Accelerated Country Action for Women, Girls, Gender Equality and HIV Operational plan for UNAIDS Action Framework: addressing women, girls, gender equality and HIV <a href="http://www.unfpa.org/hiv/docs/unaids_operationalplan.pdf">http://www.unfpa.org/hiv/docs/unaids_operationalplan.pdf</a> 25th Meeting of the UNAIDS Programme Coordinating Board UNAIDS Second Independent Evaluation 2002-2008 Final Report <a href="http://data.unaids.org/pub/basedocument/2009/20091002_sie_final_report_en.pdf">http://data.unaids.org/pub/basedocument/2009/20091002_sie_final_report_en.pdf</a> 2011-2015 Strategy 'Getting to Zero': <a href="http://www.unaids.org/en/media/unaids/contentassets/documents/unaidspublication/2010/20101221_JC2034E_UN_AIDS-Strategy_en.pdf">http://www.unaids.org/en/media/unaids/contentassets/documents/unaidspublication/2010/20101221_JC2034E_UN_AIDS-Strategy_en.pdf</a>
	The organisation has clearly defined roles and responsibilities with regard to the mainstreaming of gender.	MET	Agenda for Accelerated Country Action for Women, Girls, Gender Equality and HIV Operational plan for UNAIDS Action Framework: addressing women, girls, gender equality and HIV <a href="http://www.unfpa.org/hiv/docs/unaids_operationalplan.pdf">http://www.unfpa.org/hiv/docs/unaids_operationalplan.pdf</a> 28th Meeting of the UNAIDS Programme Coordinating Board UNAIDS 2012-2015 Unified Budget, Results and Accountability Framework Part I: Overview <a href="http://www.unaids.org/en/media/unaids/contentassets/documents/pcb/2011/20110526_UBRAF%20Part%201_final.pdf">http://www.unaids.org/en/media/unaids/contentassets/documents/pcb/2011/20110526_UBRAF%20Part%201_final.pdf</a> 28th Meeting of the UNAIDS Programme Coordinating Board UNAIDS 2012-2015 Unified Budget, Results and Accountability Framework Part II: Results, accountability and budget matrix <a href="http://www.unaids.org/en/media/unaids/contentassets/documents/pcb/2011/20110511_UBRAF%20Part%202_finalen.pdf">http://www.unaids.org/en/media/unaids/contentassets/documents/pcb/2011/20110511_UBRAF%20Part%202_finalen.pdf</a>
	The organisation has carried out an expenditure review/costing and budgetary allocation for the implementation of mainstreaming activities.	NOT MET	Agenda for Accelerated Country Action for Women, Girls, Gender Equality and HIV Operational plan for UNAIDS Action Framework: addressing women, girls, gender equality and HIV <a href="http://www.unfpa.org/hiv/docs/unaids_operationalplan.pdf">http://www.unfpa.org/hiv/docs/unaids_operationalplan.pdf</a>
	The organisation has functioning systems (organisational and	MET	Agenda for Accelerated Country Action for Women, Girls, Gender Equality and HIV Operational plan for UNAIDS Action Framework: addressing women, girls, gender equality and HIV

Micro-Indicator	Criteria	Status	Document consulted (Title and Hyperlink if available)
	programmatic) and relevant capacities (e.g. planning, human resources, budgeting, etc.) to ensure effective mainstreaming.		http://www.unfpa.org/hiv/docs/unaids_operationalplan.pdf  UNAIDS Second Independent_evaluation 2002-2008 Country Visit to Vietnam  http://data.unaids.org/pub/BaseDocument/2009/20090515_sie_countrysummaryreport_vietnam_en.pdf  25th Meeting of the UNAIDS Programme Coordinating Board  UNAIDS Second Independent Evaluation 2002-2008 Final Report  http://data.unaids.org/pub/basedocument/2009/20091002_sie_final_report_en.pdf
	The organisation has defined accountability mechanisms, both programmatic and operational, to ensure monitoring and continuous improvement of mainstreaming efforts.	MET	Scorecard on Gender Equality in National HIV Responses  Documenting Country Achievement and the Engagement of Partners under the UNAIDS Agenda for Women, Girls, Gender Equality and HIV  Internal document  Agenda for Accelerated Country Action for Women, Girls, Gender Equality and HIV  Operational plan for UNAIDS Action Framework: addressing women, girls, gender equality and HIV <a href="http://www.unfpa.org/hiv/docs/unaids_operationalplan.pdf">http://www.unfpa.org/hiv/docs/unaids_operationalplan.pdf</a> 25th Meeting of the UNAIDS Programme Coordinating Board  UNAIDS Second Independent Evaluation 2002-2008 Final Report <a href="http://data.unaids.org/pub/basedocument/2009/20091002">http://data.unaids.org/pub/basedocument/2009/20091002</a> sie final report en.pdf
	Overall Score MI 3.1	STRONG	

Micro-Indicator	Criteria	Status	Document consulted (Title and Hyperlink if available)
3.2 Environmental policy and environmental assessment practices	The organisation has undertaken a situation analysis and planning related to the mainstreaming of environmental issues.	NOT MET	
	The organisation has clearly defined roles and responsibilities with regard to the mainstreaming of environmental issues.	NOT MET	

Micro-Indicator	Criteria	Status	Document consulted (Title and Hyperlink if available)
	The organisation has carried out an expenditure review/costing and budgetary allocation for the implementation of mainstreaming activities.	NOT MET	
	The organisation has integrated institutional systems and associated capacities (e.g. policy, planning, human resources, budgeting, etc.) to ensure effective mainstreaming.	NOT MET	
	The organisation has defined accountability mechanisms to ensure monitoring and continuous improvement of mainstreaming efforts (feedback loops).	NOT MET	
	Overall Score MI 3.2	VERY WEAK	

Micro-Indicator	Criteria	Status	Document consulted (Title and Hyperlink if available)
3.3 Good Governance	The organisation-wide strategic plan identifies good governance as a cross-cutting priority or focus area.	MET	2011-2015 Strategy 'Getting to Zero': http://www.unaids.org/en/media/unaids/contentassets/documents/unaidspublication/2010/20101221_JC2034E_UN_AIDS-Strategy_en.pdf
	(If the first criterion is	MET	2011-2015 Strategy 'Getting to Zero':

Micro-Indicator	Criteria	Status	Document consulted (Title and Hyperlink if available)
	met) the organisation has defined results related to good governance principles either in the organisation-wide strategic plan or in a separate policy document.		http://www.unaids.org/en/media/unaids/contentassets/documents/unaidspublication/2010/20101221 JC2034E UN AIDS-Strategy_en.pdf  28th Meeting of the UNAIDS Programme Coordinating Board  UNAIDS 2012-2015 Unified Budget, Results and Accountability Framework Part I: Overview  http://www.unaids.org/en/media/unaids/contentassets/documents/pcb/2011/20110526_UBRAF%20Part%201_final.pdf  28th Meeting of the UNAIDS Programme Coordinating Board  UNAIDS 2012-2015 Unified Budget, Results and Accountability Framework Part II: Results, accountability and budget matrix  http://www.unaids.org/en/media/unaids/contentassets/documents/pcb/2011/20110511_UBRAF%20Part%202_final_en.pdf
	The organisation has a separate policy or strategy that describes how it promotes good governance in its programming.	MET	"Three Ones" key principles "Coordination of National Responses to HIV/AIDS" / Guiding principles for national authorities and their partners <a href="http://data.unaids.org/una-docs/three-ones-keyprinciples-en.pdf">http://data.unaids.org/una-docs/three-ones-keyprinciples-en.pdf</a>
	There is evidence that the organisation supports good governance activities through the allocation of resources (financial, human, etc) as part of its programming(in reports to the Board, evaluations, etc.)	MET	28th Meeting of the UNAIDS Programme Coordinating Board UNAIDS 2012-2015 Unified Budget, Results and Accountability Framework Part II: Results, accountability and budget matrix <a href="http://www.unaids.org/en/media/unaids/contentassets/documents/pcb/2011/20110511">http://www.unaids.org/en/media/unaids/contentassets/documents/pcb/2011/20110511</a> UBRAF%20Part%202 final en.pdf
	An organisation-wide evaluation or review has been undertaken that documents progress in implementing the commitment to promoting good governance	MET	PCB Task Force on SIE Follow-up related to all Aspects of Governance Summary Report <a href="http://www.unaids.org/en/media/unaids/contentassets/dataimport/pub/agenda/2010/20100225">http://www.unaids.org/en/media/unaids/contentassets/dataimport/pub/agenda/2010/20100225</a> pcb tf mtg1 nfr en .pdf

Micro-Indicator	Criteria	Status	Document consulted (Title and Hyperlink if available)
Overall Score MI 3.3		Very strong	

Micro-Indicator	Criteria	Status	Document consulted (Title and Hyperlink if available)
3.4 Human rights-based approaches	The organisation has undertaken a situation analysis and planning related to the mainstreaming of human rights-based approaches.	MET	25th Meeting of the UNAIDS Programme Coordinating Board UNAIDS Second Independent Evaluation 2002-2008 Final Report  http://data.unaids.org/pub/basedocument/2009/20091002 sie final report en.pdf  The People Living with HIV Stigma Index; An index to measure the stigma and discrimination experienced by people living with HIV  User Guide Internal document 2011-2015 Strategy 'Getting to Zero': http://www.unaids.org/en/media/unaids/contentassets/documents/unaidspublication/2010/20101221_JC2034E_UN AIDS-Strategy_en.pdf
	The organisation has clearly defined roles and responsibilities with regard to the mainstreaming of human rights-based approaches.	MET	Issue paper for the Session: Possible Components of a UNAIDS Strategy on Human Rights Internal document 28th Meeting of the UNAIDS Programme Coordinating Board UNAIDS 2012-2015 Unified Budget, Results and Accountability Framework Part II: Results, accountability and budget matrix <a href="http://www.unaids.org/en/media/unaids/contentassets/documents/pcb/2011/20110511">http://www.unaids.org/en/media/unaids/contentassets/documents/pcb/2011/20110511</a> UBRAF%20Part%202 final <a href="mailto:en.pdf">en.pdf</a>
	The organisation has carried out an expenditure review/costing and budgetary allocation for the implementation of mainstreaming activities.	MET	25th Meeting of the UNAIDS Programme Coordinating Board UNAIDS Second Independent Evaluation 2002-2008 Final Report <a href="http://data.unaids.org/pub/basedocument/2009/20091002">http://data.unaids.org/pub/basedocument/2009/20091002</a> sie final report en.pdf Issue paper for the Session: Possible Components of a UNAIDS Strategy on Human Rights Internal document  A new investment framework for the global HIV response Internal document
	The organisation has integrated institutional systems and	MET	Issue paper for the Session: Possible Components of a UNAIDS Strategy on Human Rights Internal document

Micro-Indicator	Criteria	Status	Document consulted (Title and Hyperlink if available)
	associated capacities (e.g. policy, planning, human resources, budgeting, etc.) to ensure effective mainstreaming.		
	The organisation has defined accountability mechanisms to ensure monitoring and continuous improvement of mainstreaming efforts (feedback loops).	MET	See above
	Overall Score MI 3.4	Strong	

KPI 4. MO's country strategy is results-focused

Micro-Indicator	Criteria	Status	Document consulted (Title and Hyperlink if available)
4.1 Results frameworks that link results at project, programme, sector, and country levels	At least half of the countries surveyed have strategies that include statements of expected results articulated at output and outcome levels.	MET	Cambodia UCO Annual workplan 2012-2013 Internal document DRC UCO Annual workplan 2012-2013 Internal document Ghana UCO Annual workplan 2012-2013 Internal document Honduras UCO Annual workplan 2012-2013 Internal document Morocco UCO Annual workplan 2012-2013 Internal document Nigeria UCO Annual workplan 2012-2013 Internal document Nigeria UCO Annual workplan 2012-2013 Internal document Niger UCO Annual workplan 2012-2013

Micro-Indicator	Criteria	Status	Document consulted (Title and Hyperlink if available)
			Internal document Zimbabwe UCO Annual workplan 2012-2013 Internal document Cambodia - HIV/AIDS Joint Support Programme and Operational Plan and Budget 2011-2015 Internal document RDC - Plan Conjoint d'Appui des Nations Unies à la réponse nationale au VIH/SIDA 2010 – 2011 Internal document Ghana - Joint UN HIV and AIDS Program of Support (JUNPS) Internal document Honduras - Plan Conjunto sobre VIH y Sida 2010 Internal document Morocco - Plan d'appui des Nations Unies à la riposte nationale au sida 2007-2011 Internal document Nigeria - The United Nations Joint Programme of Support on HIV and AIDS 2009-2012 Internal document Niger - Programme Commun du Système des Nations Unies sur le VIH 2009-2013 Internal document Zimbabwe - ZUNDAF Joint Implementation Matrix 2012-2015 Internal document Proposed Working Mechanisms for Joint UN Teams on AIDS at Country Level
	(If first criterion met) in more than half of the country strategies, almost all statements of results are appropriate to their results level (i.e., what are called outputs are actually outputs; what are called outcomes are actually outcomes).	NOT MET	http://data.unaids.org/pub/Manual/2007/jc1325 jointu teams en.pdf  Same as above

Micro-Indicator	Criteria	Status	Document consulted (Title and Hyperlink if available)
	(If first criterion is met) more than half of the country strategies sampled explicitly link expected results of the MO's projects/programmes and/or initiatives to the MO's expected results at country level.	MET	Same as above
	(If first criterion is met) at least two of the country strategies sampled explicitly link expected results of the MO's sector strategies to the MO's expected results at country level.	NOT MET	Same as above
	(If all above criteria are met) all of the above criteria are met for all country strategies sampled.	NOT MET	Same as above
	Overall Score MI 4.1	Inadequate	

Micro-Indicator	Criteria	Status	Document consulted (Title and Hyperlink if available)
4.2 Frameworks include indicators at project, programme, sector, and country levels	More than half of the country strategies sampled have the following characteristics:  More than half of the performance indicators are adequate (i.e.	NOT MET	Cambodia UCO Annual workplan 2012-2013 Internal document DRC UCO Annual workplan 2012-2013 Internal document Ghana UCO Annual workplan 2012-2013 Internal document Honduras UCO Annual workplan 2012-2013

Micro-Indicator	Criteria	Status	Document consulted (Title and Hyperlink if available)
	provide a sufficient		Internal document
	basis to assess		Morocco UCO Annual workplan 2012-2013
	performance).		Internal document
			Nigeria UCO Annual workplan 2012-2013
			Internal document
			Niger UCO Annual workplan 2012-2013
			Internal document
			Zimbabwe UCO Annual workplan 2012-2013
			Internal document
			Cambodia - HIV/AIDS Joint Support Programme and Operational Plan and Budget 2011-2015
			Internal document
			RDC - Plan Conjoint d'Appui des Nations Unies à la réponse nationale au VIH/SIDA 2010 – 2011
			Internal document
			Ghana - Joint UN HIV and AIDS Program of Support (JUNPS)
			Internal document
			Honduras - Plan Conjunto sobre VIH y Sida 2010
			Internal document
			Morocco - Plan d'appui des Nations Unies à la riposte nationale au sida 2007-2011
			Internal document
			Nigeria - The United Nations Joint Programme of Support on HIV and AIDS 2009-2012
			Internal document
			Niger - Programme Commun du Système des Nations Unies sur le VIH 2009-2013
			Internal document
			Zimbabwe – ZUNDAF Joint Implementation Matrix 2012-2015
			Internal document
	More than half of the performance indicators are <i>relevant</i> to the results they are associated with in the country strategies.	NOT MET	Same as above
	More than half of the	NOT MET	Same as above

Micro-Indicator	Criteria	Status	Document consulted (Title and Hyperlink if available)
	performance indicators are <i>clear</i> (i.e. it is clear what is to be measured).		
	Data sources and data collection methods are appropriate for more than half of the performance indicators.	NOT MET	Same as above
	More than half of the performance indicators are monitorable (i.e. they have targets set for them, and the date(s) for target achievement is clear).	NOT MET	Same as above
	Overall Score MI 4.2	very weak	

Micro-Indicator	Criteria	Status	Document consulted (Title and Hyperlink if available)
4.3 Statements of expected results consistent with those in national development strategies and UNDAF as appropriate.	At least half of the country strategies sampled contain statements of expected results	MET	Cambodia UCO Annual workplan 2012-2013 Internal document DRC UCO Annual workplan 2012-2013 Internal document Ghana UCO Annual workplan 2012-2013 Internal document Honduras UCO Annual workplan 2012-2013 Internal document Morocco UCO Annual workplan 2012-2013 Internal document Nigeria UCO Annual workplan 2012-2013 Internal document Nigeria UCO Annual workplan 2012-2013 Internal document

Micro-Indicator	Criteria	Status	Document consulted (Title and Hyperlink if available)
			Niger UCO Annual workplan 2012-2013 Internal document Zimbabwe UCO Annual workplan 2012-2013 Internal document Cambodia - HIV/AIDS Joint Support Programme and Operational Plan and Budget 2011-2015 Internal document RDC - Plan Conjoint d'Appui des Nations Unies à la réponse nationale au VIH/SIDA 2010 – 2011 Internal document Ghana - Joint UN HIV and AIDS Program of Support (JUNPS) Internal document Honduras - Plan Conjunto sobre VIH y Sida 2010 Internal document Morocco - Plan d'appui des Nations Unies à la riposte nationale au sida 2007-2011 Internal document Nigeria - The United Nations Joint Programme of Support on HIV and AIDS 2009-2012 Internal document Niger - Programme Commun du Système des Nations Unies sur le VIH 2009-2013 Internal document Zimbabwe - ZUNDAF Joint Implementation Matrix 2012-2015 Internal document
	At least half of the country strategies contain reference to the country's national development strategies (e.g. PRSP) as applicable	MET	Same as above
	(If first two criteria are met) in at least half of the cases, the link between the MO's expected results and those identified in the national development	MET	Same as above

Micro-Indicator	Criteria	Status	Document consulted (Title and Hyperlink if available)
	strategies (e.g. PRSP) is implicit		
	(If all above criteria are met) at least half of the country strategies explicitly demonstrate how the MO's expected results are consistent with those in the national development strategies (e.g. PRSP)	MET	Same as above
	(If all above criteria are met) all above criteria are met for all country strategies sampled	NOT MET	Same as above
	Overall Score MI 4.3	Strong	

Micro-Indicator	Criteria	Status	Document consulted (Title and Hyperlink if available)
4.5 Results for cross-cutting thematic priorities are included in country level results frameworks - gender equality, environment, good governance, human rights-based approaches.	More than half of the country strategies sampled identify (at least briefly mention) at least two of the organisationally relevant cross-cutting themes (the same ones assessed in KPI 3)	MET	Cambodia UCO Annual workplan 2012-2013 Internal document DRC UCO Annual workplan 2012-2013 Internal document Ghana UCO Annual workplan 2012-2013 Internal document Honduras UCO Annual workplan 2012-2013 Internal document Morocco UCO Annual workplan 2012-2013 Internal document Nigeria UCO Annual workplan 2012-2013 Internal document Nigeria UCO Annual workplan 2012-2013 Internal document Niger UCO Annual workplan 2012-2013

Micro-Indicator	Criteria	Status	Document consulted (Title and Hyperlink if available)
			Internal document Zimbabwe UCO Annual workplan 2012-2013 Internal document Cambodia - HIV/AIDS Joint Support Programme and Operational Plan and Budget 2011-2015 Internal document RDC - Plan Conjoint d'Appui des Nations Unies à la réponse nationale au VIH/SIDA 2010 – 2011 Internal document Ghana - Joint UN HIV and AIDS Program of Support (JUNPS) Internal document Honduras - Plan Conjunto sobre VIH y Sida 2010 Internal document Morocco - Plan d'appui des Nations Unies à la riposte nationale au sida 2007-2011 Internal document Nigeria - The United Nations Joint Programme of Support on HIV and AIDS 2009-2012 Internal document Niger - Programme Commun du Système des Nations Unies sur le VIH 2009-2013 Internal document Zimbabwe – ZUNDAF Joint Implementation Matrix 2012-2015 Internal document
	More than half of the country strategies sampled identify (at least briefly mention) all of the key crosscutting themes for the organisation being assessed	Not MET	Same as above
	(If first criterion is met) more than half of country strategies sampled identify results that integrate at least two of the issues / themes, as relevant	MET	Same as above

Micro-Indicator	Criteria	Status	Document consulted (Title and Hyperlink if available)
	(If first criterion is met) more than half of the country strategies sampled provide evidence of strategies and approaches to address or apply the cross-cutting issue / theme.	NOT MET	Same as above
	(If first criterion met) all country strategies sampled meet criteria 2-4.	NOT MET	Same as above
	Overall Score MI 4.5	weak	

## QUADRANT II – OPERATIONAL MANAGEMENT

KPI 5. The MO makes transparent and predictable aid allocation decisions

Micro-Indicator	Criteria	Status)	Document consulted (Title and Hyperlink if available)
5.1 The MO's criteria for	A policy for the allocation of resources	MET	Report of the PCB Task Force on SIE Follow-Up Related to All Aspects of Governance (2010), http://data.unaids.org/pub/Report/2010/20100427 pcbsietaskforce final en.pdf
allocating	to country programmes exists		24th Meeting of the UNAIDS Programme Coordinating Board
funding are publicly	exists		UNAIDS 2010-2011 Unified Budget and Workplan
available.			http://data.unaids.org/pub/InformationNote/2009/20090515 20102011 ubw final en.pdf
			29th Meeting of the UNAIDS Programme Coordinating Board - Second Independent Evaluation of UNAIDS
			http://www.unaids.org/en/media/unaids/contentassets/documents/pcb/2011/12/20111122 PCB%2029%20SIE.pdf
			Mulitlateral AID Review: Assessment of the Joint United Nations Programme on HIV/AIDS (UNAIDS), February 2011: <a href="http://www.dfid.gov.uk/Documents/publications1/mar/UNAIDS.pdf">http://www.dfid.gov.uk/Documents/publications1/mar/UNAIDS.pdf</a>
			Joint United Nations Programme on HIV/AIDS (UNAIDS) Response to the UK Multilateral Aid Review March 2011, Strategic and Performance Management section: <a href="http://www.dfid.gov.uk/Documents/MAR/unaids-response.pdf">http://www.dfid.gov.uk/Documents/MAR/unaids-response.pdf</a>
			UNAIDS 2012-2015 Unified Budget, Results & Accountability Framework, p. 37 and 38: http://www.unaids.org/en/media/unaids/contentassets/documents/pcb/2011/12/20111215_29th%20PCB%20UBRAF%20matrix.pdf
	The policy is reviewed on at least a 5-year cycle.	MET	28th Meeting of the UNAIDS Programme Coordinating Board
			UNAIDS 2012-2015 Unified Budget, Results and Accountability Framework Part I: Overview
			http://www.unaids.org/en/media/unaids/contentassets/documents/pcb/2011/20110526_UBRAF%20Part%201_final.pdf
			28th Meeting of the UNAIDS Programme Coordinating Board
			UNAIDS 2012-2015 Unified Budget, Results and Accountability Framework Part II: Results, accountability and budget matrix
			http://www.unaids.org/en/media/unaids/contentassets/documents/pcb/2011/20110511_UBRAF%20Part%202_final_en.pdf
	There is evidence of the application of this policy.	MET	Same as above
	The policy is available on the agency's public website	MET	Same as above
	The policy is available in more than one of the	MET	Same as above

Micro-Indicator	Criteria	Status)	Document consulted (Title and Hyperlink if available)
	UN official languages.		
	Overall Score MI 5.1	Strong	

Micro-Indicator	Criteria	Status	Document consulted (Title and Hyperlink if available)
5.3 Planned resources (financial / technical cooperation, etc) are released according to agreed schedules (inyear).	Evidence of improved predictability in scheduling	MET	30th Meeting of the UNAIDS Programme Coordinating Board Interim financial management update for the 2012–2013 biennium for the period 1 January 2012 to 31 March 2012  http://www.unaids.org/en/media/unaids/contentassets/documents/pcb/2012/20120510 Interim Fin MGT update en.pdf IHP Partner Scorecard for UNAIDS  http://ihpresults.net/django/media/scorecards/partner-scorecard-UNAIDS-en.pdf 29th Meeting of the UNAIDS Programme Coordinating Board - Second Independent Evaluation of UNAIDS  http://www.unaids.org/en/media/unaids/contentassets/documents/pcb/2011/12/20111122 PCB%2029%20SIE.pdf Interim financial management update for the 2010–2011 biennium for the period 1 January 2010 to 31 March 2010  http://data.unaids.org/pub/BaseDocument/2010/20100331_interim_financialmgt_update_en.pdf
	Evidence of improved delivery of scheduled aid (or evidence of attempts made to deliver scheduled aid, depending on the context)	MET	Same as above 28th Meeting of the UNAIDS Programme Coordinating Board UNAIDS 2012-2015 Unified Budget, Results and Accountability Framework Part I: Overview http://www.unaids.org/en/media/unaids/contentassets/documents/pcb/2011/20110526 UBRAF%20Part%201 final.pdf 28th Meeting of the UNAIDS Programme Coordinating Board UNAIDS 2012-2015 Unified Budget, Results and Accountability Framework Part II: Results, accountability and budget matrix http://www.unaids.org/en/media/unaids/contentassets/documents/pcb/2011/20110511 UBRAF%20Part%202 finalen.pdf
	Overall Score MI 5.3	Strong	

KPI 6. The MO's aid financial management is linked to aid performance management

Micro-Indicator	Criteria	Status)	Document consulted (Title and Hyperlink if available)
6.1 Budget allocations are linked to expected development results	In the most recent annual or multi-year organisation-wide budget, budget information is presented in a results- oriented way.	MET	24th Meeting of the UNAIDS Programme Coordinating Board UNAIDS 2010-2011 Unified Budget and Workplan http://data.unaids.org/pub/InformationNote/2009/20090515 20102011 ubw final en.pdf 30th Meeting of the UNAIDS Programme Coordinating Board 5-7 June 2012 http://www.unaids.org/en/media/unaids/contentassets/documents/pcb/2012/20120514 IndicatorsMEUpdates en.p df
	Some output costs and/or outcome costs in the DRF and MRF are presented in the budget document.	MET	24th Meeting of the UNAIDS Programme Coordinating Board UNAIDS 2010-2011 Unified Budget and Workplan <a href="http://data.unaids.org/pub/InformationNote/2009/20090515">http://data.unaids.org/pub/InformationNote/2009/20090515</a> 20102011 ubw final en.pdf
	Most output costs and/or outcome costs in the DRF and MRF are presented in the budget document.	MET	Same as above
	There is evidence of improvement of outputs and outcomes costing over time in budget documents reviewed (evidence of building a better system).	MET	28th Meeting of the UNAIDS Programme Coordinating Board UNAIDS 2012-2015 Unified Budget, Results and Accountability Framework Part I: Overview http://www.unaids.org/en/media/unaids/contentassets/documents/pcb/2011/20110526_UBRAF%20Part%201_final.pdf  28th Meeting of the UNAIDS Programme Coordinating Board UNAIDS 2012-2015 Unified Budget, Results and Accountability Framework Part II: Results, accountability and budget matrix http://www.unaids.org/en/media/unaids/contentassets/documents/pcb/2011/20110511_UBRAF%20Part%202_final_en.pdf  28th Meeting of the UNAIDS Programme Coordinating Board UNAIDS performance monitoring report 2010 http://www.unaids.org/en/media/unaids/contentassets/documents/pcb/2011/20110607_Performance%20Monitoring %20Report_final.pdf
	There is evidence (from evaluations or audits conducted in this area) of a system	NOT MET	UNAIDS Accountability Enhancement Review of Country Offices Report for Cambodia Office May 2008 Internal document UNAIDS Office in Democratic Republic of Congo Report No. 06

Micro-Indicator	Criteria	Status)	Document consulted (Title and Hyperlink if available)
	that allows the organisation to track costs from activity through to outcome.		Date Issued: 15 May 2008 Internal document Planning for Results UNAIDS Secretariat Workplanning, Monitoring and Reporting Guidelines Internal document Financial Management and Accountability department (FMA) SAS roll out training Internal document
	Overall Score MI 6.1	Strong	

Micro-Indicator	Criteria	Status	Document consulted (Title and Hyperlink if available)
6.2 Financial disbursementare linked to	financial	show	30th Meeting of the UNAIDS Programme Coordinating Board Conference Room Paper Technical Supplement
expected development results	disbursements aligned with achieved results (i.e., the report shows		UNAIDS performance monitoring report 2010-2011 Selected achievements against indicators  http://www.unaids.org/en/media/unaids/contentassets/documents/pcb/2012/20120515 CRP1 UBW%202010-
	how much was spent to achieve each result).		11 PMR_Supplement_en.pdf 2008-2009 Unified Budget and Workplan Report Technical Supplement http://www.unaids.org/en/media/unaids/contentassets/documents/programmes/20100608 20082009ubwreport crp
			final_en.pdf 26thMeeting of the UNAIDS Programme Coordinating Board
			The Unified Budget and Workplan Synthesis Report for 2008-2009 <a href="http://www.unaids.org/en/media/unaids/contentassets/dataimport/pub/basedocument/2010/20100524_ubw_200820">http://www.unaids.org/en/media/unaids/contentassets/dataimport/pub/basedocument/2010/20100524_ubw_200820</a> 09 synthesisreport en.pdf
			24th Meeting of the UNAIDS Programme Coordinating Board UNAIDS Performance Monitoring Report for 2008
			http://www.unaids.org/en/media/unaids/contentassets/dataimport/pub/informationnote/2009/20090515_2008_performance_report_final_en.pdf
			2008-2009 Unified Budget and Workplan Performance Monitoring and Evaluation Framework <a href="http://www.unaids.org/en/media/unaids/contentassets/dataimport/pub/report/2007/20071112_item3_performance_monitoring_final_en.pdf">http://www.unaids.org/en/media/unaids/contentassets/dataimport/pub/report/2007/20071112_item3_performance_monitoring_final_en.pdf</a>
			2008 UNAIDS Annual Report Towards Universal Access http://www.unaids.org/en/media/unaids/contentassets/dataimport/pub/report/2009/jc1736 2008 annual report en.

Micro-Indicator	Criteria	Status	Document consulted (Title and Hyperlink if available)
			<u>pdf</u>
			Annual Report 2009
			http://www.unaids.org/en/media/unaids/contentassets/dataimport/pub/report/2010/2009_annual_report_en.pdf
			Delivering Results in Transformative Times
			Report of the Executive Director
			26th Meeting of the Programme Coordinating Board
			22 June 2010
			http://data.unaids.org/pub/SpeechEXD/2010/20100623_pcb_speech_en.pdf
			Value for money: now more than ever Report of the Executive Director
			27th Meeting of the Programme Coordinating Board
			December 2010
			http://www.unaids.org/en/media/unaids/contentassets/documents/pcb/2010/20101206_27PCB_EXDreport_en.pdf
			A Game-Changing Moment
			Report of the Executive Director
			28th Meeting of the Programme Coordinating Board
			21 June 2011
			http://www.unaids.org/en/media/unaids/contentassets/documents/speech/2011/20110621_SP_EXD_28thPCB_en.pdf
			Getting to zero: Time to shape our destiny
			http://www.unaids.org/en/media/unaids/contentassets/documents/speech/2011/20111213_sp_exd_29pcb_en.pdf
			28th Meeting of the UNAIDS Programme Coordinating Board
			UNAIDS performance monitoring report 2010
			http://www.unaids.org/en/media/unaids/contentassets/documents/pcb/2011/20110607_Performance%20Monitoring %20Report_final.pdf
			28th Meeting of the UNAIDS Programme Coordinating Board
			Report of the Committee of Cosponsoring Organisations
			http://www.unaids.org/en/media/unaids/contentassets/documents/pcb/2011/20110523 cco%20report final 200511 REVISED.pdf
			UNAIDS Secretariat Country Programme Assessments
			Assessment Report Zimbabwe
			Internal document
			Planning for Results UNAIDS Secretariat Workplanning, Monitoring and Reporting Guidelines

Micro-Indicator	Criteria	Status	Document consulted (Title and Hyperlink if available)
			Internal document
	In the most recent annual reports, statements of results achieved are aligned with expected results described in the organisation-wide strategic plan.	MET	30th Meeting of the UNAIDS Programme Coordinating Board Conference Room Paper Technical Supplement UNAIDS performance monitoring report 2010-2011 Selected achievements against indicators <a href="http://www.unaids.org/en/media/unaids/contentassets/documents/pcb/2012/20120515">http://www.unaids.org/en/media/unaids/contentassets/documents/pcb/2012/20120515</a> CRP1 UBW%202010- 11 PMR Supplement en.pdf 28th Meeting of the UNAIDS Programme Coordinating Board UNAIDS performance monitoring report 2010
	In the most recent	MET	http://www.unaids.org/en/media/unaids/contentassets/documents/pcb/2011/20110607_Performance%20Monitoring %20Report_final.pdf  20th Masting of the LINAIDS Programme Coordinating Roard
	In the most recent annual reports, variances in operational expenditure and results achievement (i.e. differences between planned and actual operational expenditures and between planned and actual results achievements) are reported.	MET	30th Meeting of the UNAIDS Programme Coordinating Board Conference Room Paper Technical Supplement UNAIDS performance monitoring report 2010-2011 Selected achievements against indicators <a href="http://www.unaids.org/en/media/unaids/contentassets/documents/pcb/2012/20120515">http://www.unaids.org/en/media/unaids/contentassets/documents/pcb/2012/20120515</a> CRP1 UBW%202010- 11 PMR Supplement en.pdf  30th Meeting of the UNAIDS Programme Coordinating Board UNAIDS performance monitoring report 2010-2011 <a href="http://www.unaids.org/en/media/unaids/contentassets/documents/pcb/2012/20120516">http://www.unaids.org/en/media/unaids/contentassets/documents/pcb/2012/20120516</a> UBW 2010- 11 PMR report en.pdf  28th Meeting of the UNAIDS Programme Coordinating Board UNAIDS performance monitoring report 2010 <a href="http://www.unaids.org/en/media/unaids/contentassets/documents/pcb/2011/20110607">http://www.unaids.org/en/media/unaids/contentassets/documents/pcb/2011/20110607</a> Performance%20Monitoring %20Report final.pdf  Financial Management and Accountability department (FMA) / SAS roll out training Internal document  Getting started with the ERP Internal document  ERP Module 1: Employee Self Service Applications Internal document  ERP End-to-End (E2-E) Process Flows: Summary

Micro-Indicator	Criteria	Status	Document consulted (Title and Hyperlink if available)
			Internal document Approval Processes in ERP eLearning Module Content Internal document
	(If the third criterion is met) In the most recent annual reports, variance in operational expenditure and results achievement (i.e. differences between planned and actual operational expenditures and between planned and actual results achievements) are explained.	NOT MET	Update on indicators, monitoring and evaluation of the 2012-2015 Unified Budget, Results and Accountability Framework (UBRAF) <a href="http://www.unaids.org/en/media/unaids/contentassets/documents/pcb/2012/20120514">http://www.unaids.org/en/media/unaids/contentassets/documents/pcb/2012/20120514</a> IndicatorsMEUpdates en.p <a href="mailto:df">df</a> Getting started with the ERP Internal document  ERP Module 1: Employee Self Service Applications Internal document  ERP End-to-End ( <i>E2-E</i> ) Process Flows: Summary Internal document  Approval Processes in ERP  eLearning Module Content Internal document  Financial Management and Accountability department (FMA) / SAS roll out training Internal document
	There is evidence of improvement over time.	Not MET	Getting started with the ERP Internal document ERP Module 1: Employee Self Service Applications Internal document ERP End-to-End (E2-E) Process Flows: Summary Internal document Approval Processes in ERP eLearning Module Content Internal document Financial Management and Accountability department (FMA) / SAS roll out training Internal document
	Overall Score MI 6.2	Strong	

KPI 7. The MO has policies and processes for financial accountability (risk management, anti-corruption)

Micro-Indicator	Criteria	Status)	Document consulted (Title and Hyperlink if available)
7.1 External financial audits meeting recognised international standards are performed across the organisation (External or UN Board of Auditors)	Annual organisation- wide reports on financial performance exist. (In the case of some UN organisations	MET	UNAIDS Annual Financial Reports: http://www.unaids.org/en/ourwork/managementandexternalrelationsbranch/financialmanagementandaccountability department/financialreports/  30th Meeting of the UNAIDS Programme Coordinating Board Financial report and audited financial statements for the financial period 1 January 2010 to 31 December 2011 http://www.unaids.org/en/media/unaids/contentassets/documents/pcb/2012/20120510_2011_Financial_Report_Au ditedStatements_en.pdf Financial Report and Audited Financial Statements for the Financial Period 1 January 2008 to 31 December 2009: http://www.unaids.org/en/media/unaids/contentassets/dataimport/pub/report/2010/20100527_20082009_financial_report_en.pdf
	(If first criterion is met) the most recent annual financial report reviewed is accompanied by a letter from an external auditor confirming an external financial audit was undertaken at the organisation-wide level. (Or the report and/or audit opinion comes from the Board of Auditors	MET	Same as above
	(If first two criteria are met) the letter from the external auditor confirms that the external financial audit was undertaken in adherence to international standards (GAAP or equivalent). (In case of UN	NOT MET	30th Meeting of the UNAIDS Programme Coordinating Board Financial report and audited financial statements for the financial period 1 January 2010 to 31 December 2011  http://www.unaids.org/en/media/unaids/contentassets/documents/pcb/2012/20120510 2011 Financial Report AuditedStatements en.pdf Financial Report and Audited Financial Statements for the Financial Period 1 January 2008 to 31 December 2009:  http://www.unaids.org/en/media/unaids/contentassets/dataimport/pub/report/2010/20100527 20082009 financial report_en.pdf

Micro-Indicator	Criteria	Status)	Document consulted (Title and Hyperlink if available)
	Agencies audited by BOA		UNAIDS Oversight and External Audit principles Internal document
	(If first criterion is met) all annual financial reports reviewed are accompanied by a letter from an external auditor confirming an external financial audit was undertaken at the organisation-wide level. (Or the report /audit opinion comes from the Board of Auditors	MET	30th Meeting of the UNAIDS Programme Coordinating Board Financial report and audited financial statements for the financial period 1 January 2010 to 31 December 2011  http://www.unaids.org/en/media/unaids/contentassets/documents/pcb/2012/20120510_2011_Financial_Report_Au_ditedStatements_en.pdf Financial Report and Audited Financial Statements for the Financial Period 1 January 2008 to 31 December 2009: http://www.unaids.org/en/media/unaids/contentassets/dataimport/pub/report/2010/20100527_20082009_financial_report_en.pdf UNAIDS Annual Financial Reports: http://www.unaids.org/en/ourwork/managementandexternalrelationsbranch/financialmanagementandaccountability_department/financialreports/
	(If criterion 4 is met) in all financial reports reviewed, the letter from the external auditor confirms that the external financial audit was undertaken in adherence to international standards (GAAP or equivalent). (Or the report /audit opinion comes from the Board of Auditors, in case of the UN agencies)	NOT MET	30th Meeting of the UNAIDS Programme Coordinating Board Financial report and audited financial statements for the financial period 1 January 2010 to 31 December 2011  http://www.unaids.org/en/media/unaids/contentassets/documents/pcb/2012/20120510 2011 Financial Report AuditedStatements_en.pdf Financial Report and Audited Financial Statements for the Financial Period 1 January 2008 to 31 December 2009: http://www.unaids.org/en/media/unaids/contentassets/dataimport/pub/report/2010/20100527 20082009 financial report_en.pdf
	Overall Score MI 7.1	Adequate	

Micro-Indicator	Criteria	Status	Document consulted (Title and Hyperlink if available)
7.2 External financial audits meeting recognised international standards are performed at the	The documents available provide evidence that audits are performed at regional, country, or project levels (as appropriate)	NOT MET	Intervention Summary - UNAIDS Voluntary Core Funding 2011 - 14

Micro-Indicator	Criteria	Status	Document consulted (Title and Hyperlink if available)
	Overall Score MI 7.2	Adequate	

Micro-Indicator	Criteria	Status	Document consulted (Title and Hyperlink if available)
7.3 The MO has a policy on anti- corruption	on anti- framework on anti-	MET	UNAIDS GUIDE to ETHICS / Values, Policies and Practices Internal document Fraud Prevention Policy & Fraud Awareness Guidelines policy and guidelines effective April 2005 Internal document Fraud Prevention Policy Internal document Accountability in AIDS Internal document
	(If first criterion is met) the document includes operational policy measures which proactively support solutions to counter corruption at the local level (e.g. training, incentive and reward structures for staff, complaint and advocacy mechanisms, whistle blowing mechanisms, etc.).	MET	Same as above
	(If first criterion is met) the policy commits the organisation to design and manage programs and services which are compliant with preventing and combating fraud and	MET	Same as above

Micro-Indicator	Criteria	Status	Document consulted (Title and Hyperlink if available)
	corruption.		
	(If first criterion is met) the policy defines the roles, responsibilities and accountabilities of Management, Staff and Experts / Specialists in implementing & complying with the policy.	MET	
	(If first criterion is met) the policy commits the organisation to review its activities on combating fraud and corruption or there is other evidence that the organisation has reviewed its policy and/or practice in this area.	MET	
	OR, if the first criterion is NOT met: At least one policy on		
	anti-corruption exists at the country, regional or other level (it could also be a policy on fraud, which is one type of corruption).		
	(If the sixth criterion met) at least one policy meets criteria 2 through 5, above.		
Overall Score MI 7.	3	Strong	

Micro-Indicator	Criteria	Status	Document consulted (Title and Hyperlink if available)
7.4 Systems are in place for immediate measures against irregularities identified at the country (or other) level	There is a policy on financial audit that refers to measures to be taken against irregularities.	MET	Fraud Prevention Policy & Fraud Awareness Guidelines policy and guidelines effective April 2005 Internal document The Audit Function in UNAIDS Internal document Accountability in AIDS Internal document 28 <sup>th</sup> Meeting of the UNAIDS PCB, 21-23 June 2011 Interim financial management update for the 2010-2011 biennium for the period 1 January 2010 to 31 March 2011: http://www.unaids.org/en/media/unaids/contentassets/documents/pcb/2011/20110519 Interim%20MGT%20update %2031%20March%202011 final.pdf 29 <sup>th</sup> Meeting of the Programme Coordinating Board, 13-15 December 2011, Report of the 28 <sup>th</sup> Meeting of the Programme Coordinating Board http://www.unaids.org/en/media/unaids/contentassets/documents/pcb/2011/20110519 Interim%20MGT%20update %2031%20March%202011 final.pdf
	Management guidelines or rules support the policy and describe the procedure for a response to irregularities identified during an external financial audit.	MET	The Audit Function in UNAIDS Internal document
	(If second criterion is met) these guidelines set timelines for the response to irregularities identified during an external financial audit (in other words, the managers have to respond to audit findings within a certain period of time).	NOT MET	The Audit Function in UNAIDS Internal document
	There is evidence (in	MET	28 <sup>th</sup> Meeting of the UNAIDS PCB, 21-23 June 2011

Micro-Indicator	Criteria	Status	Document consulted (Title and Hyperlink if available)
	audit reports to the Board or other documents) that audit recommendations are followed up by management.		Interim financial management update for the 2010-2011 biennium for the period 1 January 2010 to 31 March 2011: <a href="http://www.unaids.org/en/media/unaids/contentassets/documents/pcb/2011/20110519_Interim%20MGT%20update%2031%20March%202011_final.pdf">http://www.unaids.org/en/media/unaids/contentassets/documents/pcb/2011/20110519_Interim%20MGT%20update%2031%20March%202011_final.pdf</a> Programme Coordinating Board <a href="http://www.unaids.org/en/media/unaids/contentassets/documents/pcb/2011/20110519_Interim%20MGT%20update%2031%20March%202011_final.pdf">http://www.unaids.org/en/media/unaids/contentassets/documents/pcb/2011/20110519_Interim%20MGT%20update%2031%20March%202011_final.pdf</a> 26 <sup>th</sup> Meeting of the UNAIDS PCB, 22-24 June 2010, Interim Financial Management Update for the period 1 January 2010 to 31 March 2010, p.1: <a href="http://www.unaids.org/en/media/unaids/contentassets/dataimport/pub/basedocument/2010/20100331_interim_financialmgt_update_en.pdf">http://www.unaids.org/en/media/unaids/contentassets/dataimport/pub/basedocument/2010/20100331_interim_financialmgt_update_en.pdf</a> 27 <sup>th</sup> Meeting of the UNAIDS PCB, 6-8 December 2010, Report of the 26 <sup>th</sup> Meeting of the PCB, para.40: <a href="http://www.unaids.org/en/media/unaids/contentassets/documents/pcb/2010/pcb27_20101105_pcb_report_26_en.pdf">http://www.unaids.org/en/media/unaids/contentassets/documents/pcb/2010/pcb27_20101105_pcb_report_26_en.pdf</a>
	Major or systemic irregularities are reported to the board/governing body, as appropriate.	MET	Joint United Nations Programme on HIV/AIDS (UNAIDS) Response to the UK Multilateral Aid Review March 2011: <a href="http://www.dfid.gov.uk/Documents/MAR/unaids-response.pdf">http://www.dfid.gov.uk/Documents/MAR/unaids-response.pdf</a>
Overall Score MI 7	.4	Strong	

Micro-Indicator	Criteria	Status	Document consulted (Title and Hyperlink if available)
7.5 Internal financial audit processes are used to provide management /	There is evidence of practice of internal financial audits in the organisation.	MET	The Audit Function in UNAIDS Internal document Accountability in UNAIDS Internal document
governing bodies with credible information	(If the first criterion is met) an organisation-wide guideline/policy for the practice of internal financial audits exists and is corporately approved.	MET	See above

Micro-Indicator	Criteria	Status	Document consulted (Title and Hyperlink if available)
	(If first criterion is met) there is evidence in these documents that the internal audit function is separate from the programming areas, enabling it to provide an "independent" audit opinion. The key is that internal auditors are not influenced by the programs they are auditing.	MET	See above
	There is evidence in these documents that the internal audit function reports directly to the Executive Board, thus providing maximum assurance of its independence from programming.	MET	See above
	Reports available from the Audit Committee (or equivalent) of the Executive Board confirm receipt of internal audit information.	MET	Report of the Internal Auditor for 2010-2011  http://www.unaids.org/en/media/unaids/contentassets/documents/pcb/2012/20120510 2011 Financial Report AuditedStatements_en.pdf  30th Meeting of the UNAIDS Programme Coordinating Board Financial report and audited financial statements for the financial period  1 January 2010 to 31 December 2011  http://www.unaids.org/en/media/unaids/contentassets/documents/pcb/2012/20120427 2011 Financial Report AuditedStatements_en.pdf
Overall Score MI 7.	Overall Score MI 7.5		

Micro-Indicator	Criteria	Status	Document consulted (Title and Hyperlink if available)
7.7 The MO has strategies in place for risk identification, mitigation, monitoring and reporting	An organisation-wide policy, strategy, framework or guideline on risk management is corporately approved.	NOT MET	UNAIDS Workshop on Risk Identification: http://www.unaids.org/en/media/unaids/contentassets/documents/unaidsrfp/2011/rfp-2011- 06/Report_ERM_workshop2010.pdf Development of a Risk Management Strategy and Framework for UNAIDS-Request for Proposal RFP-2011-06: http://www.unaids.org/en/media/unaids/contentassets/documents/unaidsrfp/2011/rfp-2011-06/RFP-2011- 06 Request for Proposal.pdf Fraud Prevention Policy & Fraud Awareness Guidelines policy and guidelines effective April 2005 Internal document UNAIDS Risk Management Vision DRAFT (For Discussion Only) v0.7 Internal document UNAIDS Risk Governance Model DRAFT (For Discussion Only) Internal document Deloitte Enterprise Risk Management Framework & Strategy @ UNAIDS Project Charter v 0.52 Internal document UNAIDS Risk Management Framework Draft (For Discussion Only) Internal document UNAIDS Risk Management Framework Draft (For Discussion Only) Internal document UNAIDS Risk Management Framework Draft (For Discussion Only) Internal document UNAIDS Risk Management Framework Draft (For Discussion purposes Internal document UNAIDS risk culture survey: Results and analysis Draft – For internal discussion purposes Internal document
	(If first criterion is met) this document follows international standards	NOT MET	Same as above

Micro-Indicator	Criteria	Status	Document consulted (Title and Hyperlink if available)
	on managing risk, including a description of roles and responsibilities of key actors.		
	(If first criterion is met) this document applies to country, regional and corporate activities. In other words, risk analysis is undertaken as appropriate at these different levels.	NOT MET	Same as above
	(If first criterion is met) major risk analysis (significant programs, projects, etc) is presented to the Board.	NOT MET	Same as above
	(If first criterion is met) management and/or Board documents demonstrate utilisation of risk management policy and procedures.	NOT MET	Same as above
Overall Score MI 7.7		very weak	

KPI 8. Performance information on results is used by the MO for:

	ta refreshibition in emiliane in recalled to accuracy the line ferr				
Micro-Indicator	Criteria	Status	Document consulted (Title and Hyperlink if available)		
8.1 Revising and adjusting policies	Information on organisation-wide performance (i.e., progress towards	MET	UNAIDS Second Independent Evaluation 2002-2008 Final Report: <a href="http://www.unaids.org/en/media/unaids/contentassets/dataimport/pub/basedocument/2009/20091002">http://www.unaids.org/en/media/unaids/contentassets/dataimport/pub/basedocument/2009/20091002</a> sie final report en.pdf  UNAIDS Performance Monitoring Report for 2008:		

Micro-Indicator	Criteria	Status	Document consulted (Title and Hyperlink if available)
	outcomes) is available, for instance in annual performance reports, or from an organisation-wide evaluation or audit.		http://www.unaids.org/en/media/unaids/contentassets/dataimport/pub/informationnote/2009/20090515 2008 perfor mance_report_final_en.pdf  28th Meeting of the UNAIDS Programme Coordinating Board  UNAIDS performance monitoring report 2010  http://www.unaids.org/en/media/unaids/contentassets/documents/pcb/2011/20110607_Performance%20Monitoring %20Report_final.pdf
	(If first criterion is met) There is evidence that the MO analyses/assesses its performance in a systematic manner and takes into account recommendations from organisation-wide audits, performance reports and/or evaluations.	MET	The Audit Function in UNAIDS Internal document UNAIDS Oversight and External Audit principles Internal document
	(If the first two criteria are met) There is evidence that the MO takes steps to respond to the <i>specific</i> performance-related problems highlighted in audits, performance reports and/or evaluations.	MET	29th Meeting of the UNAIDS Programme Coordinating Board - Second Independent Evaluation of UNAIDS <a href="http://www.unaids.org/en/media/unaids/contentassets/documents/pcb/2011/12/20111122_PCB%2029%20SIE.pdf">http://www.unaids.org/en/media/unaids/contentassets/documents/pcb/2011/12/20111122_PCB%2029%20SIE.pdf</a> UNAIDS Second Independent Evaluation 2002-2008 Final Report: <a href="http://www.unaids.org/en/media/unaids/contentassets/dataimport/pub/basedocument/2009/20091002_sie_final_report_en.pdf">http://www.unaids.org/en/media/unaids/contentassets/dataimport/pub/basedocument/2009/20091002_sie_final_report_en.pdf</a> Follow up to the Second Independent Evaluation of UNAIDS-Progress Report on Implementation (2010) <a href="http://data.unaids.org/pub/BaseDocument/2010/pcbsieprogressreport_final_en.pdf">http://data.unaids.org/pub/BaseDocument/2010/pcbsieprogressreport_final_en.pdf</a> The Audit Function in UNAIDS Internal document
	(If the first two criteria are met) there is evidence that the MO revises and adjusts its broader programming and policies in response to performance issues raised in audits,	MET	UNAIDS Second Independent Evaluation Implementation Plan http://www.unaids.org/en/media/unaids/contentassets/dataimport/pub/basedocument/2010/20100317_sie_impleme ntation_plan_en.pdf 29th Meeting of the UNAIDS Programme Coordinating Board Second Independent Evaluation of UNAIDS http://www.unaids.org/en/media/unaids/contentassets/documents/pcb/2011/12/20111122_PCB%2029%20SIE.pdf

Micro-Indicator	Criteria	Status	Document consulted (Title and Hyperlink if available)
	performance reports and /or evaluations (problems and successes).		
	(If criterion 4 is met) There is evidence that the MO systematically evaluates and audits its policies, procedures and practices so as to ensure continuous learning and improvement of processes and performance.	MET	Same as above
Overall Score MI 8	.1	Very strong	

Micro-Indicator	Criteria	Status	Document consulted (Title and Hyperlink if available)
8.2 Planning new interventions	Information on the MO's performance in the country (i.e., progress towards outcomes) is available.	MET	Planning for Results UNAIDS Secretariat Workplanning, Monitoring and Reporting Guidelines Internal document UCO Workplan Results 2012-2013 – Cambodia (FINAL) Internal document UCO Workplan Results 2012-2013 –DRC (FINAL) Internal document UCO Workplan Results 2012-2013 –Ghana (FINAL) Internal document UCO Workplan Results 2012-2013 –Honduras (FINAL) Internal document UCO Workplan Results 2012-2013 –Morocco (FINAL) Internal document UCO Workplan Results 2012-2013 –Morocco (FINAL) Internal document UCO Workplan Results 2012-2013 –Niger (FINAL)

Micro-Indicator	Criteria	Status	Document consulted (Title and Hyperlink if available)
			Internal document
			UCO Workplan Results 2012-2013 –Nigeria (FINAL)
			Internal document
			UCO Workplan Results 2012-2013 –Philippines (FINAL)
			Internal document
			UCO Workplan Results 2012-2013 –Zimbabwe (FINAL)
			Internal document
			Final Summary Report – 2010-11 End of Biennium Workplan Implementation UNAIDS Country Office: CAMBODIA Internal document
			Final Summary Report – 2010-11 End of Biennium Workplan Implementation UNAIDS Country Office: DR Congp Internal document
			Final Summary Report – 2010-11 End of Biennium Workplan Implementation
			UNAIDS Country Office: Ghana
			Internal document
			Final Summary Report – 2010-11 End of Biennium Workplan Implementation
			UNAIDS Country Office: Honduras
			Internal document
			Final Summary Report – 2010-11 End of Biennium Workplan Implementation
			UNAIDS Country Office: Morocco
			Internal document
			Final Summary Report – 2010-11 End of Biennium Workplan Implementation
			UNAIDS Country Office: Niger
			Internal document
			Final Summary Report – 2010-11 End of Biennium Workplan Implementation
			UNAIDS Country Office: Nigeria
			Internal document
			Final Summary Report – 2010-11 End of Biennium Workplan Implementation
			UNAIDS Country Office: Philippines
			Internal document
			Final Summary Report – 2010-11 End of Biennium Workplan Implementation
			UNAIDS Country Office: Zimbabwe

Micro-Indicator	Criteria	Status	Document consulted (Title and Hyperlink if available)
			Internal document Final Summary Report – 2010-11 End of Biennium Workplan Implementation UNAIDS Country Office: Internal document UNAIDS Secretariat Country Programme Assessments Assessment Report Cameroon Internal document UNAIDS Secretariat Country Programme Assessments Assessment Report Zimbabwe Internal document Guidelines for UNAIDS Secretariat Country Programme Assessments An introduction, methodology and tool-set for assessing the relevance, effectiveness and efficiency of UNAIDS Secretariat Country Programmes Internal document
	(If first criterion is met) for at least half of the countries, there is evidence of an analysis/assessment of performance (problems as well as successes).	MET	Same as above
	(If second criterion is met) There is evidence of an analysis of the implications of this performance information on planning new interventions (i.e., how new interventions in the planning stage need to be altered, or what new interventions should be developed in response to the	MET	Planning for Results UNAIDS Secretariat Workplanning, Monitoring and Reporting Guidelines Internal document

Micro-Indicator	Criteria	Status	Document consulted (Title and Hyperlink if available)
	performance information).		
	(If all above criteria are met) for at least half of the countries, there is evidence from country strategies or reports that new interventions have been introduced in response to the performance information.	MET	Cambodia UCO Annual workplan 2012-2013 Internal document DRC UCO Annual workplan 2012-2013 Internal document Ghana UCO Annual workplan 2012-2013 Internal document Honduras UCO Annual workplan 2012-2013 Internal document Morocco UCO Annual workplan 2012-2013 Internal document Nigeria UCO Annual workplan 2012-2013 Internal document Nigeria UCO Annual workplan 2012-2013 Internal document Niger UCO Annual workplan 2012-2013 Internal document Zimbabwe UCO Annual workplan 2012-2013 Internal document Zimbabwe UCO Annual workplan 2012-2013 Internal document Cambodia - HIV/AIDS Joint Support Programme and Operational Plan and Budget 2011-2015 Internal document RDC - Plan Conjoint d'Appui des Nations Unies à la réponse nationale au VIH/SIDA 2010 – 2011 Internal document Ghana - Joint UN HIV and AIDS Program of Support (JUNPS) Internal document Honduras - Plan Conjointo sobre VIH y Sida 2010 Internal document Morocco - Plan d'appui des Nations Unies à la riposte nationale au sida 2007-2011 Internal document Morocco - Plan d'appui des Nations Unies à la riposte nationale au sida 2007-2011 Internal document Nigeria - The United Nations Joint Programme of Support on HIV and AIDS 2009-2012 Internal document Niger - Programme Commun du Système des Nations Unies sur le VIH 2009-2013

Micro-Indicator	Criteria	Status	Document consulted (Title and Hyperlink if available)
			Internal document
			Zimbabwe – ZUNDAF Joint Implementation Matrix 2012-2015
			Internal document
	(If all above criteria are met) all criteria met for all countries.	NOT MET	
Overall Score MI 8.2		Strong	

Micro-Indicator	Criteria	Status	Document consulted (Title and Hyperlink if available)
8.3 Proactive management of poorly performing programmes, projects, and/or initiatives of the Joint Programme	The MO has a process for reviewing the performance of its programmes, projects or initiatives.	MET	Guidelines for UNAIDS Secretariat Country Programme Assessments  An introduction, methodology and tool-set for assessing the relevance, effectiveness and efficiency of UNAIDS Secretariat Country Programmes Internal document  UNAIDS 2012-2015 Unified Budget, Results and Accountability Framework Part I: Overview <a href="http://www.unaids.org/en/media/unaids/contentassets/documents/pcb/2011/20110526">http://www.unaids.org/en/media/unaids/contentassets/documents/pcb/2011/20110526</a> UBRAF%20Part%201 final. <a href="mailto:pdf">pdf</a> 28th Meeting of the UNAIDS Programme Coordinating Board  UNAIDS 2012-2015 Unified Budget, Results and Accountability Framework Part II: Results, accountability and budget matrix <a href="http://www.unaids.org/en/media/unaids/contentassets/documents/pcb/2011/20110511">http://www.unaids.org/en/media/unaids/contentassets/documents/pcb/2011/20110511</a> UBRAF%20Part%202 final en.pdf
	There is evidence that the MO is implementing this process.	NOT MET	UNAIDS Secretariat Country Programme Assessments Assessment Report Cameroon Internal document UNAIDS Secretariat Country Programme Assessments Assessment Report Zimbabwe Internal document
	The MO has a specific process for reviewing poorly performing programmes, projects	MET	Mulitlateral AID Review: Assessment of the Joint United Nations Programme on HIV/AIDS (UNAIDS): <a href="http://www.dfid.gov.uk/Documents/publications1/mar/UNAIDS.pdf">http://www.dfid.gov.uk/Documents/publications1/mar/UNAIDS.pdf</a> UNAIDS Secretariat Country Programme Assessments

Micro-Indicator	Criteria	Status	Document consulted (Title and Hyperlink if available)
	or initiatives		Assessment Report Cameroon
			Internal document
			UNAIDS Secretariat Country Programme Assessments
			Assessment Report Zimbabwe
			Internal Document
			Guidelines for UNAIDS Secretariat Country Programme Assessments
			An introduction, methodology and tool-set for assessing the relevance, effectiveness and efficiency of UNAIDS Secretariat Country Programmes
			Internal document
	The MO has a way of following up on poorly performing programmes, projects or initiatives.	NOT MET	
	There is evidence that changes to poorly performing programmes, projects or initiatives are being implemented.	NOT MET	
Overall Score MI 8	.3	Adequate	

Micro-Indicator	Criteria	Status	Document consulted (Title and Hyperlink if available)
8.4 Evaluation recommendation s reported to the Executive Committee/Board are acted upon by the responsible units	MO Evaluation Policy or guidelines exist and include the requirement of a management response, action plan and/or agreement stating responsibilities and accountabilities for follow-up to evaluations (accepting recommendations).	NOT MET	Guidelines for UNAIDS Secretariat Country Programme Assessments  An introduction, methodology and tool-set for assessing the relevance, effectiveness and efficiency of UNAIDS Secretariat Country Programmes  Internal document  UNAIDS Second Independent Evaluation  Implementation Plan <a href="http://www.unaids.org/en/media/unaids/contentassets/dataimport/pub/basedocument/2010/20100317_sie_implementation_plan_en.pdf">http://www.unaids.org/en/media/unaids/contentassets/dataimport/pub/basedocument/2010/20100317_sie_implementation_plan_en.pdf</a>
	MO Evaluation Policy outlines a process for tracking the implementation of accepted evaluation recommendations.	NOT MET	
	There is evidence that the management response, action plan and/or agreement accepting recommendations are presented to the Executive Management (Head of the Organisation) and/or Governing Bodies (Executive Boards).	MET	24th Meeting of the UNAIDS Programme Coordinating Board / 2010-2011 Performance Monitoring Framework  http://www.unaids.org/en/media/unaids/contentassets/documents/aboutunaids/programmecoordinatingboard/subco mmittee/20090515_201011ubw_pmf_final_en.pdf  UNAIDS Second Independent Evaluation Implementation Plan http://www.unaids.org/en/media/unaids/contentassets/dataimport/pub/basedocument/2010/20100317_sie_impleme ntation_plan_en.pdf
	There is evidence of periodic reports on the status of the implementation of these evaluation recommendations	MET	Guidelines for UNAIDS Secretariat Country Programme Assessments  An introduction, methodology and tool-set for assessing the relevance, effectiveness and efficiency of UNAIDS Secretariat Country Programmes Internal document 27th Meeting of the UNAIDS Programme Coordinating Board

Micro-Indicator	Criteria	Status	Document consulted (Title and Hyperlink if available)
	accepted by management/governin		Follow up to the Second Independent Evaluation of UNAIDS: Progress Report on Implementation
	g body.		http://www.unaids.org/en/media/unaids/contentassets/documents/pcb/2010/pcb27_sie_progress_report_en.pdf
			UNAIDS Second Independent Evaluation Implementation Plan
			http://www.unaids.org/en/media/unaids/contentassets/dataimport/pub/basedocument/2010/20100317_sie_impleme_ntation_plan_en.pdf
	There is evidence of a systematic process for follow-up on the evaluation of the recommendations accepted by management/governin g body (regularly on the agenda of the Executive Board; reports or presentations to Board illustrate regular tracking of follow up).	MET	Same as above
Overall Score MI 8.4		Adequate	

KPI 9. The MO manages human resources using methods to improve organisational performance

Micro-Indicator	Criteria	Status	Document consulted (Title and Hyperlink if available)
9.1 Results- focused performance assessment systems are in place for senior staff (Including Country	There is evidence in the documents reviewed that a system is in place that requires performance assessments for certain staf#-f.	MET	UN Secretariat. Administrative instruction: Performance Management and Development System. (2010) <a href="http://www.unescap.org/asd/hrms/odlu/files/ST_AI_2010_5.pdf">http://www.unescap.org/asd/hrms/odlu/files/ST_AI_2010_5.pdf</a> Senior Officials of the United Nations and Officers of Equivalent Rank Whose Duty Station is New York (2012) <a href="http://www.un.int/protocol/documents/ListofUNSeniorOfficials.pdf">http://www.un.int/protocol/documents/ListofUNSeniorOfficials.pdf</a> UNAIDS Performance Appraisal System Guidelines and Reference Material  Internal document
Directors)	The evidence suggests that this applies to	MET	UNAIDS Secretariat Strategy on Human Resources 2011-2015 Internal document

Micro-Indicator	Criteria	Status	Document consulted (Title and Hyperlink if available)
	senior staff (e.g., president/CEO, vice presidents, sector/programme/division directors, country representatives, country directors) and/or that the MO has a specific performance assessment system for senior staff.		
	The system includes a description of the approach to creating performance assessments and the content of those assessments.	MET	UNAIDS Performance Appraisal System Guidelines and Reference Material Internal document
	There is an explicit policy (HR or otherwise) that summarises all the aims and content of the performance assessment system for senior staff.	MET	UNAIDS Performance Appraisal System Guidelines and Reference Material Internal document UNAIDS Secretariat Competency Framework http://www.unaids.org/en/media/unaids/contentassets/documents/unaidsrfp/2010/RFP-2010-29_Annex%201- %20UNAIDS%20Secretariat%20Competency%20Framework.pdf UNAIDS Secretariat Strategy on Human Resources 2011-2015 Internal document
	(If the first two criteria are met) There is evidence of compliance with the performance assessment system. In other words, there are management indicators that monitor the application of the performance assessment system, or	Not met	29th Meeting of the UNAIDS Programme Coordinating Board Unified Budget, Results and Accountability Framework Revised results, accountability and budget matrix <a href="http://www.unaids.org/en/media/unaids/contentassets/documents/pcb/2011/12/20111125_UBRAF%20matrix_en.pdf">http://www.unaids.org/en/media/unaids/contentassets/documents/pcb/2011/12/20111125_UBRAF%20matrix_en.pdf</a>

Micro-Indicator	Criteria	Status	Document consulted (Title and Hyperlink if available)
	there are other sources – newsletters, reports etc—that comment on how many senior staff go through this system every year.		
Overall Score MI 9.	1	Strong	

Micro-Indicator	Criteria	Status	Document consulted (Title and Hyperlink if available)
9.2 There is a transparent incentive and reward system for staff performance	There is evidence (either in a HR policy or through various documents) that the MO has a system for managing staff performance (see 9.1) that is operational.	MET	UNAIDS Performance Appraisal System Guidelines and Reference Material Internal document
	There is evidence that the organisation is making efforts to better link the assessment of staff performance with incentives and/or rewards (is it looking at this issue at all – for example, has it set up a working group, is it reviewing its policy to better address this, is it seeking data from partner agencies or other organisations, etc).	MET	UNAIDS Secretariat Strategy on Human Resources 2011-2015 Internal document 25th Meeting of the UNAIDS Programme Coordinating Board UNAIDS Second Independent Evaluation 2002-2008 Final Report http://data.unaids.org/pub/basedocument/2009/20091002 sie final report en.pdf
	There is an explicit	MET	UNAIDS Performance Appraisal System Guidelines and Reference Material

Micro-Indicator	Criteria	Status	Document consulted (Title and Hyperlink if available)
	effort to explain how performance of staff relates to promotion (advancing from one grade to the next).		Internal document
	There is an explicit description of the relationship between staff performance and rewards.	NOT MET	UNAIDS Performance Appraisal System Guidelines and Reference Material Internal document UNAIDS Secretariat Strategy on Human Resources 2011-2015 Internal document
	There is a review or evaluation that comments positively on the performance management system and MO transparency in HR decisions, specifically with regards to incentives and rewards.	NOT MET	25th Meeting of the UNAIDS Programme Coordinating Board UNAIDS Second Independent Evaluation 2002-2008 Final Report <a href="http://data.unaids.org/pub/basedocument/2009/20091002">http://data.unaids.org/pub/basedocument/2009/20091002</a> sie final report en.pdf
Overall Score MI 9.2		Adequate	

KPI 10. Country / regional programming processes are performance oriented.

Micro-Indicator	Criteria	Statu	Document consulted (Title and Hyperlink if available)
10.1 Prior to approval, new initiatives are subject to evidence-based analysis	There is a policy that requires an impact/benefits analysis to be conducted prior to initiating new programmes/projects/initiatives.	MET	The UNAIDS Secretariat Workplanning, Monitoring and Reporting Guidelines Internal document Guidance Notes for UNAIDS Programme Acceleration Funds (PAF)-2004/05 <a href="http://data.unaids.org/una-docs/paf_guidance-notes-2004-05_en.pdf">http://data.unaids.org/una-docs/paf_guidance-notes-2004-05_en.pdf</a> Annex III: 2012-13 Workplan Development Lessons learnt in rolling out Quality Assurance processes
	There are guidelines for staff on the types of	MET	Same as above

Micro-Indicator	Criteria	Statu	Document consulted (Title and Hyperlink if available)
	analysis to be carried out.		
	There is evidence that the MO's staff are informed about and trained on the guidelines.	MET	2012-13 Workplan Development: Lessons learnt in rolling out Quality Assurance processes (internal document)
	There is evidence that the guidelines are implemented.	MET	Same as above
	There is evidence that benefits/impact analysis is used for decision-making in the sample of projects/initiatives reviewed.	NOT MET	
Overall Score MI 10.1		Strong	

Micro-Indicator	Criteria	Status	Document consulted (Title and Hyperlink if available)
10.2 Milestones / targets are set to rate the progress of (project) implementation	At least two of the project implementation plans, country or other work plans sampled contain a description of milestones and/or targets for project/programme implementation.	MET	Cambodia UCO Annual workplan 2012-2013 Internal document DRC UCO Annual workplan 2012-2013 Internal document Ghana UCO Annual workplan 2012-2013 Internal document Honduras UCO Annual workplan 2012-2013 Internal document Morocco UCO Annual workplan 2012-2013 Internal document Nigeria UCO Annual workplan 2012-2013

Micro-Indicator	Criteria	Status	Document consulted (Title and Hyperlink if available)
			Internal document
			Niger UCO Annual workplan 2012-2013 Internal document
			Zimbabwe UCO Annual workplan 2012-2013
			Internal document
			Cambodia - HIV/AIDS Joint Support Programme and Operational Plan and Budget 2011-2015
			Internal document
			RDC - Plan Conjoint d'Appui des Nations Unies à la réponse nationale au VIH/SIDA 2010 – 2011
			Internal document
			Ghana - Joint UN HIV and AIDS Program of Support (JUNPS)
			Internal document
			Honduras - Plan Conjunto sobre VIH y Sida 2010
			Internal document
			Morocco - Plan d'appui des Nations Unies à la riposte nationale au sida 2007-2011
			Internal document
			Nigeria - The United Nations Joint Programme of Support on HIV and AIDS 2009-2012
			Internal document
			Niger - Programme Commun du Système des Nations Unies sur le VIH 2009-2013
			Internal document
			Zimbabwe – ZUNDAF Joint Implementation Matrix 2012-2015
			Internal document
	(If first criterion is met) in most cases, baseline values have been established for each indicator used to measure the progress of project/programme implementation.	NOT MET	Same as above
	(If first criterion is met) in most cases, the milestones/targets provided are	MET	Same as above

Micro-Indicator	Criteria	Status	Document consulted (Title and Hyperlink if available)
	appropriate to the activities described in the project/programme implementation document.		
	(If first criterion is met) dates are established for the milestones/targets, in more than half of the project implementation plans, country or work plans sampled.	MET	Same as above
	(If all above criteria are met) all above criteria are met for all PIPs/country or other work plans sampled.	NOT MET	
Overall Score MI 1	0.2	Inadequate	

KPI 11. The MO delegates decision-making authority (to the country or other levels)

Micro-Indicator	Criteria	Status	Document consulted (Title and Hyperlink if available)
11.2 Operational decisions can be made locally	An organisation-wide policy or guidelines exist and is corporately approved that describes the extent to which new programmes/projects can be proposed at different levels within the organisation.	MET	Planning for Results UNAIDS Secretariat Workplanning, Monitoring and Reporting Guidelines Internal document Consolidated Guidance Note 2010 <a href="http://www.unaids.org/en/media/unaids/contentassets/documents/unaidspublication/2011/JC2063_DivisionOfLabour_en.pdf">http://www.unaids.org/en/media/unaids/contentassets/documents/unaidspublication/2011/JC2063_DivisionOfLabour_en.pdf</a> Second Guidance Paper Joint UN programmes and teams on AIDS <a href="http://data.unaids.org/pub/Manual/2008/jc1512_second_guidance_paper_en.pdf">http://data.unaids.org/pub/Manual/2008/jc1512_second_guidance_paper_en.pdf</a> Summary Division of Labour

Micro-Indicator	Criteria	Status	Document consulted (Title and Hyperlink if available)
			Guidance Note <a href="http://www.unaids.org/en/media/unaids/contentassets/documents/document/2011/20110304_Dol_GuidanceNote_Summary_en.pdf">http://www.unaids.org/en/media/unaids/contentassets/documents/document/2011/20110304_Dol_GuidanceNote_Summary_en.pdf</a> Resource Guide for UN Theme Groups on HIV/AIDS <a href="http://data.unaids.org/publications/irc-pub06/jc1084-resourceguide_en.pdf">http://data.unaids.org/publications/irc-pub06/jc1084-resourceguide_en.pdf</a>
	(If first criterion is met) this policy or other documents provide sufficient evidence of the types of decisions about new initiatives (plans, projects, programs) that can be made at the country level (or other local level as appropriate).	MET	Planning for Results UNAIDS Secretariat Workplanning, Monitoring and Reporting Guidelines Internal document (Policy Note 1: Budget, Finance and Administration (BAF/FIN/2008/1)
	(If first two criteria are met) in the documents available, it is possible to identify the parameters (e.g. budget ceilings or allocations) within which the local level does not require central level approval prior to making decisions on new initiatives.	MET	Internal document (Policy Note 1: Budget, Finance and Administration (BAF/FIN/2008/1)
	The organisation has made efforts to improve delegation of decision making to the country or other relevant levels.	MET	25th Meeting of the UNAIDS Programme Coordinating Board UNAIDS Second Independent Evaluation 2002-2008 Final Report <a href="http://data.unaids.org/pub/basedocument/2009/20091002">http://data.unaids.org/pub/basedocument/2009/20091002</a> sie final report en.pdf
	An operational review/evaluation of	NOT MET	

## MOPAN 2012 Assessment of UNAIDS - Appendices

Micro-Indicator	Criteria	Status	Document consulted (Title and Hyperlink if available)
	the MO comments positively on progress in the delegation of authority to the country or other relevant level		
Overall Score MI 11.2		Strong	

## **QUADRANT III – RELATIONSHIP MANAGEMENT**

KPI 14 The MO uses country systems for disbursement and operations

Micro-Indicator	Criteria	Status	Document consulted (Title and Hyperlink if available)
14.1 The MO avoids parallel implementation structures	Target for 2010: Halve the gap – halve the proportion of aid flows to government sector not reported on government budget(s) (with at least 85% reported on budget)		Consolidated Guidance Note 2010  http://www.unaids.org/en/media/unaids/contentassets/documents/unaidspublication/2011/JC2063 DivisionOfLabou r_en.pdf  OECD-Aid Effectiveness 2005-2010-Progress in Implementing the Paris Declaration: http://www.oecd.org/dataoecd/25/30/48742718.pdf  UNAIDS Guidance document   2011 / UNAIDS guidance for partnerships with civil society, including people living with HIV and key populations  http://www.unaids.org/en/media/unaids/contentassets/documents/unaidspublication/2012/JC2236 guidance partnership_civilsociety_en.pdf  2nd Multi-stakeholder consultation on the 2012-2015 Unified Budget, Results and Accountability Framework http://www.unaids.org/en/media/unaids/contentassets/documents/document/2011/ubraf/20110418_UBRAF_Multist akeholderReport_en.pdf  Enhancing Results by Applying the Paris Declaration at Sector Level-Progress Update and Lessons Learnt from AIDS Effectiveness in AIDS Responses: http://www.unaids.org/en/media/unaids/contentassets/dataimport/pub/report/2008/20081023_accraprogressupdate_en.pdf  Joint Evaluation of the UNDG Contribution to the Paris Declaration on Aid Effectiveness / First Phase: http://web.undp.org/execbrd/pdf/Joint%20report%20of%20the%20UNDG%20contribution%20to%20Paris%20Declaration.pdf
Overall Score MI 14	4.1	N/A	

KPI 16 The MO harmonises arrangements and procedures with other programming partners (donors, development banks, UN agencies, etc) as appropriate

Micro-Indicator	Criteria	Status	Document consulted (Title and Hyperlink if available)
16.1 The extent to which the MO participates in joint missions (coordination, analysis, design, evaluation)	Target for 2010: (a) 40% of donor missions to the field are joint.	STRONG	Consolidated Guidance Note 2010 http://www.unaids.org/en/media/unaids/contentassets/documents/unaidspublication/2011/JC2063 DivisionOfLabou r_en.pdf  OECD-Aid Effectiveness 2005-2010-Progress in Implementing the Paris Declaration: http://www.oecd.org/dataoecd/25/30/48742718.pdf  UNAIDS Guidance document   2011 / UNAIDS guidance for partnerships with civil society, including people living with HIV and key populations http://www.unaids.org/en/media/unaids/contentassets/documents/unaidspublication/2012/JC2236 guidance partnership_civilsociety_en.pdf 2nd Multi-stakeholder consultation on the 2012-2015 Unified Budget, Results and Accountability Framework http://www.unaids.org/en/media/unaids/contentassets/documents/document/2011/ubraf/20110418_UBRAF_MultistakeholderReport_en.pdf Enhancing Results by Applying the Paris Declaration at Sector Level-Progress Update and Lessons Learnt from AIDS Effectiveness in AIDS Responses: http://www.unaids.org/en/media/unaids/contentassets/dataimport/pub/report/2008/20081023_accraprogressupdate_en.pdf Joint Evaluation of the UNDG Contribution to the Paris Declaration on Aid Effectiveness / First Phase: http://web.undp.org/execbrd/pdf/Joint%20report%20of%20the%20UNDG%20contribution%20to%20Paris%20Declaration.pdf
Overall Score MI 16	6.1		

Micro-Indicator	Criteria	Status	Document consulted (Title and Hyperlink if available)
16.2 The extent to which the MO technical cooperation is disbursed through coordinated programmes.	Percentage (%) of technical assistance coordinated with country programmes		UNAIDS 2012-2015 Unified Budget, Results and Accountability Framework Part I: Overview  http://www.unaids.org/en/media/unaids/contentassets/documents/pcb/2011/20110526_UBRAF%20Part%201_final.pdf  28th Meeting of the UNAIDS Programme Coordinating Board  UNAIDS 2012-2015 Unified Budget, Results and Accountability Framework Part II: Results, accountability and budget matrix  http://www.unaids.org/en/media/unaids/contentassets/documents/pcb/2011/20110511_UBRAF%20Part%202_final_en.pdf

Micro-Indicator	Criteria	Status	Document consulted (Title and Hyperlink if available)
			"Three Ones" key principles
			http://data.unaids.org/una-docs/three-ones_keyprinciples_en.pdf
			Making the Money Work:
			UNAIDS Technical Support to Countries
			http://www.unaids.org/en/media/unaids/contentassets/dataimport/pub/report/2007/jc1388-makingmoneywork_en.pdf
			Resource kit for Global Fund HIV Proposals – Round 11
			http://www.unaids.org/en/media/unaids/contentassets/documents/programmes/programmeeffectivenessandcountrysupportdepartment/gfresourcekit/20110815 toolkit more.pdf
			OECD-Aid Effectiveness 2005-2010-Progress in Implementing the Paris Declaration: <a href="http://www.oecd.org/dataoecd/25/30/48742718.pdf">http://www.oecd.org/dataoecd/25/30/48742718.pdf</a>
			Enhancing Results by Applying the Paris Declaration at Sector Level-Progress Update and Lessons Learnt from AIDS Effectiveness in AIDS Responses:
			http://www.unaids.org/en/media/unaids/contentassets/dataimport/pub/report/2008/20081023 accraprogressupdate _en.pdf
			Joint Evaluation of the UNDG Contribution to the Paris Declaration on Aid Effectiveness / First Phase:
			http://web.undp.org/execbrd/pdf/Joint%20report%20of%20the%20UNDG%20contribution%20to%20Paris%20Declaration.pdf
Overall Score MI 16	6.2	Strong	

Micro-Indicator	Criteria	Status	Document consulted (Title and Hyperlink if available)
16.3 % of the MO's overall ODA disbursements / support that is for government-led PBAs (SWAPs, basket funding, etc)	Percentage (%) of the MOs overall ODA disbursements / support that is for government-led PBAs (SWAPs, basket funding, etc)		
Overall Score MI 16.3			

Micro-Indicator	Criteria	Status	Document consulted (Title and Hyperlink if available)
16.4 The extent	The division of labour	MET	United Nations Resolution 1994/24 Economic and Social Council:
to which the Joint Programme builds on and/or	between the co- sponsors is clearly defined.		http://www.unaids.org/en/media/unaids/contentassets/dataimport/pub/externaldocument/1994/ecosoc_resolutions_establishing_unaids_en.pdf
reinforces synergies,	defined.		UNAIDS Division of Labour-Consolidated Guidance Note 2010 : <a href="http://www.unaids.org/en/media/unaids/contentassets/documents/unaidspublication/2011/JC2063">http://www.unaids.org/en/media/unaids/contentassets/documents/unaidspublication/2011/JC2063</a> DivisionOfLabou
complementaritie s and strengths of the co-			r en.pdf UNAIDS Guidance document   2011 / UNAIDS guidance for partnerships with civil society, including people living with HIV and key populations:
sponsors.			http://www.unaids.org/en/media/unaids/contentassets/documents/unaidspublication/2012/JC2236_guidance_partnership_civilsociety_en.pdf
	The division of labour has been formally endorsed.	MET	UNAIDS Division of Labour-Consolidated Guidance Note 2010 : http://www.unaids.org/en/media/unaids/contentassets/documents/unaidspublication/2011/JC2063_DivisionOfLabourents.pdf
			25 <sup>th</sup> Meeting of the Programme Coordinating Board, December 2009, http://www.unaids.org/en/media/unaids/contentassets/dataimport/pub/basedocument/2009/20091211_25thpcb_decisions_final_en.pdf
			27 <sup>th</sup> Meeting of the UNAIDS PCB 6-8 December 2010, Report of the 26 <sup>th</sup> Meeting of the PCBhttp://www.unaids.org/en/media/unaids/contentassets/documents/pcb/2010/pcb27_20101105_pcb_report_26_en.pdf
			28 <sup>th</sup> Meeting of the UNAIDS PCB, 21-23 June 2011, Report of the 27 <sup>th</sup> Meeting of the PCB
			http://www.unaids.org/en/media/unaids/contentassets/documents/pcb/2011/20110509 27th%20PCB%20draft%20report FINAL.pdf
			28 <sup>th</sup> Meeting of the UNAIDS PCB, 21-23 June 2011, Report of the Committee of Co-sponsoring Organisations
			http://www.unaids.org/en/media/unaids/contentassets/documents/pcb/2011/20110523 cco%20report final 200511 REVISED.pdf
	The division of labour	NOT MET	25th Meeting of the UNAIDS Programme Coordinating Board
	is respected in the		UNAIDS Second Independent Evaluation 2002-2008 Final Report
	Joint Programme.		http://data.unaids.org/pub/basedocument/2009/20091002 sie final report en.pdf
			30th Meeting of the UNAIDS Programme Coordinating Board
			Report by the Committee of cosponsoring Organisations
			http://www.unaids.org/en/media/unaids/contentassets/documents/pcb/2012/20120523 ReportCCO REV en.pdf
			UNAIDS Division of Labour-Consolidated Guidance Note 2010:
			http://www.unaids.org/en/media/unaids/contentassets/documents/unaidspublication/2011/JC2063 DivisionOfLabou

Micro-Indicator	Criteria	Status	Document consulted (Title and Hyperlink if available)
			r_en.pdf UNAIDS Division of Labour-Consolidated Guidance Note 2010: http://www.unaids.org/en/media/unaids/contentassets/documents/unaidspublication/2011/JC2063_DivisionOfLabouren.pdf
	There is evidence of partnerships and complementarities in the implementation of the Joint Programme.	MET	Cambodia - HIV/AIDS Joint Support Programme and Operational Plan and Budget 2011-2015 Internal document RDC - Plan Conjoint d'Appui des Nations Unies à la réponse nationale au VIH/SIDA 2010 – 2011 Internal document Ghana - Joint UN HIV and AIDS Program of Support (JUNPS) Internal document Honduras - Plan Conjunto sobre VIH y Sida 2010 Internal document Morocco - Plan d'appui des Nations Unies à la riposte nationale au sida 2007-2011 Internal document Nigeria - The United Nations Joint Programme of Support on HIV and AIDS 2009-2012 Internal document Niger - Programme Commun du Système des Nations Unies sur le VIH 2009-2013 Internal document Zimbabwe - ZUNDAF Joint Implementation Matrix 2012-2015 Internal document 25th Meeting of the UNAIDS Programme Coordinating Board UNAIDS Second Independent Evaluation 2002-2008 Final Report http://data.unaids.org/pub/basedocument/2009/20091002_sie_final_report_en.pdf Final Summary Report - 2010-11 End of Biennium Workplan Implementation UNAIDS Country Office: NIGER Internal document 28th Meeting of the UNAIDS Programme Coordinating Board UNAIDS performance monitoring report 2010 http://www.unaids.org/en/media/unaids/contentassets/documents/pcb/2011/20110607_Performance%20Monitoring %20Report_final.pdf
	There is evidence of results achieved due to partnerships and	MET	Aid Effectiveness 2005-2010: Progress in Implementing the Paris Declaration

Micro-Indicator	Criteria	Status	Document consulted (Title and Hyperlink if available)
	complementarities among the co- Sponsors in the implementation of the Joint Programme.		http://www.oecd.org/dataoecd/25/30/48742718.pdf
Overall Score MI 16.4		Strong	

## **QUADRANT IV - KNOWLEDGE MANAGEMENT**

KPI 17. The MO consistently evaluates its delivery and external results

Micro-Indicator	Criteria	Status	Document consulted (Title and Hyperlink if available)
17.1 The MO has a structurally independent evaluation unit within its organisational structure that reports to its Executive Management or Board	An organisation-wide (central) evaluation unit or function exists.	MET	Institutional structure Internal document  Update on indicators, monitoring and evaluation of the 2012-2015 Unified Budget, Results and Accountability Framework <a href="http://www.unaids.org/en/media/unaids/contentassets/documents/pcb/2012/20120514">http://www.unaids.org/en/media/unaids/contentassets/documents/pcb/2012/20120514</a> IndicatorsMEUpdates en.p  df  25th Meeting of the UNAIDS Programme Coordinating Board  Second Independent Evaluation of UNAIDS - Report of the Oversight Committee <a href="http://www.unaids.org/en/media/unaids/contentassets/dataimport/pub/informationnote/2009/20091013">http://www.unaids.org/en/media/unaids/contentassets/dataimport/pub/informationnote/2009/20091013</a> 25th pcb o  c report en.pdf  PCB Second Ad Hoc Thematic Meeting, 9-11 December 1998, p.1: <a href="http://www.unaids.org/en/media/unaids/contentassets/dataimport/governance/pcb02/pcb_07_98_04_en.pdf">http://www.unaids.org/en/media/unaids/contentassets/dataimport/governance/pcb02/pcb_07_98_04_en.pdf</a> Monitoring and Evaluation Reference Group: Terms of Reference <a href="http://www.unaids.org/en/media/unaids/contentassets/documents/unaidsrfp/2012/eoi-2012-08/EOI-2012-08_HERG-TOR.PDF">http://www.unaids.org/en/media/unaids/contentassets/documents/unaidsrfp/2012/eoi-2012-08/EOI-2012-08_HERG-TOR.PDF</a>
	An organisation-wide evaluation policy exists, which includes guidance on how the MO is to conduct independent evaluations.	NOT MET	PCB Second Ad Hoc Thematic Meeting, 9-11 December 1998, <a href="http://www.unaids.org/en/media/unaids/contentassets/dataimport/governance/pcb02/pcb_07_98_04_en.pdf">http://www.unaids.org/en/media/unaids/contentassets/dataimport/governance/pcb02/pcb_07_98_04_en.pdf</a> UN Evaluation Group Norms and Standards for Evaluation in the UN System, April 2005: <a href="http://www.uneval.org">www.uneval.org</a> Meeting of the UNAIDS Programme Coordinating Board, 2010-2011 Performance Monitoring Framework: <a href="http://www.unaids.org/en/media/unaids/contentassets/dataimport/pub/informationnote/2009/20090515_201011ubw_pmf_final_en.pdf">http://www.unaids.org/en/media/unaids/contentassets/dataimport/pub/informationnote/2009/20090515_201011ubw_pmf_final_en.pdf</a> 29th meeting of the UNAIDS Programme Coordinating Board-Second Independent Evaluation of UNAIDS,  Paragraph 46 (2011): <a href="http://www.unaids.org/en/media/unaids/contentassets/documents/pcb/2011/12/20111122_PCB%2029%20SIE.pdf">http://www.unaids.org/en/media/unaids/contentassets/documents/pcb/2011/12/20111122_PCB%2029%20SIE.pdf</a>
	(If first criterion is met) there is evidence in reports being submitted by the organisation-wide	MET	25th Meeting of the UNAIDS Programme Coordinating Board Second Independent Evaluation of UNAIDS - Report of the Oversight Committee <a href="http://www.unaids.org/en/media/unaids/contentassets/dataimport/pub/informationnote/2009/20091013">http://www.unaids.org/en/media/unaids/contentassets/dataimport/pub/informationnote/2009/20091013</a> 25th pcb o <a href="mailto:creport_en.pdf">c report_en.pdf</a>

Micro-Indicator	Criteria	Status	Document consulted (Title and Hyperlink if available)
	evaluation unit or function to Executive Management (Head of Organisation) or Board/committee responsible for independent evaluations.		
	(If first criterion is met), the organisation-wide evaluation unit has a direct reporting function to the Executive Management, but not the Board.	MET	Same as above
	The central evaluation unit has a direct reporting function to the MO's Board.	MET	Same as above
Overall Score MI 1	Overall Score MI 17.1		

Micro-Indicator	Criteria	Status	Document consulted (Title and Hyperlink if available)
17.2 The evaluation function provides sufficient coverage of the MO's programming activity (projects, programmes, etc)	An organisation-wide evaluation policy or plan exists and is corporately approved which identifies the need for independent evaluations of projects and programmes.	NOT MET	24th Meeting of the UNAIDS Programme Coordinating Board, 2010-2011 Performance Monitoring Framework.  http://www.unaids.org/en/media/unaids/contentassets/documents/aboutunaids/programmecoordinatingboard/subcommittee/20090515 201011ubw pmf final en.pdf  The evaluation policy of UNDP  http://web.undp.org/evaluation/documents/Evaluation-Policy.pdf  Programme Coordinating Board  Report by the Committee of cosponsoring Organisations  http://www.unaids.org/en/media/unaids/contentassets/documents/pcb/2012/20120523 ReportCCO REV en.pdf  Guidelines for UNAIDS Secretariat Country Programme Assessments An introduction, methodology and tool-set for

Micro-Indicator	Criteria	Status	Document consulted (Title and Hyperlink if available)
			assessing the relevance, effectiveness and efficiency of UNAIDS Secretariat Country Programmes Internal document 25th Meeting of the UNAIDS Programme Coordinating Board Second Independent Evaluation of UNAIDS - Report of the Oversight Committee <a href="http://www.unaids.org/en/media/unaids/contentassets/dataimport/pub/informationnote/2009/20091013">http://www.unaids.org/en/media/unaids/contentassets/dataimport/pub/informationnote/2009/20091013</a> 25th pcb o
	(If first criterion is met) this policy or plan defines the evaluation coverage of projects and programmes (i.e., the number or percent of projects/programmes requiring evaluations of any type) or it clearly explains how evaluations are planned and prioritised.	NOT MET	Guidelines for UNAIDS Secretariat Country Programme Assessments An introduction, methodology and tool-set for assessing the relevance, effectiveness and efficiency of UNAIDS Secretariat Country Programmes Internal document
	(If first criterion is met) this policy or plan defines the amount or % of programming (or % of expenditures) that needs an <i>independent</i> evaluation.	NOT MET	
	Recent independent evaluation reports are available for at least half of the countries sampled.	NOT MET	UNAIDS Secretariat Country Programme Assessments Assessment Report Cameroon Internal document UNAIDS Secretariat Country Programme Assessments Assessment Report Zimbabwe Internal Document
	(If fourth criterion is met) reports of	NOT MET	

Micro-Indicator	Criteria	Status	Document consulted (Title and Hyperlink if available)
	independent evaluations exist for all countries sampled.		
Overall Score MI 17.2		very weak	

Micro-Indicator	Criteria	Status	Document consulted (Title and Hyperlink if available)
17.3 The MO ensures quality of its evaluations	The MO has a policy/procedures for the quality control of their evaluations.	MET	The evaluation policy of UNDP <a href="http://web.undp.org/evaluation/documents/Evaluation-Policy.pdf">http://web.undp.org/evaluation/documents/Evaluation-Policy.pdf</a>
	The MO implemented the quality control procedures (i.e. reviewed its evaluations) within the past five years.	NOT MET	25th Meeting of the UNAIDS Programme Coordinating Board UNAIDS Response to the Report of the Second Independent Evaluation of UNAIDS <a href="http://www.unaids.org/en/media/unaids/contentassets/dataimport/pub/informationnote/2009/20091030_unaids_sie_response_final_en.pdf">response_final_en.pdf</a> The evaluation policy of UNDP <a href="http://web.undp.org/evaluation/documents/Evaluation-Policy.pdf">http://web.undp.org/evaluation/documents/Evaluation-Policy.pdf</a>
	There is evidence (in the reports on the quality of evaluations/review of evaluations) that the MO is respecting relevant evaluation standards (e.g. UNEG standards, DAC standards, ECG standards) in its centralised and decentralised evaluations.	NOT MET	Guidelines for UNAIDS Secretariat Country Programme Assessments An introduction, methodology and tool-set for assessing the relevance, effectiveness and efficiency of UNAIDS Secretariat Country Programmes Internal document 2008-2009 Unified Budget and Workplan Performance Monitoring and Evaluation Framework <a href="http://www.unaids.org/en/media/unaids/contentassets/dataimport/pub/report/2007/20071112_item3_performance_monitoring_final_en.pdf">http://www.unaids.org/en/media/unaids/contentassets/dataimport/pub/report/2007/20071112_item3_performance_monitoring_final_en.pdf</a>
	The reviews of the MO's evaluations (i.e. the reports on the quality of evaluations)	MET	

Micro-Indicator	Criteria	Status	Document consulted (Title and Hyperlink if available)
	cover organisation- wide, country and project level evaluations.		
	There is evidence that the MO's evaluation practices have changed as a result of the review of evaluations.	NOT	
Overall Score MI 17.3 Inac		Inadequate	

KPI 18. The MO presents performance information on its effectiveness

Micro-Indicator	Criteria	Status	Document consulted (Title and Hyperlink if available)
18.1 Reports on the achievement of outcomes, not just inputs, activities and outputs	Annual performance reports exist at the organisation-wide level.	MET	Technical Supplement  UNAIDS performance monitoring report 2010-2011  Selected achievements against indicators <a href="http://www.unaids.org/en/media/unaids/contentassets/documents/pcb/2012/20120515">http://www.unaids.org/en/media/unaids/contentassets/documents/pcb/2012/20120515</a> CRP1 UBW%202010-  11 PMR Supplement en.pdf  30th Meeting of the UNAIDS Programme Coordinating Board  UNAIDS performance monitoring report 2010-2011 <a href="http://www.unaids.org/en/media/unaids/contentassets/documents/pcb/2012/20120516">http://www.unaids.org/en/media/unaids/contentassets/documents/pcb/2012/20120516</a> UBW 2010-  11 PMR report en.pdf  Update on indicators, monitoring and evaluation of the 2012-2015 Unified Budget, Results and Accountability Framework (UBRAF) <a href="http://www.unaids.org/en/media/unaids/contentassets/documents/pcb/2012/20120514">http://www.unaids.org/en/media/unaids/contentassets/documents/pcb/2012/20120514</a> IndicatorsMEUpdates en.p  df  28th Meeting of the UNAIDS Programme Coordinating Board UNAIDS Performance monitoring report 2010 <a href="http://www.unaids.org/en/media/unaids/contentassets/documents/pcb/2011/20110607">http://www.unaids.org/en/media/unaids/contentassets/documents/pcb/2011/20110607</a> Performance%20Monitoring %20Report_final.pdf  28th Meeting of the UNAIDS Programme Coordinating Board

Micro-Indicator	Criteria	Status	Document consulted (Title and Hyperlink if available)
			Report of the Committee of Cosponsoring Organisations
			Programme Coordinating Board
			Report by the Committee of cosponsoring Organisations
			http://www.unaids.org/en/media/unaids/contentassets/documents/pcb/2012/20120523 ReportCCO REV en.pdf
			2008-2009 Unified Budget and Workplan Performance Monitoring and Evaluation Framework
			http://data.unaids.org/pub/BaseDocument/2007/2008 2009 ubw en.pdf
			23rd Meeting of the UNAIDS Programme Coordinating Board
			The Unified Budget and Workplan: Monitoring implementation and planning for the future
			2007-2011 Strategic Framework for UNAIDS support to countries' efforts to move towards Universal Access to HIV prevention, treatment, care and support
			http://www.unaids.org/en/media/unaids/contentassets/dataimport/pub/informationnote/2008/20081031 strategicfra mework_final_en.pdf
			26 <sup>th</sup> Meeting of the UNAIDS Programme Coordinating Board
			2008-2009 Unified Budget and Workplan Report Technical Supplement
			http://www.unaids.org/en/media/unaids/contentassets/documents/programmes/20100608_20082009ubwreport_crp_final_en.pdf
			26thMeeting of the UNAIDS Programme Coordinating Board
			The Unified Budget and Workplan Synthesis Report for 2008-2009
			http://www.unaids.org/en/media/unaids/contentassets/dataimport/pub/basedocument/2010/20100524 ubw 200820 09 synthesisreport en.pdf
			24th Meeting of the UNAIDS Programme Coordinating Board
			UNAIDS Performance Monitoring Report for 2008
			http://www.unaids.org/en/media/unaids/contentassets/dataimport/pub/informationnote/2009/20090515_2008_performance_report_final_en.pdf
			24th Meeting of the UNAIDS Programme Coordinating Board
			2010-2011 Performance Monitoring Framework
			http://www.unaids.org/en/media/unaids/contentassets/documents/aboutunaids/programmecoordinatingboard/subco
			mmittee/20090515 201011ubw pmf final en.pdf
			26thMeeting of the UNAIDS Programme Coordinating Board
			The Unified Budget and Workplan Synthesis Report for 2008-2009
			http://www.unaids.org/en/media/unaids/contentassets/dataimport/pub/basedocument/2010/20100524_ubw_200820 09 synthesisreport en.pdf
			24th Meeting of the UNAIDS Programme Coordinating Board

Micro-Indicator	Criteria	Status	Document consulted (Title and Hyperlink if available)
			UNAIDS Performance Monitoring Report for 2008 <a href="http://www.unaids.org/en/media/unaids/contentassets/dataimport/pub/informationnote/2009/20090515_2008_performance_report_final_en.pdf">http://www.unaids.org/en/media/unaids/contentassets/dataimport/pub/informationnote/2009/20090515_2008_performance_report_final_en.pdf</a>
	(If first criterion is met) the most recent performance report sampled describes outputs achieved.	MET	Same as above
	(If first two criteria are met) the most recent performance report sampled discusses expected outcomes achieved.	MET	Same as above
	(If first two criteria are met) the most recent performance report sampled provides evidence for the MO's contribution to outcome achievement (i.e., establishes a link between organisation-wide outputs and outcomes).	MET	Same as above
	(If all above criteria are met) all above criteria are met for all performance reports sampled.	NOT MET	Same as above
Overall Score MI 18	Overall Score MI 18.1		

Micro-Indicator	Criteria	Status	Document consulted (Title and Hyperlink if available)
18.2 Reports	Annual performance	MET	Technical Supplement
performance	reports exist at the		UNAIDS performance monitoring report 2010-2011
using data obtained from	organisation-wide level.		Selected achievements against indicators
measuring indicators	icvoi.		http://www.unaids.org/en/media/unaids/contentassets/documents/pcb/2012/20120515_CRP1_UBW%202010- 11 PMR Supplement en.pdf
			30th Meeting of the UNAIDS Programme Coordinating Board
			UNAIDS performance monitoring report 2010-2011
			http://www.unaids.org/en/media/unaids/contentassets/documents/pcb/2012/20120516 UBW 2010- 11_PMR_report_en.pdf
	(If first criterion is met)	NOT MET	Technical Supplement
	the most recent		UNAIDS performance monitoring report 2010-2011
	performance report sampled specifies		Selected achievements against indicators
	indicators for the		http://www.unaids.org/en/media/unaids/contentassets/documents/pcb/2012/20120515_CRP1_UBW%202010-
	reporting period that		11 PMR Supplement en.pdf
	respect SMART or CREAM criteria for		23rd Meeting of the UNAIDS Programme Coordinating Board
	indicators.		The Unified Budget and Workplan: Monitoring implementation and planning for the future
			2007-2011 Strategic Framework for UNAIDS support to countries' efforts to move towards Universal Access to HIV prevention, treatment, care and support
			http://www.unaids.org/en/media/unaids/contentassets/dataimport/pub/informationnote/2008/20081031 strategicfra mework_final_en.pdf
			26 <sup>th</sup> Meeting of the UNAIDS Programme Coordinating Board
			2008-2009 Unified Budget and Workplan Report Technical Supplement
			http://www.unaids.org/en/media/unaids/contentassets/documents/programmes/20100608_20082009ubwreport_crp_final_en.pdf
			26thMeeting of the UNAIDS Programme Coordinating Board
			The Unified Budget and Workplan Synthesis Report for 2008-2009
			http://www.unaids.org/en/media/unaids/contentassets/dataimport/pub/basedocument/2010/20100524_ubw_200820 09_synthesisreport_en.pdf
			24th Meeting of the UNAIDS Programme Coordinating Board
			UNAIDS Performance Monitoring Report for 2008
			http://www.unaids.org/en/media/unaids/contentassets/dataimport/pub/informationnote/2009/20090515_2008_perfor mance_report_final_en.pdf

Micro-Indicator	Criteria	Status	Document consulted (Title and Hyperlink if available)
			2008-2009 Unified Budget and Workplan Performance Monitoring and Evaluation Framework  http://www.unaids.org/en/media/unaids/contentassets/dataimport/pub/report/2007/20071112_item3_performance_ monitoring_final_en.pdf  24th Meeting of the UNAIDS Programme Coordinating Board  2010-2011 Performance Monitoring Framework  http://www.unaids.org/en/media/unaids/contentassets/documents/aboutunaids/programmecoordinatingboard/subcommittee/20090515_201011ubw_pmf_final_en.pdf  Final Summary Report – 2010-11 End of Biennium Workplan Implementation  UNAIDS Country Office:  Midterm review Niger  Midterm review Cambodia  Midterm review
			Midterm review Ghana Midterm review Honduras Midterm review Morocco Midterm review Nigeria Midterm review Philippines Midterm review Zimbabwe Internal documents
	(If first criterion is met) the most recent performance report sampled presents an illustration of trends in measurement over a period of time (i.e., indicator data are compared across X years).	MET	Technical Supplement UNAIDS performance monitoring report 2010-2011 Selected achievements against indicators http://www.unaids.org/en/media/unaids/contentassets/documents/pcb/2012/20120515 CRP1 UBW%202010- 11 PMR Supplement en.pdf 2008-2009 Unified Budget and Workplan Report Technical Supplement http://www.unaids.org/en/media/unaids/contentassets/documents/programmes/20100608_20082009ubwreport_crp_final_en.pdf 26thMeeting of the UNAIDS Programme Coordinating Board The Unified Budget and Workplan Synthesis Report for 2008-2009 http://www.unaids.org/en/media/unaids/contentassets/dataimport/pub/basedocument/2010/20100524_ubw_200820 09_synthesisreport_en.pdf 24th Meeting of the UNAIDS Programme Coordinating Board

Micro-Indicator	Criteria	Status	Document consulted (Title and Hyperlink if available)
	(If first criterion is met)	MET	UNAIDS Performance Monitoring Report for 2008 http://www.unaids.org/en/media/unaids/contentassets/dataimport/pub/informationnote/2009/20090515_2008_performance_report_final_en.pdf 2008-2009 Unified Budget and Workplan Performance Monitoring and Evaluation Framework http://www.unaids.org/en/media/unaids/contentassets/dataimport/pub/report/2007/20071112_item3_performance_monitoring_final_en.pdf 24th Meeting of the UNAIDS Programme Coordinating Board 2010-2011 Performance Monitoring Framework http://www.unaids.org/en/media/unaids/contentassets/documents/aboutunaids/programmecoordinatingboard/subcommittee/20090515_201011ubw_pmf_final_en.pdf 28th Meeting of the UNAIDS Programme Coordinating Board UNAIDS Performance monitoring report 2010 http://www.unaids.org/en/media/unaids/contentassets/documents/pcb/2011/20110607_Performance%20Monitoring %20Report_final.pdf
	the most recent performance report sampled compares indicator measurement to baseline (in the case of outcomes) and target amounts (in the case of both outputs and outcomes) (either in graph or narrative form).	MEI	28th Meeting of the UNAIDS Programme Coordinating Board UNAIDS Performance monitoring report 2010  http://www.unaids.org/en/media/unaids/contentassets/documents/pcb/2011/20110607 Performance%20Monitoring %20Report_final.pdf  30th Meeting of the UNAIDS Programme Coordinating Board  UNAIDS performance monitoring report 2010-2011  http://www.unaids.org/en/media/unaids/contentassets/documents/pcb/2012/20120516_UBW_2010- 11 PMR report_en.pdf
	(If all above criteria are met) all above criteria are met for all performance reports sampled	NOT MET	
Overall Score MI 18	3.2	Adequate	

Micro-Indicator	Criteria	Status	Document consulted (Title and Hyperlink if available)
18.3 Reports	Annual performance	MET	2008-2009 Unified Budget and Workplan Report Technical Supplement
against its strategy,	reports exist at the organisation-wide		http://www.unaids.org/en/media/unaids/contentassets/documents/programmes/20100608_20082009ubwreport_crp_final_en.pdf
including expected	level.		26thMeeting of the UNAIDS Programme Coordinating Board
management and			The Unified Budget and Workplan Synthesis Report for 2008-2009
development results			http://www.unaids.org/en/media/unaids/contentassets/dataimport/pub/basedocument/2010/20100524 ubw 200820 09 synthesisreport en.pdf
			24th Meeting of the UNAIDS Programme Coordinating Board
			UNAIDS Performance Monitoring Report for 2008
			http://www.unaids.org/en/media/unaids/contentassets/dataimport/pub/informationnote/2009/20090515_2008_performance_report_final_en.pdf
			2008-2009 Unified Budget and Workplan Performance Monitoring and Evaluation Framework
			http://www.unaids.org/en/media/unaids/contentassets/dataimport/pub/report/2007/20071112 item3 performance monitoring_final_en.pdf
			28th Meeting of the UNAIDS Programme Coordinating Board UNAIDS Performance monitoring report 2010
			http://www.unaids.org/en/media/unaids/contentassets/documents/pcb/2011/20110607 Performance%20Monitoring %20Report_final.pdf
			30th Meeting of the UNAIDS Programme Coordinating Board
			UNAIDS performance monitoring report 2010-2011
			http://www.unaids.org/en/media/unaids/contentassets/documents/pcb/2012/20120516_UBW_2010- 11_PMR_report_en.pdf
	(If first criterion is met)		Technical Supplement
	the most recent		UNAIDS performance monitoring report 2010-2011
	performance report sampled makes		Selected achievements against indicators
re e id	reference to the expected results		http://www.unaids.org/en/media/unaids/contentassets/documents/pcb/2012/20120515_CRP1_UBW%202010- 11_PMR_Supplement_en.pdf
	identified in the		30th Meeting of the UNAIDS Programme Coordinating Board
	organisation-wide DRF and MRF.		UNAIDS performance monitoring report 2010-2011
			http://www.unaids.org/en/media/unaids/contentassets/documents/pcb/2012/20120516 UBW 2010- 11 PMR report en.pdf
			Update on indicators, monitoring and evaluation of the 2012-2015 Unified Budget, Results and Accountability Framework (UBRAF)

Micro-Indicator	Criteria	Status	Document consulted (Title and Hyperlink if available)
			http://www.unaids.org/en/media/unaids/contentassets/documents/pcb/2012/20120514 IndicatorsMEUpdates en.p
			<u>df</u>
			28th Meeting of the UNAIDS Programme Coordinating Board UNAIDS Performance monitoring report 2010
			http://www.unaids.org/en/media/unaids/contentassets/documents/pcb/2011/20110607 Performance%20Monitoring %20Report_final.pdf
			28th Meeting of the UNAIDS Programme Coordinating Board
			Report of the Committee of Cosponsoring Organisations
			Programme Coordinating Board
			Report by the Committee of cosponsoring Organisations
			http://www.unaids.org/en/media/unaids/contentassets/documents/pcb/2012/20120523 ReportCCO REV en.pdf
			2008-2009 Unified Budget and Workplan Performance Monitoring and Evaluation Framework
			http://data.unaids.org/pub/BaseDocument/2007/2008 2009 ubw en.pdf
			23rd Meeting of the UNAIDS Programme Coordinating Board
			The Unified Budget and Workplan: Monitoring implementation and planning for the future
			2007-2011 Strategic Framework for UNAIDS support to countries' efforts to move towards Universal Access to HIV prevention, treatment, care and support
			http://www.unaids.org/en/media/unaids/contentassets/dataimport/pub/informationnote/2008/20081031 strategicfra
			mework_final_en.pdf
			26 <sup>th</sup> Meeting of the UNAIDS Programme Coordinating Board
			2008-2009 Unified Budget and Workplan Report Technical Supplement
			http://www.unaids.org/en/media/unaids/contentassets/documents/programmes/20100608 20082009ubwreport crp
			<u>final_en.pdf</u>
			26thMeeting of the UNAIDS Programme Coordinating Board
			The Unified Budget and Workplan Synthesis Report for 2008-2009
			http://www.unaids.org/en/media/unaids/contentassets/dataimport/pub/basedocument/2010/20100524_ubw_200820_09_synthesisreport_en.pdf
			24th Meeting of the UNAIDS Programme Coordinating Board
			UNAIDS Performance Monitoring Report for 2008
			http://www.unaids.org/en/media/unaids/contentassets/dataimport/pub/informationnote/2009/20090515 2008 perfor
			mance report final en.pdf
			24th Meeting of the UNAIDS Programme Coordinating Board
			2010-2011 Performance Monitoring Framework
			http://www.unaids.org/en/media/unaids/contentassets/documents/aboutunaids/programmecoordinatingboard/subco

Micro-Indicator	Criteria	Status	Document consulted (Title and Hyperlink if available)
			mmittee/20090515 201011ubw pmf final en.pdf
			26thMeeting of the UNAIDS Programme Coordinating Board
			The Unified Budget and Workplan Synthesis Report for 2008-2009
			http://www.unaids.org/en/media/unaids/contentassets/dataimport/pub/basedocument/2010/20100524 ubw 200820 09 synthesisreport en.pdf
			24th Meeting of the UNAIDS Programme Coordinating Board
			UNAIDS Performance Monitoring Report for 2008
			http://www.unaids.org/en/media/unaids/contentassets/dataimport/pub/informationnote/2009/20090515_2008_performance_report_final_en.pdf
			Planning for Results
			UNAIDS Secretariat Workplanning, Monitoring and Reporting Guidelines
			Internal document
	(If criterion two is met) the most recent performance report sampled describes the extent of achievement to date of results identified in the DRF and MRF, along with an explanation of any variances.	NOT MET	Same as above
	(If all above criteria are met) all above criteria are met for all performance reports sampled.	NOT MET	Same as above
	There is an independent evaluation/review confirming the quality of organisation-wide reporting on results.	MET	25th Meeting of the UNAIDS Programme Coordinating Board UNAIDS Second Independent Evaluation 2002-2008 Final Report <a href="http://data.unaids.org/pub/basedocument/2009/20091002">http://data.unaids.org/pub/basedocument/2009/20091002</a> sie final report en.pdf
Overall Score MI 18	8.3	Adequate	

Micro-Indicator	Criteria	Status	Document consulted (Title and Hyperlink if available)
18.4 Reports against its Paris Declaration commitments using indicators and country targets	An annual, organisation-wide report on the MO's performance against Paris Declaration (PD) commitments exists (this may not be a separate report, but part of another report, such as the annual performance report).	NOT MET	Enhancing results by applying the Paris Declaration at sector level: Progress update and Lessons Learnt from Aid Effectiveness in AIDS Responses.  http://www.unaids.org/en/media/unaids/contentassets/dataimport/pub/report/2008/20081023 accraprogressupdate en.pdf  Joint Evaluation of the UNDG Contribution to the Paris Declaration on Aid Effectiveness  http://web.undp.org/execbrd/pdf/Joint%20report%20of%20the%20UNDG%20contribution%20to%20Paris%20Declaration.pdf  United Nations Results Report  2011 Survey on Monitoring the Paris Declaration  http://www.undg.org/docs/12215/UNDG%20PD%20Survey%20Report_DUP_11-30-2011_01-10-55-498_AM.pdf
	(If the first criterion is met) the most recent report describes the extent of overall achievement to date on PD commitments, using indicators.	NOT MET	
	(If the first two criteria are met) the most recent report shows country targets for PD commitments.	NOT MET	
	(If all above criteria are met) the most recent report shows the extent of achievement to date of PD commitments by country.	NOT MET	
	(If all above criteria are met) all above criteria are met for all reports sampled.	NOT MET	
Overall Score MI 1	8.4	very weak	

Micro-Indicator	Criteria	Status	Document consulted (Title and Hyperlink if available)
18.5 Reports on	The MO has a policy	MET	Planning for Results
adjustments made or	that defines how annual performance		UNAIDS Secretariat Workplanning, Monitoring and Reporting Guidelines
recommended to	reporting will be		Internal document
organisation-wide policies and	carried out.		Update on indicators, monitoring and evaluation of the 2012-2015 Unified Budget, Results and Accountability Framework
strategies are based on			http://www.unaids.org/en/media/unaids/contentassets/documents/pcb/2012/20120514 IndicatorsMEUpdates en.p df
performance information			2008-2009 Unified Budget and Workplan
Information			Performance Monitoring and Evaluation Framework
			http://www.unaids.org/en/media/unaids/contentassets/dataimport/pub/report/2007/20071112_item3_performance_monitoring_final_en.pdf
	The MO has a policy	MET	2008-2009 Unified Budget and Workplan Performance Monitoring and Evaluation Framework
	that defines how annual performance reporting will be systematically used.		http://www.unaids.org/en/media/unaids/contentassets/dataimport/pub/report/2007/20071112_item3_performance_monitoring_final_en.pdf
			24th Meeting of the UNAIDS Programme Coordinating Board
			2010-2011 Performance Monitoring Framework
			http://www.unaids.org/en/media/unaids/contentassets/documents/aboutunaids/programmecoordinatingboard/subcommittee/20090515_201011ubw_pmf_final_en.pdf
			UNAIDS 2012-2015 Unified Budget, Results and Accountability Framework Part I: Overview
			http://www.unaids.org/en/media/unaids/contentassets/documents/pcb/2011/20110526_UBRAF%20Part%201_final.pdf
			28th Meeting of the UNAIDS Programme Coordinating Board
			UNAIDS 2012-2015 Unified Budget, Results and Accountability Framework Part II: Results, accountability and budget matrix
			http://www.unaids.org/en/media/unaids/contentassets/documents/pcb/2011/20110511_UBRAF%20Part%202_final_en.pdf
	There is evidence that	MET	2008-2009 Unified Budget and Workplan Performance Monitoring and Evaluation Framework
	annual performance		http://www.unaids.org/en/media/unaids/contentassets/dataimport/pub/report/2007/20071112 item3 performance
	reviews (e.g. audits, evaluations) are		monitoring_final_en.pdf
	systematically used to		24th Meeting of the UNAIDS Programme Coordinating Board
	adjust		2010-2011 Performance Monitoring Framework
	strategies/policies.		http://www.unaids.org/en/media/unaids/contentassets/documents/aboutunaids/programmecoordinatingboard/subco

Micro-Indicator	Criteria	Status	Document consulted (Title and Hyperlink if available)
			mmittee/20090515 201011ubw pmf final en.pdf UNAIDS 2012-2015 Unified Budget, Results and Accountability Framework Part I: Overview http://www.unaids.org/en/media/unaids/contentassets/documents/pcb/2011/20110526 UBRAF%20Part%201 final.pdf 28th Meeting of the UNAIDS Programme Coordinating Board UNAIDS 2012-2015 Unified Budget, Results and Accountability Framework Part II: Results, accountability and budget matrix http://www.unaids.org/en/media/unaids/contentassets/documents/pcb/2011/20110511 UBRAF%20Part%202 finalen.pdf
	There is evidence that annual performance reviews (e.g. audits, evaluations) are systematically used to adjust budgets.	NOT MET	UNAIDS 2012-2015 Unified Budget, Results and Accountability Framework Part I: Overview  http://www.unaids.org/en/media/unaids/contentassets/documents/pcb/2011/20110526_UBRAF%20Part%201_final.pdf  28th Meeting of the UNAIDS Programme Coordinating Board  UNAIDS 2012-2015 Unified Budget, Results and Accountability Framework Part II: Results, accountability and budget matrix  http://www.unaids.org/en/media/unaids/contentassets/documents/pcb/2011/20110511_UBRAF%20Part%202_final_en.pdf
	The Board receives annual reports on strategy and/or budgetary changes that are based on performance information.	MET	UNAIDS 2012-2015 Unified Budget, Results and Accountability Framework Part I: Overview <a href="http://www.unaids.org/en/media/unaids/contentassets/documents/pcb/2011/20110526_UBRAF%20Part%201_final.pdf">http://www.unaids.org/en/media/unaids/contentassets/documents/pcb/2011/20110526_UBRAF%20Part%201_final.pdf</a> 28th Meeting of the UNAIDS Programme Coordinating Board  UNAIDS 2012-2015 Unified Budget, Results and Accountability Framework Part II: Results, accountability and budget matrix <a href="http://www.unaids.org/en/media/unaids/contentassets/documents/pcb/2011/20110511_UBRAF%20Part%202_final_en.pdf">http://www.unaids.org/en/media/unaids/contentassets/documents/pcb/2011/20110511_UBRAF%20Part%202_final_en.pdf</a>
Overall Score MI 18	8.5	Strong	

Micro-Indicator	Criteria	Status	Document consulted (Title and Hyperlink if available)
18.6 Reports on country (or other)	The MO has a policy that defines how	MET	UNAIDS 2012-2015 Unified Budget, Results and Accountability Framework Part I: Overview http://www.unaids.org/en/media/unaids/contentassets/documents/pcb/2011/20110526 UBRAF%20Part%201 final.
level programming	annual performance reporting will be		pdf
adjustments	carried out at the		28th Meeting of the UNAIDS Programme Coordinating Board
made or recommended	country level.		UNAIDS 2012-2015 Unified Budget, Results and Accountability Framework Part II: Results, accountability and budget matrix
based on performance			http://www.unaids.org/en/media/unaids/contentassets/documents/pcb/2011/20110511_UBRAF%20Part%202_final_en.pdf
nformation			2008-2009 Unified Budget and Workplan Performance Monitoring and Evaluation Framework
			http://www.unaids.org/en/media/unaids/contentassets/dataimport/pub/report/2007/20071112_item3_performance_monitoring_final_en.pdf
			24th Meeting of the UNAIDS Programme Coordinating Board
			2010-2011 Performance Monitoring Framework
			http://www.unaids.org/en/media/unaids/contentassets/documents/aboutunaids/programmecoordinatingboard/subcommittee/20090515_201011ubw_pmf_final_en.pdf#
			Planning for Results
			UNAIDS Secretariat Workplanning, Monitoring and Reporting Guidelines
			Internal document
			Update on indicators, monitoring and evaluation of the 2012-2015 Unified Budget, Results and Accountability Framework (UBRAF)
			http://www.unaids.org/en/media/unaids/contentassets/documents/pcb/2012/20120514 IndicatorsMEUpdates en.p df
	The MO has a policy	MET	Planning for Results
	that defines how annual performance		UNAIDS Secretariat Workplanning, Monitoring and Reporting Guidelines
	reporting will be		Internal document
	systematically used at		UNAIDS Secretariat Country Programme Assessments Guidelines
	the country level.		Internal document
	There is evidence that annual performance reviews (e.g. audits, evaluations) at the country level are	NOT MET	

Micro-Indicator	Criteria	Status	Document consulted (Title and Hyperlink if available)
	systematically used to adjust strategies/policies.		
	There is evidence that annual performance reviews (e.g. audits, evaluations) at the country level are systematically used to adjust budgets.	NOT MET	
	The Board receives annual reports on strategy and/or budgetary changes at the country level that are based on performance information.	NOT MET	
Overall Score MI 18.6		Adequate	

KPI 19. The MO encourages identification, documentation and dissemination of lessons learned and/or best practices

Micro-Indicator	Criteria	Status	Document consulted (Title and Hyperlink if available)
19.1 Reports on lessons learned based on performance information	There is evidence that the organisation is committed to the identification of lessons learned and/or best practices.	MET	24th Meeting of the UNAIDS Programme Coordinating Board 2010-2011 Performance Monitoring Framework  http://www.unaids.org/en/media/unaids/contentassets/documents/aboutunaids/programmecoordinatingboard/subco mmittee/20090515 201011ubw pmf final en.pdf#  28th Meeting of the UNAIDS Programme Coordinating Board  UNAIDS performance monitoring report 2010  http://www.unaids.org/en/media/unaids/contentassets/documents/pcb/2011/20110607 Performance%20Monitoring %20Report_final.pdf  UNAIDS 2012-2015 Unified Budget, Results and Accountability Framework Part I: Overview http://www.unaids.org/en/media/unaids/contentassets/documents/pcb/2011/20110526 UBRAF%20Part%201 final.

Micro-Indicator	Criteria	Status	Document consulted (Title and Hyperlink if available)
			pdf 28th Meeting of the UNAIDS Programme Coordinating Board UNAIDS 2012-2015 Unified Budget, Results and Accountability Framework Part II: Results, accountability and budget matrix  http://www.unaids.org/en/media/unaids/contentassets/documents/pcb/2011/20110511_UBRAF%20Part%202_final_en.pdf
	There is a unit/coordinating group responsible for documenting and disseminating lessons learned and/or best practices.	MET	Institutional Structure Internal document
	The MO has a system for collecting and disseminating internal lessons learned and/or best practices.	MET	24th Meeting of the UNAIDS Programme Coordinating Board 2010-2011 Performance Monitoring Framework <a href="http://www.unaids.org/en/media/unaids/contentassets/documents/aboutunaids/programmecoordinatingboard/subcommittee/20090515_201011ubw_pmf_final_en.pdf#">http://www.unaids.org/en/media/unaids/contentassets/documents/aboutunaids/programmecoordinatingboard/subcommittee/20090515_201011ubw_pmf_final_en.pdf#</a>
	(If third criterion is met) The MO has an easily accessible system that collects and disseminates both internal and external lessons learned and/or best practices.	MET	Same as above
	There is evidence that the MO uses lessons learned and/or best practices based on performance to change management and programming practices.	MET	UNAIDS 2012-2015 Unified Budget, Results and Accountability Framework Part I: Overview  http://www.unaids.org/en/media/unaids/contentassets/documents/pcb/2011/20110526 UBRAF%20Part%201 final. pdf  28th Meeting of the UNAIDS Programme Coordinating Board  UNAIDS 2012-2015 Unified Budget, Results and Accountability Framework Part II: Results, accountability and budget matrix  http://www.unaids.org/en/media/unaids/contentassets/documents/pcb/2011/20110511 UBRAF%20Part%202 final en.pdf
Overall Score MI 19.1		Strong	

## Appendix VII UNAIDS - HQ Interviewees (No CO Interviews Carried Out)

Jan Beagle Deputy Executive Director, Management and External Relations

Luiz Loures Director, Executive Office

Tim Martineau Chief of Staff

Dominique Mathiot Team Leader, Programme Effectiveness and Country Support Dpmt

Joel Rehnstrom Director, Financial Management and Accountability Dpmt

Jaleel Partow Team Leader, Global Staff Support, Human Resources Management

Jacek Tyszko Cosponsor Relations and Governance, Officer-in-Charge

Pradeep Kakkattil Chief, Programme Effectiveness and Country Support Dpmt / Aid

Effectiveness and Country Capacity Division

Bernhard

Schwartländer

Director, Programme, Evidence Strategy and Results Department

Martin Good Chief, Financial Management and Accountability Dpmt / Planning and

**Budget Division** 

Julian Fleet Director, Management and External Relations, Organisational

**Development Department** 

Hedia Belhadj Director, Liaison Coordination Office

Paul de Lay Deputy Executive Director, Programme

Michel Sidibé Executive Director